This is an electronic copy. Attachments may not appear. BEFORE THE PUBLIC UTILITY COMMISSION

OF OREGON

UM 1004	
In the Matter of Setting PORTLAND GENERAL) ELECTRIC COMPANY's Service Quality) Measure (SQM) Lines for 2002.)	ORDER
REQUIREMENT REDUCTION (PENA	LITY MEASURES GOAL AND REVENUE LTY) LINES SET
Electric Company (PGE) and Staff's joint recommendation Staff's recommendation report is attached as Appendix A	n to set goal lines and penalty lines for 2002.
ORDER	
IT IS ORDERED that the 2002 Service Q Portland General Electric Company are set, as described in	Quality Measures goal and penalty lines for n Appendix A.
Made, entered and effective	
В	Y THE COMMISSION:

A party may request rehearing or reconsideration of this order pursuant to ORS 756.561. A party may appeal this order to a court pursuant to ORS 756.580.

Becky L. BeierCommission Secretary

ITEM NO. 1

PUBLIC UTILITY COMMISSION OF OREGON STAFF REPORT

PUBLIC MEETING DATE: December 3, 2001

REGULAR X CONSENT EFFECTIVE DATE January 1, 2002

DATE: November 26, 2001

TO: Phil Nyegaard, through Jerry Murray, Vicki McLean, and Lee Sparling

FROM: Bob Sipler and Clark Jackson

SUBJECT: PORTLAND GENERAL ELECTRIC: (Docket No. UM 1004) Joint

recommendation for the Commission to set Portland General Electric's (PGE) Service Quality Measures (SQMs) performance lines for 2002, as required in UM 814 by

OPUC Order 97-196.

STAFF RECOMMENDATION:

Staff and PGE jointly recommend that the Commission set the Service Quality Measures performance levels for 2002 at the same levels that have been set since 1997 (see "discussion" for the phase-in of the R-3 Measure). Specific measures and the three levels recommended for each are:

- 1. For C-1: the goal is .07 at-fault/1000 the Penalty 1 line is .10 at-fault/1000 the Penalty 2 line is .13 at-fault/1000
- 2. For R-1: the goal is 1.33 hours the Penalty 1 line is 1.5 hours the Penalty 2 line is 1.7 hours
- 3. For R-2: the goal is 1.0 occurrences the Penalty 1 line is 1.2 occurrences the Penalty 2 line is 1.4 occurrences
- 4. For R-3: the goal is 3 momentaries the Penalty 1 line is 5 momentaries the Penalty 2 line is 7 momentaries

DISCUSSION:

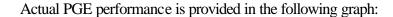
The SQMs had their origins as tools related to safety and reliability monitoring by Staff. These tools were then modified to include a way to evaluate the effects of PGE's decoupling program. Then, during the PGE/Enron merger (UM 814), another modification was developed "...to provide a mechanism to ensure service quality is maintained at current levels or improved subsequent..." to the merger approval. Safety and Reliability Staff believes that the SQMs have proven to be an excellent regulatory tool since their adoption in 1997.

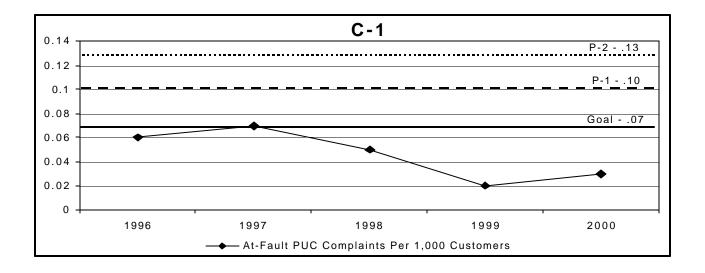
There are eight separate measures included in the SQMs. Of these, four measures (C-1, R-1, R-2, & R-3) have three performance lines each set by the Commission on an annual basis. In addition, a fifth measure (S-1) has pre-set performance penalties in any cases where the Commission declares that a "Major Safety Violation" has occurred. The remaining three measures, (X-1, X-2, and X-3) are program-monitoring tools for various maintenance programs performed by PGE on an ongoing basis. For these we monitor items such as annual accomplishments, budgets and expenditures, and staffing levels. Basic programs include vegetation management (tree trimming), line, substation, and marina inspection and repair programs, service reliability monitoring, and the metering program. The details of these requirements are found in Commission Staff's "Proposed Stipulations For Service Quality Measures", referred to in a stipulation adopted by the Commission in Docket UM 814 (see Appendix A of Order 97-196, page 3 of 17). The SQM stipulation, lists reporting requirements and a timeline which includes this submission to the Commission so a determination can be made for the performance levels for the coming year.

The Commission has a great deal of discretion as to how penalties will be paid should penalty lines be exceeded. The penalties would be revenue requirement reductions and could be returned to customers through rate reductions or other methods could be utilized. The Commission can also recognize circumstances beyond the company's control and cap or adjust the amount. An additional provision of the SQM stipulation allows refunds with interest when certain programs have not been funded at historical levels and associated performance has not met the lines set by the Commission. The concept here is that customers have paid for services that they have not received and therefore should be reimbursed.

The first measure for which the Commission needs to set performance lines is C-1, or consumer at-fault complaint frequency. This is expressed as the number of PUC customer complaints where PGE has been determined to be at-fault, having violated a tariff, rule or business practice standard, per 1000 customers, on an annual basis. For the sixth year, it is recommended that these lines be:

- Goal less than .07
- First penalty line (\$100,000) .10
- Second penalty line (\$1,000,000) .13

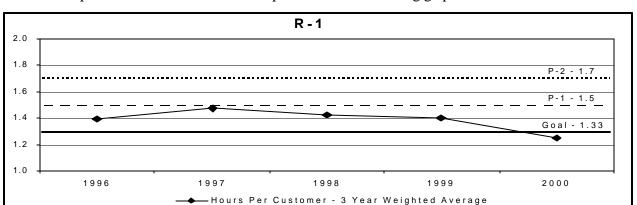




The next three measures relate to service reliability.

The R-1 measure is an averaged customer interruption duration (annual time without power) that utilizes a three-year weighted averaging formula. This is similar to System Average Interruption Duration Index (SAIDI), calculated with the target year weighted at 50%, the previous year weighted at 30%, and the next previous year weighted at 20%. Certain "major events" can be excluded from these statistics when specific requirements have been met. The performance lines recommended for Commission adoption for 2002 are:

- Goal 1.33 hours
- Penalty 1 line (\$100,000) 1.5 hours
- Penalty 2 line (\$1,000,000) 1.7 hours

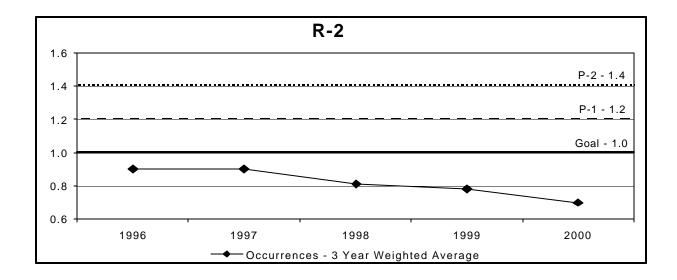


Actual PGE performance for this measure is provided in the following graph:

The R-2 measure is an averaged customer interruption frequency (annual number of times service is interrupted for five minutes or more) that, like R-1, utilizes a weighted three-year formula. This is a three year weighted System Average Interruption Frequency Index (SAIFI), in essence. The performance lines recommended for Commission adoption for R-2 for 2002 are:

- Goal 1.0 occurrences
- Penalty 1 line (\$100,000) 1.2 occurrences
- Penalty 2 line (\$1,000,000) 1.4 occurrences

Actual PGE performance for R-2 is provided in the following graph:

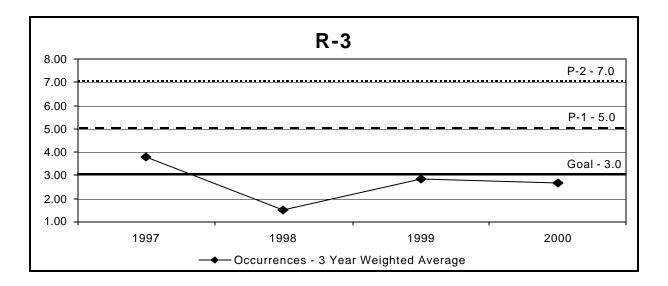


The R-3 (averaged customer momentary interruption event frequency) measure has been phased in over the last few years. A trial run was performed for 1999, and the measure's first fully implemented year was 2000. Momentary outages are primarily the quick blinks that occur on an electrical system when

automatic switches perform their protective function in response to a fault on the line. Consistent with the performance lines set for 2000 and 2001, staff and PGE recommend R-3 lines be set at:

- Goal 3
- Penalty 1 line (\$100,000) 5
- Penalty 2 line (\$1,000,000) 7

PGE historical performance for R-3 (some estimated and some actual) is reflected in the following graph:



- 1. For C-1: the goal is .07 at-fault/1000 the Penalty 1 line is .10 at-fault/1000 the Penalty 2 line is .13 at-fault/1000
- 2. For R-1: the goal is 1.33 hours the Penalty 1 line is 1.5 hours the Penalty 2 line is 1.7 hours
- 3. For R-2: the goal is 1.0 occurrences the Penalty 1 line is 1.2 occurrences the Penalty 2 line is 1.4 occurrences
- 4. For R-3: the goal is 3 momentaries the Penalty 1 line is 5 momentaries the Penalty 2 line is 7 momentaries