# PUBLIC UTILITY COMMISSION OF OREGON STAFF REPORT PUBLIC MEETING DATE: February 26, 2013

REGULAR CONSENT X EFFECTIVE DATE January 1, 2013

DATE:

February 12, 2013

TO:

**Public Utility Commission** 

FROM:

Paul Birkeland M

THROUGH: Jason Eisdorfer and Lori Koho

SUBJECT: PORTLAND GENERAL ELECTRIC: (Docket No. UM 1004) Joint recommendation for the Commission to set Portland General Electric's Service Quality Measures performance levels for 2012 and 2013, as

required in UM 814 by OPUC Order 97-196.

### STAFF RECOMMENDATION:

Staff and Portland General Electric (PGE) jointly recommend that the Commission set the Service Quality Measures (SQMs) performance levels for calendar years 2012 and 2013 at the same levels that were established in 2011.

#### DISCUSSION:

Overview: Service Quality Measures were adopted by the Commission in 1997 as measurement tools related to customer service, safety issues, and reliability monitoring activities. SQMs are intended ". . . to provide a mechanism to ensure service quality is maintained at current levels or improved . . . " (see UM 814 - PGE/Enron Merger, Order No. 97-196).

There are eight separate measures included in PGE's UM 814 SQMs:

- C1 At Fault Customer Complaints
- 2. R1 Average Interruption Duration
- 3. R2 Average Interruption Frequency
- 4. R3 Average Momentary Interruption Frequency
- 5. S1 Major Safety Violations
- 6. X1 Annual Review Vegetative Management
- 7. X2 Annual Review Basic Inspection and Maintenance Programs

Docket UM 1004 February 12, 2013 Page 2

# 8. X3 - Annual Review Special Programs

Four of the above measures (C1, R1, R2, and R3) have three performance levels each (*i.e.*, a goal and two penalty levels).<sup>1</sup> The performance levels are set by the Commission on an annual basis. The establishment of SQM performance levels for 2012 and 2013 is the subject of this memo. Staff and PGE agreed to thresholds for 2012, however, the 2012 thresholds were not brought before the Commission.

The remaining measures are S1, X1, X2, and X3.<sup>2</sup> S1 establishes performance penalties in any case where the Commission determines that a "Major Safety Violation" has occurred. The last three measures are program-monitoring tools for maintenance programs performed by PGE. For these measures, Safety, Reliability and Security Staff monitor items such as annual accomplishments, budgets and expenditures, and staffing levels. Basic programs include vegetation management, inspection and repair programs for overhead and underground lines, electric supply stations, marinas, major equipment maintenance, standards, and the metering program.

**SQM C1**: The first measure that the Commission needs to set performance levels for is C1, or customer at-fault complaint frequency. This is expressed as the number of PUC customer complaints where PGE has been determined to be at-fault, having violated a tariff, rule, or business practice standard. The C1 statistic is presented as the number of at-fault complaints per 1,000 customers.

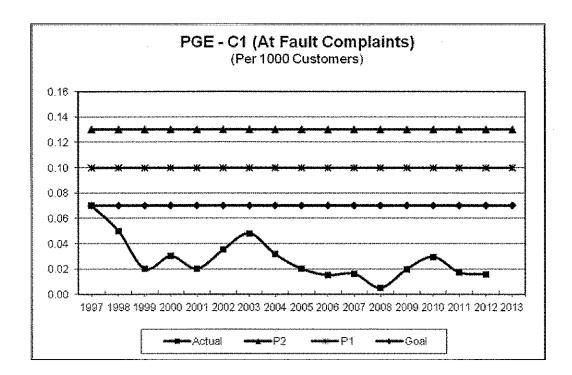
The C1 performance levels should be comparable among energy utilities in Oregon (*i.e., the same for Pacific Power and PGE*). For 2011, the performance levels recommended for Commission adoption are:

- Goal less than 0.07 at-fault complaints per 1,000 customers
- Penalty 1 level (\$100,000) 0.10 at-fault complaints per 1,000 customers
- Penalty 2 level (\$1,000,000) 0.13 at-fault complaints per 1,000 customers

Actual PGE performance is provided in the following graph:

Note that, if determined by the Commission to be appropriate, a penalty would be imposed as a revenue requirement reduction that would be returned to customers.

<sup>&</sup>lt;sup>2</sup> This discussion is for informational purposes only; no Commission action is required for these measures.

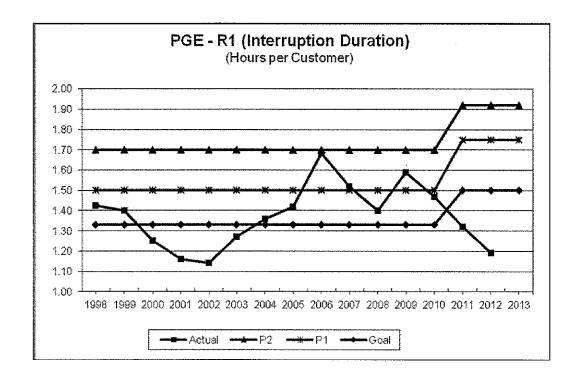


The next three measures relate to service reliability.

**SQM R1**: The R1 measure is a customer interruption duration (*i.e., annual time without power*) that utilizes a three-year weighted averaging formula. This is similar to the System Average Interruption Duration Index (SAIDI), calculated with the target year weighted at 50 percent, the previous year weighted at 30 percent, and the third year weighted at 20 percent. Certain "major events" can be excluded from these statistics when specific requirements have been met (*see OAR 860-023-0080 through 0161*). The performance levels recommended for Commission adoption for 2012 and 2013 are:

- Goal 1.50 hours
- Penalty 1 level (\$100,000) 1.75 hours
- Penalty 2 level (\$1,000,000) 1.92 hours

Actual PGE performance for this measure is provided in the following graph:



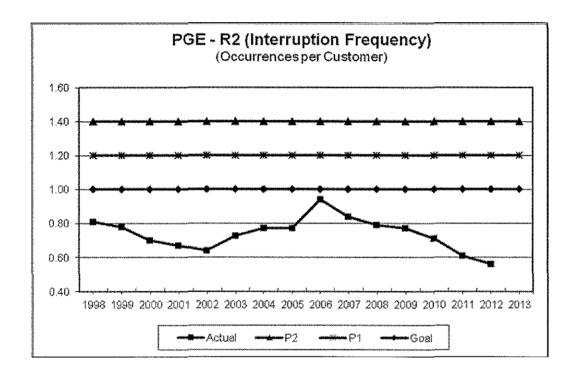
PGE's R1 thresholds were increased in 2011. Staff and the Company determined that these levels were set too low. Increased accuracy in outage reporting resulting from technological advancements, and adverse weather events caused PGE to exceed the thresholds multiple times. Establishment of the higher R1 thresholds has remedied this situation by setting a more reasonable standard.

ANSI/IEEE Standard 1366 was incorporated into the Oregon electric reliability rules (OAR 860-023-0080 to 860-023-0161) in 2011 and first reported on in 2012. Inclusion of this standard has resulted in better methodologies for assessing utility reliability performance and establishing appropriate SQM goals and penalty levels.

**SQM R2**: The R2 measure is an averaged customer interruption frequency (*i.e.*, annual number of times service is interrupted for five minutes or more) that, like R1, utilizes a weighted three-year formula. This is, in essence, a three-year weighted System Average Interruption Frequency Index (SAIFI). The 2012 and 2013 performance levels recommended for Commission adoption are:

- Goal 1.0 occurrences
- Penalty 1 level (\$100,000) 1.2 occurrences
- Penalty 2 level (\$1,000,000) 1.4 occurrences

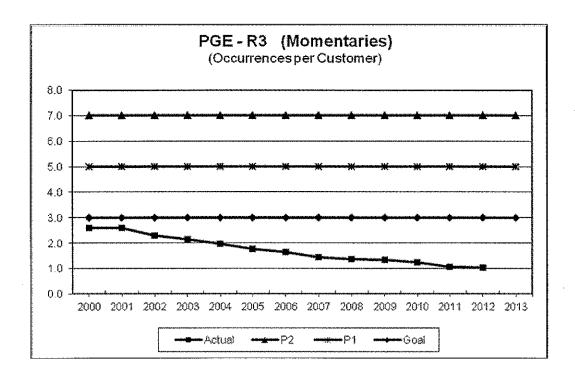
Actual PGE performance for R2 is provided in the following graph:



**SQM R3**: The R3 measure is a 3-year weighted average of a customer's momentary interruption event frequency (*i.e.*, *Momentary Average Interruption Event Frequency Index or MAIFI*) that has been phased in over the last few years. Momentary outages are primarily the quick blinks that occur on an electrical system when automatic switches perform their protective function in response to a fault on the line. Consistent with the performance levels set for 2000 through 2011, Staff and PGE recommend that 2012 and 2013 R3 levels be set at:

- Goal 3.0 occurrences
- Penalty 1 level (\$100,000) 5.0 occurrences
- Penalty 2 level (\$1,000,000) 7.0 occurrences

PGE's historical performance for R3 is reflected in the following graph:



In 2013, Staff and PGE will continue working together to reevaluate and establish appropriate SQM performance levels based upon the full implementation of Advanced Metering Infrastructure (AMI). One of the many benefits expected to come from AMI will be PGE's ability to determine the extent of outages more quickly and deploy restoration crews more accurately. This will be a great benefit to both the customers and the Company.

## PROPOSED COMMISSION MOTION:

The Service Quality Measure performance levels for Portland General Electric for the years 2012 and 2013 be set as follows:

- For C1: Goal 0.07 at-fault complaints per 1000 customers
   Penalty 1 0.10 at-fault complaints per 1000 customers
   Penalty 2 0.13 at-fault complaints per 1000 customers
- For R1: Goal 1.50 hours of service outage per customer Penalty 1 - 1.75 hours of service outage per customer Penalty 2 - 1.92 hours of service outage per customer

Docket UM 1004 February 12, 2013 Page 7

- 3. For R2: Goal 1.0 sustained outage occurrences per customer Penalty 1 1.2 sustained outage occurrences per customer Penalty 2 1.4 sustained outage occurrences per customer
- 4. For R3: Goal 3.0 momentary outages per customer Penalty 1 5.0 momentary outages per customer Penalty 2 7.0 momentary outages per customer

PGE UM 1004 - 2013 SQM Performance Levels