

e-FILING REPORT COVER SHEET

COMPANY NAME:

DOES REPORT CONTAIN CONFIDENTIAL INFORMATION? No Yes If yes, submit a redacted public version (or a cover letter) by email. Submit the confidential information as directed in OAR 860-001-0070 or the terms of an applicable protective order.
Select report type: RE (Electric) RG (Gas) RW (Water) RT (Telecommunications) RO (Other, for example, industry safety information)
Did you previously file a similar report? No Yes, report docket number:
Report is required by: Statute Order Note: A one-time submission required by an order is a compliance filing and not a report (file compliance in the applicable docket) Other (For example, federal regulations, or requested by Staff)
Is this report associated with a specific docket/case? No Yes, docket number:
List Key Words for this report. We use these to improve search results.
Send the completed Cover Sheet and the Report in an email addressed to PUC.FilingCenter@state.or.us
Send confidential information, voluminous reports, or energy utility Results of Operations Reports to PUC Filing Center, PO Box 1088, Salem, OR 97308-1088 or by delivery service to 201 High Street SE Suite 100, Salem, OR 97301



March 21, 2022

VIA ELECTRONIC FILING

Public Utility Commission of Oregon Attn: Filing Center 201 High Street SE, Suite 100 Salem, OR 97301-3398

RE: RE 50—PacifiCorp's Metering Assets and Technology Annual Report for 2021

PacifiCorp d/b/a Pacific Power submits for filing its Metering Assets and Technology Annual Report for 2021 in compliance with OAR 860-023-0015.

The company respectfully requests that information requests regarding this matter be addressed to:

By email (preferred): <u>datarequest@pacificorp.com</u>

By regular mail: Data Request Response Center

PacifiCorp

825 NE Multnomah St., Suite 2000

Portland, OR 97232

Please direct any informal questions to Jennifer Angell, Regulatory Project Manager, at (503) 331-4414.

Sincerely,

Shelley McCoy

Director, Regulation

Shilling McCory

Enclosure



PACIFIC POWER 2021 ASSET MANAGEMENT ANNUAL METERING REPORT

For the period January 1 – December 31, 2021

Pacific Power
Serving areas of

California, Oregon, Washington

March 2022

Submitted by:

Amy McCluskey, Mng Dir, Wildfire Safety & Asset Management

Prepared by:

Brian Pagel, Senior Business Specialist, Asset Management

PacifiCorp 2021

ASSET MANAGEMENT ANNUAL METERING REPORT

Contents

Report on PacifiCorp Metering for the period January 1, 2021 – December 31, 2021

Sections

- 1. SCOPE
- 2. GENERAL
- 3. DEFINITIONS
- 4. NEW METER QUALITY ASSURANCE
- 5. IN-SERVICE METER TESTING PROGRAMS SAMPLE and PERIODIC
- 6. UNIQUELY DEFECTIVE METER ANALYSIS
- 7. METER RETIREMENT PROGRAMS
- 8. WATT-HOUR STANDARDS
- 9. ENERGY THEFT and REVENUE PROTECTION
- 10. 2021 METERING (January 1, 2021 to December 31, 2021)

Appendixes

- □ Appendix A₁ Sample Meter Test Analysis by Variables ANSI Z1.9
- □ Appendix A₂ Sample Meter Failed Model Summary
- □ Appendix B Sample Meter Populations
- □ Appendix C Sample Meter Test Histogram Graphs
- □ Appendix D₁ Uniquely Defective/As-found Condition Codes Sample Meter Tests
- □ Appendix D₂ Uniquely Defective/As-found Condition Codes Periodic Meter Tests
- □ Appendix E Scheduled Meter Test Counts
- □ Appendix F Meter Retirement Report
- □ Appendix G PacifiCorp Engineering Handbook and Metering Operations Practices and Procedures

2021 Report on PacifiCorp Metering

Programs and Procedures to Maintain the Accuracy of Metering

1. SCOPE

1.1. This document contains information describing the programs and procedures that PacifiCorp performs to maintain the accuracy and reliability of its electrical metering system. The appendixes of this report contain the data that has been collected, sorted and analyzed specifically to determine the condition, accuracy and reliability of the company's billing metering population. Providing confidence in the metering system is important to the company, to the various state commissions and agencies responsible for reviewing utility operations, and of course, to every customer of PacifiCorp.

This document describes the procedures for ensuring the accuracy and reliability of newly purchased meters before they are placed in service and incorporates changes per the deployment of Advanced Metering Infrastructure (AMI) in Oregon and California.

The AMI project in Oregon was approved by the Public Utility Commission of Oregon (OPUC). It provides the installation of new solid-state electronic meters and a fixed two-way communication system that allows the automated collection of metering data and for sending signals to the meter. All AMI meters are tested by the manufacturer, with deployment and installation of the AMI meters to take place from 2016 to 2021. Meter qualification and sample testing will be performed upon installation during the AMI deployment to ensure accuracy, reliability, and safety of the new AMI meters.

Any meters planned for replacement as part of the AMI deployment were excluded from the meter testing program, including Oregon and California. As the new AMI meters will all be tested by both the manufacturer prior to installation and by a qualified meterman upon installation, PacifiCorp did not view additional testing of obsolete meters as prudent.

- 1.2. Descriptions of the designs of the two in-service scheduled meter-testing programs: sample and periodic, are contained in this report. The appendixes of this document contain the results of these two annual in-service scheduled meter-testing and inspection programs. These programs are:
 - Sample testing and evaluation of randomly selected meters and associated metering installations. This program generally applies to residential and small commercial customers.
 - Periodic testing, inspection and verification of customer metering installations on a set-time interval. This program generally applies to larger commercial, industrial, and agricultural customers.
- 1.3. This report describes and relies upon nationally recognized publications for the initial valid test-program design. Application of the standards from these publications to the meter testing program results determines whether a meter model or group passes or fails.
- 1.4. This document contains descriptions of company policies and procedures that apply to meters that no longer meet accuracy and reliability standards.
- 1.5. This document contains the procedural requirements for the testing and maintenance of the company's hierarchy of standardizing equipment utilized to verify the accuracy of the field test equipment that is ultimately responsible for ensuring the accuracy of the company's customer metering population.
- 1.6. Other company programs that relate to metering are also described. These programs may relate to energy theft programs or to new technologies designed to bring efficiency to the reading of meters. New types of test equipment and changes in testing programs are also described.
- 1.7. In summary, this document contains status reports regarding:
 - in-service testing, inspections and verifications
 - defective meter analysis
 - meter retirement programs
 - watt-hour standards maintenance

2. GENERAL

- 2.1. This document references the following company internal work practices from *Metering Handbook* and *Metering Operations Practices and Procedures* (MOPP); see Appendix G for selections.
 - *MOPP Chapter 3 Reference Standards*
 - *MOPP Chapter 3 Section 1.4 Corporate Watt-hour Standard Procedure*
 - *MOPP Chapter 7 Section 3 Meter Testing*
 - MOPP Chapter 7 Section 4 In-Service Meter Test Program
 - *MOPP Chapter 9 Section 3 Metering Equipment Retirement*
- 2.2. This document references the following nationally recognized metering standards:
 - Edison Electric Institute *Handbook for Electricity Metering, 10th Edition* a guide for terminology and for determining homogeneous meter groupings.
 - ANSI C12.1 2008 Code for Electricity Metering a guide for the testing program design, average registration calculations, and for the testing of standardizing equipment.
 - ANSI/ASQC Z1.9 2008 Sampling Procedures and Tables for Inspection by Variables for Percent Nonconforming to determine lot sizes and acceptability criteria for the in-service meter sample-testing program.

3. **DEFINITIONS**

Acceptability criteria: Accuracy performance characteristics of a homogeneous meter group population. The acceptability criteria are specified by ANSI/ASQC Z1.9, *Part II*, *Double Specification Limit, Paragraph B 12.1.1*; Acceptable Criterion; Table B-3 Acceptable Quality Level of 2.50%; Table A-2 Inspection Level of G II. See Appendix A – *Sample Meter Test Analysis by Variables – ANSI Z1.9*, for each selected meter group's performance.

As-found condition code: This two-letter code describes the condition of the meter installation as initially found by the meterman. The Customer Service System has a field to enter this code for each meter tested. See Appendix D sections 1 and 2 – *Uniquely Defective/As-found Condition Codes*.

Average percentage registration: Per ANSI C12.1–2008; 5.1.5.1 Method 1; FL=full load, LL=light load; weighted percentage registration = (4FL+LL)/5.

Billing multiplier: A multiplier applied to the meter's displayed energy and demand reads. For most meters, residential and small commercial, the billing multiplier is one. Larger installations have an instrument transformer ratio boosting the multiplier, see Instrument Transformers.

Customer Service System (CSS): The company mainframe system designed to manage metering, billing and other data.

Company: PacifiCorp, which is composed of Pacific and Rocky Mountain Power divisions. Pacific Power serves within the states of California, Oregon and Washington. Rocky Mountain Power serves within the states of Utah, Idaho and Wyoming.

Energy theft: Unauthorized manipulation of a metering service designed to alter consumption data; illegal consumption of electrical energy. Tampering with meter adjustments to cause the meter to not fully register consumption or altering the meter wiring to by-pass registration of the meter are two methods of energy theft.

Failed meter group: A meter group, meter model or serial number range of a meter model that has failed the sample testing criteria for two consecutive years per *MOPP Chapter 9 Section 3.3 – Retirement Policy: Failed Statistical Sampling Test Program Meters.* Failure is defined under ANSI/ASQC Z1.9-2008 Sampling Procedures and Tables for Inspection by Variables. Any failed meter groups are presented in Appendix A – Sample Meter Test Analysis by Variables – ANSI Z1.9. A meter group or model that passes in subsequent years will remain a failed sample.

High maintenance meter group: A meter group that is failing at an unacceptable rate or is excessively difficult to maintain, per *MOPP Chapter 9 Section 3.4 – Retirement Policy: High Maintenance Meters*.

Homogeneous meter group: A group, model or serial number range of meters produced by a manufacturer with the same model designation of the same design or with the same manufacturing process continuity.

Instrument transformer: Includes current and voltage transformers utilized to meter high currents of 200 amperes + and voltages of 600 volts +. For example, to meter a customer requiring 400 amperes at 12,000 volts requires transforming the 400 amperes to 5 and 12,000 volts to 120. An instrument-rated type meter installed in conjunction with the instrument transformers can then accurately meter the consumption. This customer would have a billing multiplier applied to his meter readings of $400/5 \times 12,000/120 = 8,000$.

Meterman: PacifiCorp craft designation for personnel trained to inspect, wire and test meters and associated metering equipment.

Obsolete meter group: Meter group found to be defective mechanically or electrically and failing at a determined higher than normal rate. Age (wear) or outdated design and materials may cause failure rate.

Periodic Test Program: Meters selected for testing and site verification on a time interval. The time interval may be determined by load, energy consumption, billing multiplier, or some combination of these quantities.

Sample Test Program: Meter samples randomly selected for testing within each homogeneous group. Meters included in the Periodic Test Program are precluded from selection in the Sample Test Program. Test results are analyzed according to ANSI Z1.9.

Site verification: Verifying wiring, instrument transformer ratio, and taking phase angle measurements at the customer-metering site.

Special problem meter group: A group that suffers failure due to manufacturer defects per *MOPP Chapter 9 Section 3.5 – Retirement Policy: Special Problem Meters*

Uniquely defective meter: A meter with unusable test results, including meters with broken covers, missing test data, test results outside of 10%, and meters that are inaccessible for testing. See definition for as-found condition code.

AMI Meter: a solid-state electronic meter which provides for two-way communications to allow the automated collection of metering data and for sending signals to the meter.

4. NEW METER QUALITY ASSURANCE

- 4.1. The company requires the meter manufacturers to provide test data for all new meters purchased, MOPP Chapter 7 Section 3 Meter Testing. The meter manufacturers test all new single and polyphase meters before being shipped to the company and provide certified test data for these meters. The company analyzes the new meter certified test data to ensure that accuracy specifications are met.
- 4.2. For all new instrument-rated meters, the company has a quality assurance evaluation and testing program to verify accuracy. All new single-phase and polyphase instrument-rated meters are tested either before or within 90 days of installation.

5. IN-SERVICE METER TESTING PROGRAMS – SAMPLE and PERIODIC

5.1. SELECTION CRITERIA CHANGES

• The company continues to have two in-service meter testing programs: the Sample Meter Test Program and the Periodic Meter Test Program. The program selection is based on the billing multiplier divisions. The two meter programs with billing multiplier divisions and quantities are:

Test Program	Multiplier Division	Quantity Selected
Sample	less than 40	999 meters
Periodic	equal to or greater than 40	1,155 meters

• All meters selected for testing are posted in CSS as in the past. For better balance and planning of daily work, scheduled meter tests are distributed to the metermen via the company's Mobile Workforce Management (MWM) system. The MWM system can efficiently allocate quantities of meters on a daily basis within each meterman's designated work area.

5.2. SAMPLE METER TEST PROGRAM

- Oregon AMI Deployment Project For the years 2016 through 2021, inservice random sample meter testing will not be performed for Pacific Power meters in Oregon being replaced under the OPUC-approved AMI meter deployment program. The Oregon AMI changeover project continued throughout 2021 and, as such, were not included in the 2021 meter test program. These meters will be included in the 2021 test program.
- The California AMI changeover finished in early 2021. For 2021, meters being replaced in California under the AMI project were not included in the 2021 in-service meter test program due to AMI rollout and meter replacement program. However, these meters will be included in the 2021 test program.
- Instead of excluding various meters groups as the sample size available was not substantial enough to perform any statistical analysis per industry best practices and standards, PacifiCorp chose to combine all meter groups with a count under 100 into a new test group. Using this approach, random selection techniques can be performed exactly like other test groups with more meters.
- PacifiCorp will continue its sample testing program for all jurisdictions, except Oregon and California as stated above, which will continue to follow the statistical sampling and analysis techniques described in the American National Standard, ANSI/ASQC Z1.9, which selects the number of meters to be tested in homogeneous groups and describes the steps for analysis.
- Random samples of in-service electric meters with billing multipliers less than
 40 are selected. The meters are divided into homogeneous meter groups.
 Manufacturer, model, and manufacturer's serial number are utilized to group
 the meter populations selected for sample testing and subsequent analysis. The
 test results are analyzed as outlined by:
 - ANSI C12.1 2008 Code for Electricity Metering which provides the requirements for the sample testing program and average percentage registration definition as described in Method 1 weighted-average values.
 - o ANSI/ASQC Z1.9 2008 Sampling Procedures and Tables for Inspection by Variables for Percent Nonconforming, which provides

sampling quantities and acceptability criteria for the various meter groupings.

- As in prior years, the sample meter groups tend to be self-contained with most having billing multipliers of one and set on either residential or small commercial customers. Meters with a billing multiplier of 40 or greater are included in the Periodic Meter Test Program.
- The quantities of sample meters for the total company and for each state are shown in Appendix B – Sample Meter Populations. The percentage of total meter populations is also provided.
- Meter accuracy evaluation results are included in Appendix A Sample Meter
 Test Analysis by Variables ANSI Z1.9. A graphical representation of the
 results is included in Appendix C Sample Meter Test Histogram Graphs.
- The number of sample meter tests scheduled and completed is shown in Appendix E *Scheduled Meter Test Counts*.
- Examples of evaluation results for past years:
 - o For more than two consecutive years General Electric (GE) models I-14, I-16 and I-20 did not meet ANSI Z1.9 criteria and failed the Sample Meter Test Program. All GE models I-14, I-16 and I-20 have now been removed from service.
 - o For two consecutive years, 2010 and 2011, the Westinghouse model D5S meters did not meet ANSI Z1.9 criteria and failed the Sample Meter Test Program. This meter model is listed with instructions to "retire the meter whenever a site is visited and to retire any in stock". PacifiCorp's retirement program helps ensure removal of these meters from service on a timely basis.
 - o For two consecutive years, 2011 and 2012, the GE model EV meters did not meet ANSI Z1.9 criteria and failed the Sample Meter Test Program. This meter model is listed with instructions to "retire the meter whenever a site is visited and to retire any in stock". PacifiCorp's retirement program helps ensure removal of these meters

from service on a timely basis.

5.3. PERIODIC METER TEST PROGRAM

• The periodic testing and site verification program is divided into 2-, 8- and 16-year test intervals based on billing multiplier. This program is designed to ensure proper and accurate metering equipment operation for customers with larger billing multipliers. Meters with billing multipliers less than 40 are included in the Sample Meter Test Program.

<u>Test Interval</u>	Multiplier Division
2-Year	greater than or equal to 600
8-Year	greater than or equal to 80 and less than 600
16-Year	greater than or equal to 40 and less than 80

- At each meter site, the company meterman conducts an inspection, looking for any evidence of deterioration, wiring problem, tampering, theft or unsafe conditions. Site verification tests are performed to verify wiring, instrument transformer ratios and burden performance, current to voltage phase relationships or power factor, and meter accuracy. The CSS is also reviewed to verify correct tariff, metering multiplier and other information that ensures accurate billing.
- For the number of periodic meter tests scheduled and completed see Appendix E *Scheduled Meter Test Counts*.

6. UNIQUELY DEFECTIVE METER ANALYSIS

- 6.1. When visiting the sample and periodic test meter sites, the meterman assigns "asfound condition codes" based on what is determined to be the initial condition of the metering installation.
- 6.2. These two-letter as-found condition codes are analyzed and evaluated for trends as part of a Uniquely Defective Meter Analysis Program; see Appendix D sections 1 and 2 *Uniquely Defective/As-found Condition Codes*. The company's Asset Management group evaluates the Uniquely Defective/As-found Condition meter lists developed from the sample and periodic testing programs.

- 6.3. The evaluation process is intended to identify meter groups with design or manufacturing problems as well as those developing a history of poor performance. The evaluation includes the analysis of design or manufacturing deficiencies that could eventually lead to accuracy or meter failure problems. Meter groups with problems are identified and, if appropriate, incorporated into a retirement program.
- 6.4. The analysis includes examination of any logical sub-groups within homogeneous groups, geographic areas, serial number ranges, meter age and consultations with the meter manufacturers.

7. METER RETIREMENT PROGRAMS

- 7.1. The company's Asset Management group evaluates the Sample Test Program, Appendix A, as well as the Uniquely Defective/As-found Condition Codes for both the Sample and Periodic Test Programs, Appendix D sections 1 and 2, to determine if a retirement program should be established for any identifiable meter groups, models or subgroups.
- 7.2. Some meter models and groups are given a meter retirement code in which a meter, within the model or group definition, is to be removed from service whenever the meter site is visited by a journeyman meterman or single phase specialist and to retire any of these meters that remain in stock. Meters with this retirement code are Appendix G, MOPP Chapter 9 Section 3.

8. WATT-HOUR STANDARDS

- 8.1. The company's Asset Management department maintains a certification program for watt-hour standards as specified in ANSI C12.1 2008 Section 3 and the PacifiCorp MOPP Chapter 3 Section 1.
- 8.2. The company maintains a basic watt-hour reference standard, the RD-22 Reference Standard, that is certified annually with an approved testing laboratory traceable to the National Institute of Standards and Technology. The RD-22 Reference Standard is kept at the Portland Meter Engineering Shop and is maintained and operated by the local meterman.

8.3. The company certifies portable reference standards to the company's transfer standard every three months, as specified in the PacifiCorp *MOPP Chapter 3 Section 1.4 - PacifiCorp Watt-hour Standard Procedure*. These portable standards have an accuracy rating of 0.025% and are carried by the Asset Management department's metering administrators to recertify each meterman's test board standard annually to an accuracy rating of 0.05%.

9. ENERGY THEFT and REVENUE PROTECTION

- 9.1. The Metermen submit a report on metering problems that may have resulted in a billing error. The type of meter problem, calculated dollar losses, and the resolution on collection of the losses are documented.
- 9.2. Each meterman has access to an instrument, which can be used to detect illegal taps in underground services. The instrument is plugged into the customer's meter socket and readings are taken and interpreted.

10. 2021 METERING (January 1, 2021 to December 31, 2021)

10.1. Oregon AMI Deployment Project - As a part of the OPUC-approved AMI meter deployment program beginning 2016 and continuing through 2021, Pacific Power will require that all (100%) new AMI meters be tested by the manufacturer prior to deliver to the Company to ensure that the meters meet or exceed the manufacturer's specifications.

Prior to acceptance of the manufacturer's meters, Pacific Power will perform First Article Testing on sample AMI meters to qualify the meters for reliability, accuracy, and ensure they meet operational requirements.

Pacific Power will sample test AMI meters during deployment using ANSI Z1.9 inspection level criteria, which will result in approximately 5% of the total meters being tested by Pacific Power Journeyman Metermen. Any inspection lot found to be outside acceptable accuracy limits will be held until repaired or recalibrated.

Pacific Power Journeymen Meterman will test all Three-Phase Instrument rated AMI meters prior to installation.

APPENDIX A

SAMPLE METER TEST ANALYSIS BY VARIABLES - ANSI Z1.9

PACIFICORP

CALENDAR YEAR 2021

Appendix A1 Sample Test Analysis by Variables - ANSI Z1.9 Calendar Year 2021

Manufacturer	Group	Lot Size ²	Sample Size ⁴	Meter Tests	Outside 10% ¹¹	Mean Bar X ⁵	Std Dev Sigma	Qu ⁶	Q _L ⁶	% P _u ⁷	% P _L ⁷	% P ⁸	% M ⁹	M-P	Pass / Fail ¹⁰	Failed Model List ¹¹
L&G	MS	771	35	40	0	99.988	0.2230	9.0192	8.9152	0.0000	0.0000	0.00	5.58	5.58	Pass	
SCHL	J4S	685	35	38	0	99.810	0.6439	3.4021	2.8104	0.0090	0.1440	0.15	5.58	5.43	Pass	
GE	I-210+C	621,175	200	210	0	100.066	0.0944	20.4763	21.8768	0.0040	0.0040	0.01	4.39	4.38	Pass	
GE	I-70	2,071	50	52	0	99.905	0.3726	5.6230	5.1126	0.0010	0.0010	0.00	5.21	5.21	Pass	
GE	KV2C	7,448	75	70	0	99.950	0.0828	24.7509	23.5510	0.0020	0.0020	0.00	4.83	4.83	Pass	
GE	KV2CP	39,010	150	161	0	100.003	0.0597	33.4161	33.5309	0.0030	0.0030	0.01	4.42	4.41	Pass	
L&G	MX	765	35	41	0	99.874	0.3363	6.3212	5.5717	0.0000	0.0000	0.00	5.58	5.58	Pass	
SCHL	CENTRON	140,522	150	199	0	99.982	0.1052	19.1736	18.8376	0.0030	0.0030	0.01	4.42	4.41	Pass	

Appendix A Sample Test Analysis by Variables - ANSI Z1.9 Calendar Year 2021

Notes:

For Notes 2-10 refer to ANSI/ASQ Z1.9-2008:

- Lot size is the number of in-service sample meters for a particular meter model or group in all PacifiCorp areas at the beginning of the test year. If lot size is less than 100 no sample is taken. These, generally older meters with small lots, are targeted for removal.
- 3 Table A-2 for 'Code Letter' under 'General II' column as determined by 'Lot Size' (not displayed).
- Table B-2 for 'Sample Size' as determined by 'Sample Size Code Letter'.

 Each letter code is increased of 5% to account for incomplete tests, unable to test, and for tests outside +/-10%.
- Mean or Bar X is calculated using the weighted average formula; % Registration = (4xFull Load + Light Load)/5.
- 6 QU and QL are the calculated upper and lower quality indicies; Qu = (102% Bar X) / Sigma; QL = (Bar X 98%) / Sigma
- 7 Table B-5; for PU and PL, 'Estimate of Percent Non-Conforming'.
- **8** Total of the Estimate for Percent Non-Conforming; P = PU + PL.
- **9** Table B-3; for %M, 'Max allowable percent non-conforming' at 'Acceptable Quality Levels (normal inspections)' of '2.50'.
- **10** If QU or QL<0;
- 'Failed' means that the meter model has failed the Sample Test Program for 2-consecutive years, see Appendix A2. 'OR' means that the meter model shall be retired in Oregon service areas.

Appendix A Sample Test Analysis by Variables - ANSI Z1.9 Calendar Year 2021

Meter Models that Failed Sample Test Program

Manufacturer	Model	Serial # Range	2000 - 2009	2010	2011	2012	2013	2014	2015	2016	2017	2018	2019	2020	2021
GE	EV	all	none		yes	yes					yes	not tested	not tested	not tested	not tested
GE	KV	all	none				yes							not tested	not tested
Sangamo	J3	all	none						yes			not tested	not tested	not tested	not tested
Westinghouse	D4	all	none							yes		not tested	not tested	not tested	not tested
Westinghouse	D5	all	none	yes		not tested	not tested	not tested	not tested						

Notes:

- 1. ANSI Z1.4 criteria determined failure for the years 1997 and 1998
- 2. ANSI Z1.9 criteria determined failure for the years 1999 and later
- 3. 'Consecutive Failure' have failed the Sample Test Program, per ANSI Z1.9, for two consecutive years
- 4. "Not Tested" in 2018 signifies those meters which wil be soon changed out in the AMI project

APPENDIX B

SAMPLE METER POPULATIONS

Pacificorp
Calendar Year 2021

Appendix B PacifiCorp 2021

Sample Meter Populations as of December 31, 2021

TOTAL PACIFIC POWER

MANUFACTURER	MODEL	TOTAL COMPANY COUNT
ABB	SMALL_COUNTS	439
GE	I-210+C	621,175
GE	I-70	2,071
GE	KV2C	7,448
GE	KV2CP	39,010
GE	SMALL_COUNTS	1,421
L&G	MS	771
L&G	MX	765
L&G	SMALL_COUNTS	1
SCHL	CENTRON	140,522
SCHL	J4S	685
SCHL	SMALL_COUNTS	393
	TOTAL	814,701

Appendix B PacifiCorp 2021

Sample Meter Populations as of December 31, 2021

CALIFORNIA

MANUFACTURER	MODEL	COMPANY COUNT	STATE COUNT	% OF STATE TOTAL	% OF COMPANY POPULATION
ABB	SMALL_COUNTS	439	71	0.15%	16.17%
GE	I-210+C	621,175	40,994	87.09%	6.60%
GE	I-70	2,071	455	0.97%	21.97%
GE	KV2C	7,448	46	0.10%	0.62%
GE	KV2CP	39,010	4,086	8.68%	10.47%
GE	SMALL_COUNTS	1,421	13	0.03%	0.91%
L&G	MS	771	207	0.44%	26.85%
L&G	MX	765	227	0.48%	29.67%
L&G	SMALL_COUNTS	1	0	0.00%	0.00%
SCHL	CENTRON	140,522	838	1.78%	0.60%
SCHL	J4S	685	91	0.19%	13.28%
SCHL	SMALL_COUNTS	393	43	0.09%	10.94%
	TOTAL	814,701	47,071		

Appendix B PacifiCorp 2021 Sample Meter Populations as of December 31, 2021

OREGON

MANUFACTURER	MODEL	COMPANY COUNT	STATE COUNT	% OF STATE TOTAL	% OF COMPANY POPULATION
ABB	SMALL_COUNTS	439	322	0.05%	73.35%
GE	I-210+C	621,175	580,180	92.30%	93.40%
GE	I-70	2,071	1,612	0.26%	77.84%
GE	KV2C	7,448	5,009	0.80%	67.25%
GE	KV2CP	39,010	34,924	5.56%	89.53%
GE	SMALL_COUNTS	1,421	623	0.10%	43.84%
L&G	MS	771	562	0.09%	72.89%
L&G	MX	765	538	0.09%	70.33%
L&G	SMALL_COUNTS	1	1	0.00%	100.00%
SCHL	CENTRON	140,522	4,019	0.64%	2.86%
SCHL	J4S	685	594	0.09%	86.72%
SCHL	SMALL_COUNTS	393	207	0.03%	52.67%
	TOTAL	814,701	628,591		

Appendix B PacifiCorp 2021 Sample Meter Populations as of December 31, 2021

WASHINGTON

MANUFACTURER	MODEL	COMPANY COUNT	STATE COUNT	% OF STATE TOTAL	% OF COMPANY POPULATION
ABB	SMALL_COUNTS	439	46	0.03%	10.48%
GE	I-210+C	621,175	1	0.00%	0.00%
		•	1		
GE	I-70	2,071	4	0.00%	0.19%
GE	KV2C	7,448	2,393	1.72%	32.13%
GE	KV2CP	39,010	0	0.00%	0.00%
GE	SMALL_COUNTS	1,421	785	0.56%	55.24%
L&G	MS	771	2	0.00%	0.26%
L&G	MX	765	0	0.00%	0.00%
L&G	SMALL_COUNTS	1	0	0.00%	0.00%
SCHL	CENTRON	140,522	135,665	97.57%	96.54%
SCHL	J4S	685	0	0.00%	0.00%
SCHL	SMALL_COUNTS	393	143	0.10%	36.39%
	TOTAL	814,701	139,039		

APPENDIX C

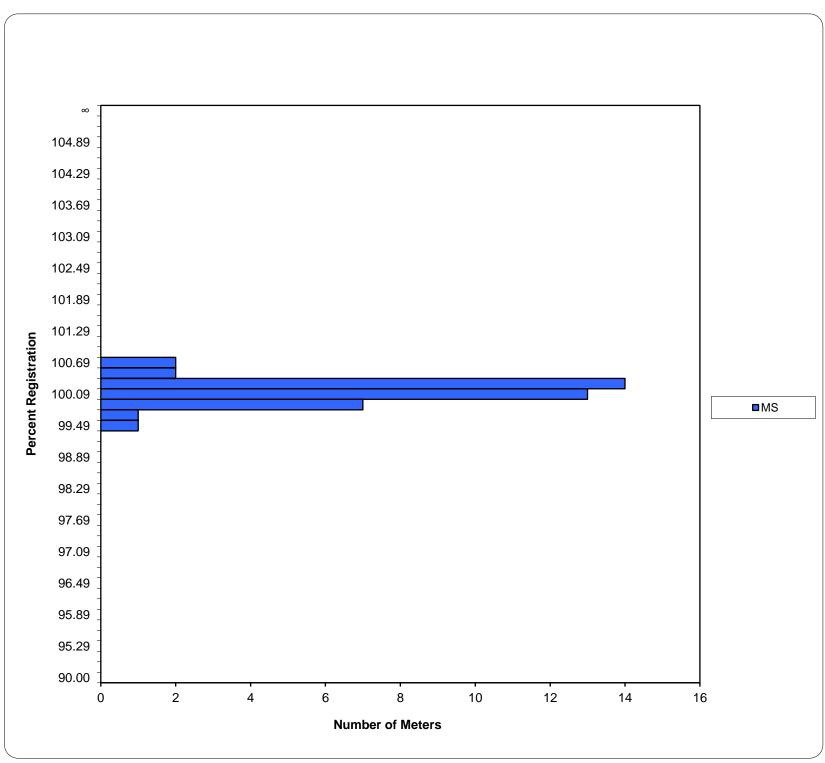
SAMPLE METER TEST HISTOGRAM GRAPHS

PACIFICORP

CALENDAR YEAR 2021

Appendix C Sample Meter Test Histogram Graphs Calendar Year 2021 L&G MS Meter Model Group

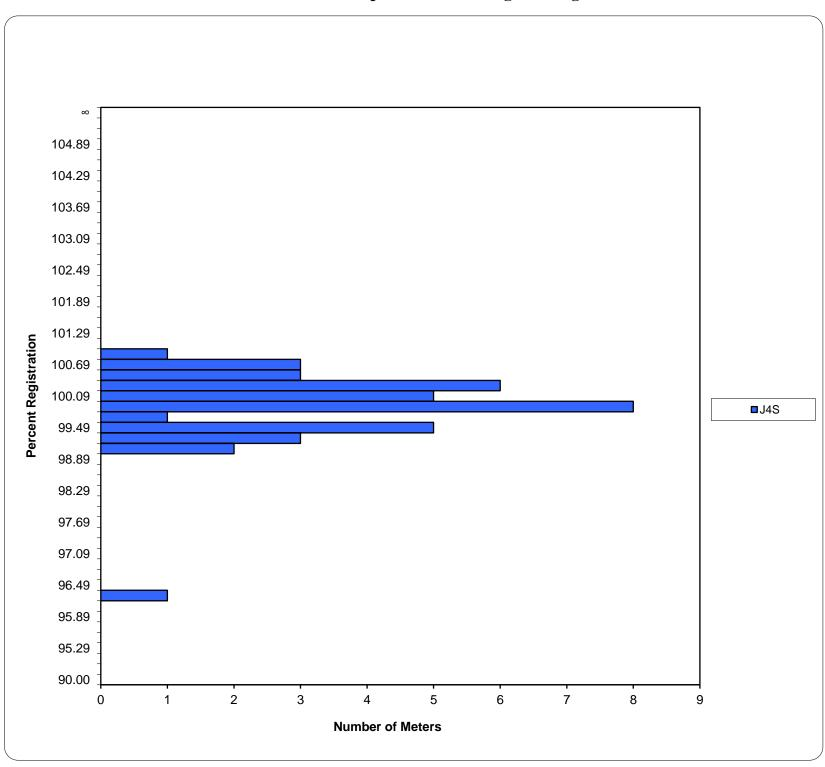
Meter Model Group: L&G MS Weighted Avg.



Percent Re		
Low	High	# of Meters
0.00	90.00	0
90.01	94.99	0
95.00	95.09	0
95.10	95.29	0
95.30	95.49	0
95.50	95.69	0
95.70	95.89	0
95.90	96.09	0
96.10	96.29	0
96.30	96.49	0
96.50	96.69	0
96.70	96.89	0
96.90	97.09	0
97.10	97.29	0
97.30	97.49	0
97.50	97.69	0
97.70 97.90	97.89 98.09	0
98.10	98.29	0
98.30	98.49	0
98.50	98.69	0
98.70	98.89	0
98.90	99.09	0
99.10	99.29	0
99.30	99.49	1
99.50	99.69	1
99.70	99.89	7
99.90	100.09	13
100.10	100.29	14
100.30	100.49	2
100.50	100.69	2
100.70	100.89	0
100.90	101.09	0
101.10	101.29	0
101.30	101.49	0
101.50	101.69	0
101.70	101.89	0
101.90	102.09	0
102.10	102.29	0
102.30	102.49	0
102.50	102.69	0
102.70	102.89	0
102.90	103.09	0
103.10	103.29	0
103.30 103.50	103.49	0
103.50	103.69 103.89	0
103.70	103.69	0
103.90	104.09	0
104.10	104.29	0
104.50	104.49	0
104.30	104.89	0
104.70	105.00	0
105.01	109.99	0
110.00	∞	0

Appendix C Sample Meter Test Histogram Graphs Calendar Year 2021 SCHL J4S Meter Model Group

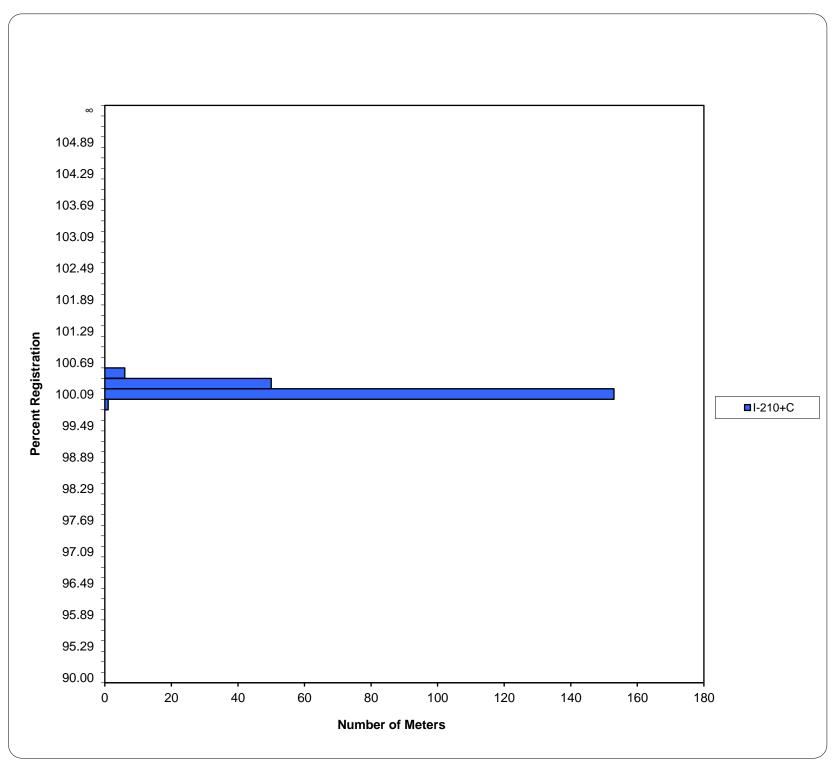
Meter Model Group: SCHL J4S Weighted Avg.



Percent Re		
_OW	High	# of Meters
0.00	90.00	0
90.01	94.99	0
95.00	95.09	0
95.10	95.29	0
95.30	95.49	0
95.50	95.69	0
95.70	95.89	0
95.90	96.09	0
96.10	96.29	1
96.30	96.49	0
96.50	96.69	0
96.70	96.89 97.09	0
96.90 97.10	97.09	0
	97.29	
97.30 97.50	97.49 97.69	0
97.50 97.70	97.69 97.89	0
97.70	98.09	0
98.10	98.29	0
98.30	98.49	0
98.50	98.69	0
98.70	98.89	0
98.90	99.09	2
99.10	99.29	3
99.30	99.49	5
99.50	99.69	1
99.70	99.89	8
99.90	100.09	5
100.10	100.29	6
100.30	100.49	3
100.50	100.69	3
100.70	100.89	1
100.90	101.09	0
101.10	101.29	0
101.30	101.49	0
101.50	101.69	0
101.70	101.89	0
101.90	102.09	0
102.10	102.29	0
102.30	102.49	0
102.50	102.69	0
102.70	102.89	0
102.90	103.09	0
103.10	103.29	0
103.30	103.49	0
103.50	103.69	0
103.70	103.89	0
103.90	104.09	0
104.10	104.29	0
104.30	104.49	0
104.50	104.69	0
104.70	104.89	0
104.90	105.00	0
105.01	109.99	0
110.00	8	0

Appendix C Sample Meter Test Histogram Graphs Calendar Year 2021 GE I-210+C Meter Model Group

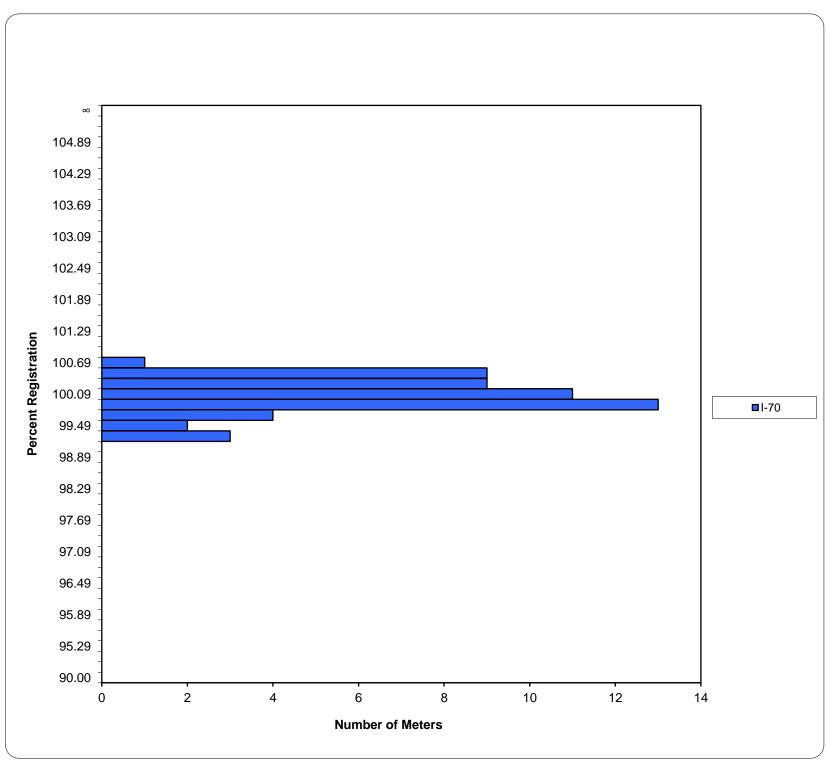
Meter Model Group: GE I-210+C Weighted Avg.



Percent Re		
Low	High	# of Meters
0.00	90.00	0
90.01	94.99	0
95.00	95.09	0
95.10	95.29	0
95.30	95.49	0
95.50	95.49	0
95.70	95.89	0
		0
95.90 96.10	96.09 96.29	0
96.10	96.29	0
96.50 96.70	96.69 96.89	0
		0
96.90	97.09	0
97.10	97.29	0
97.30	97.49	0
97.50	97.69	0
97.70	97.89	0
97.90	98.09	0
98.10	98.29	0
98.30	98.49	0
98.50	98.69	0
98.70	98.89	0
98.90	99.09	0
99.10	99.29	0
99.30	99.49	0
99.50	99.69	0
99.70	99.89	1
99.90	100.09	153
100.10	100.29	50
100.30	100.49	6
100.50	100.69	0
100.70	100.89	0
100.90	101.09	0
101.10	101.29	0
101.30	101.49	0
101.50	101.69	0
101.70	101.89	0
101.90	102.09	0
102.10	102.29	0
102.30	102.49	0
102.50	102.69	0
102.70	102.89	0
102.90	103.09	0
103.10	103.29	0
103.30	103.49	0
103.50	103.69	0
103.70	103.89	0
103.90	104.09	0
104.10	104.29	0
104.30	104.49	0
104.50	104.69	0
104.70	104.89	0
104.90	105.00	0
105.01	109.99	0
110.00	∞	0
110.00		

Appendix C Sample Meter Test Histogram Graphs Calendar Year 2021 GE I-70 Meter Model Group

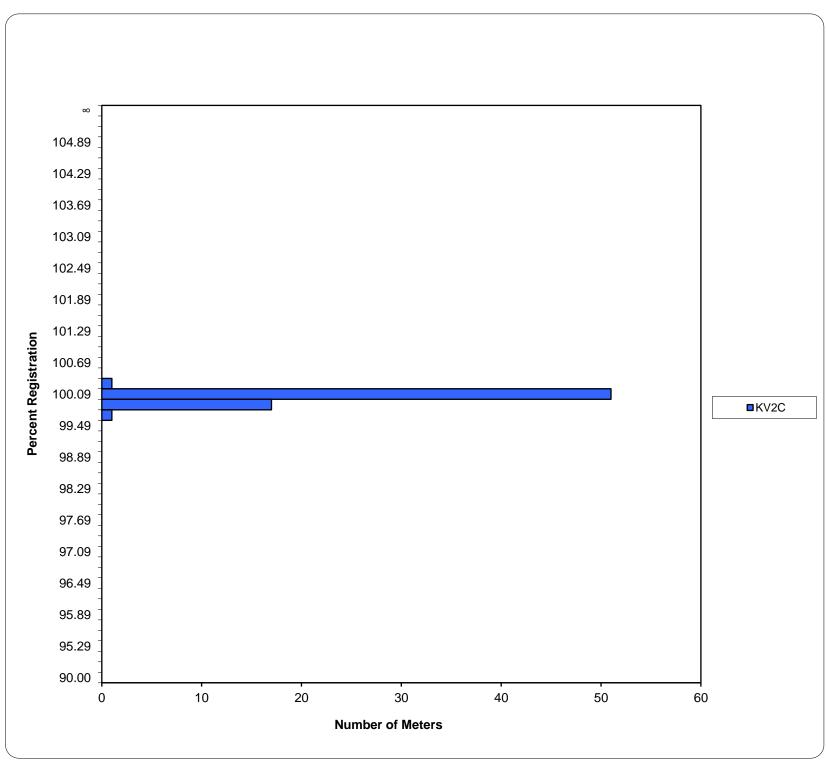
Meter Model Group: GE I-70 Weighted Avg.



Percent Registration		
Low	High	# of Meters
0.00	90.00	0
90.01	94.99	0
95.00	95.09	0
95.10	95.29	0
95.30	95.49	0
95.50	95.69	0
95.70	95.89	0
95.90	96.09	0
96.10	96.29	0
96.30	96.49	0
96.50	96.69	0
96.70	96.89	0
96.90	97.09	0
97.10	97.29	0
97.30	97.49 97.69	0
97.50	97.89	0
97.70 97.90	98.09	0
98.10	98.29	0
98.30	98.49	0
98.50	98.69	0
98.70	98.89	0
98.90	99.09	0
99.10	99.29	3
99.30	99.49	2
99.50	99.69	4
99.70	99.89	13
99.90	100.09	11
100.10	100.29	9
100.30	100.49	9
100.50	100.69	1
100.70	100.89	0
100.90	101.09	0
101.10	101.29	0
101.30	101.49	0
101.50	101.69	0
101.70	101.89	0
101.90	102.09	0
102.10	102.29	0
102.30	102.49	0
102.50	102.69	0
102.70	102.89	0
102.90	103.09	0
103.10 103.30	103.29 103.49	0
103.50	103.49	0
103.30	103.89	0
103.70	104.09	0
104.10	104.29	0
104.30	104.49	0
104.50	104.69	0
104.70	104.89	0
104.90	105.00	0
105.01	109.99	0
110.00	∞	0

Appendix C Sample Meter Test Histogram Graphs Calendar Year 2021 GE KV2C Meter Model Group

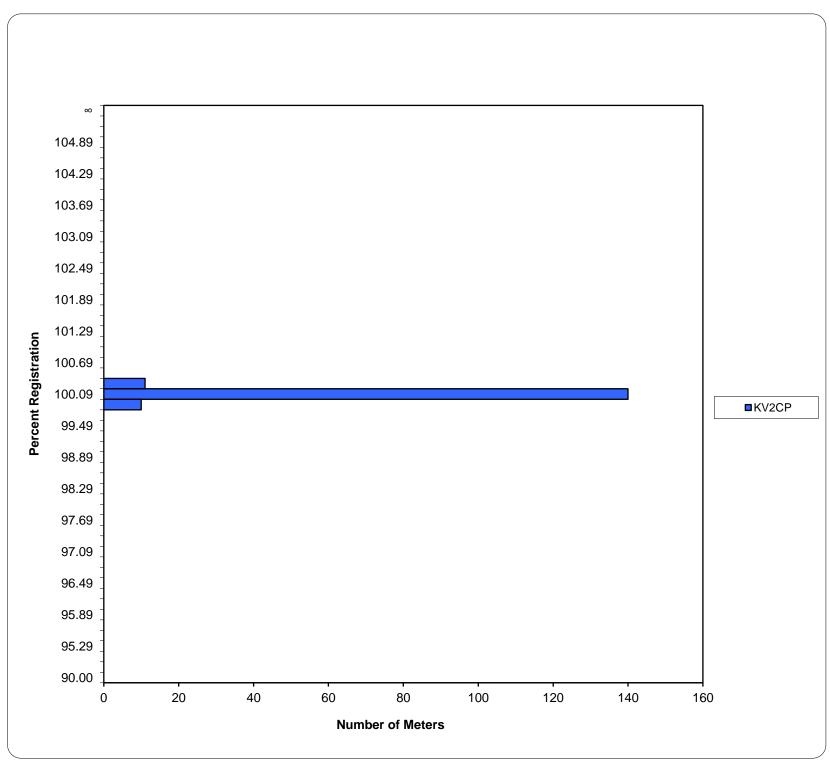
Meter Model Group: GE KV2C Weighted Avg.



Percent Re	gistration	
Low	High	# of Meters
0.00	90.00	0
90.01	94.99	0
95.00	95.09	0
95.10	95.29	0
95.30	95.49	0
95.50	95.69	0
95.70	95.89	0
95.90	96.09	0
96.10	96.29	0
96.30	96.49	0
96.50	96.69	0
96.70	96.89	0
96.90	97.09	0
97.10	97.29	0
97.10	97.49	0
97.50	97.49	0
97.70	97.89	0
	98.09	
97.90 98.10	98.29	0
98.30		
	98.49	0
98.50	98.69	0
98.70	98.89	0
98.90	99.09	0
99.10	99.29	0
99.30	99.49	0
99.50	99.69	1
99.70	99.89	17
99.90	100.09	51
100.10	100.29	1
100.30	100.49	0
100.50	100.69	0
100.70	100.89	0
100.90	101.09	0
101.10	101.29	0
101.30	101.49	0
101.50	101.69	0
101.70	101.89	0
101.90	102.09	0
102.10	102.29	0
102.30	102.49	0
102.50	102.69	0
102.70	102.89	0
102.90	103.09	0
103.10	103.29	0
103.30	103.49	0
103.50	103.69	0
103.70	103.89	0
103.90	104.09	0
104.10	104.29	0
104.30	104.49	0
104.50	104.69	0
104.70	104.89	0
104.90	105.00	0
105.01	109.99	0
110.00	8	0
	· · · · · · · · · · · · · · · · · · ·	

Appendix C Sample Meter Test Histogram Graphs Calendar Year 2021 GE KV2CP Meter Model Group

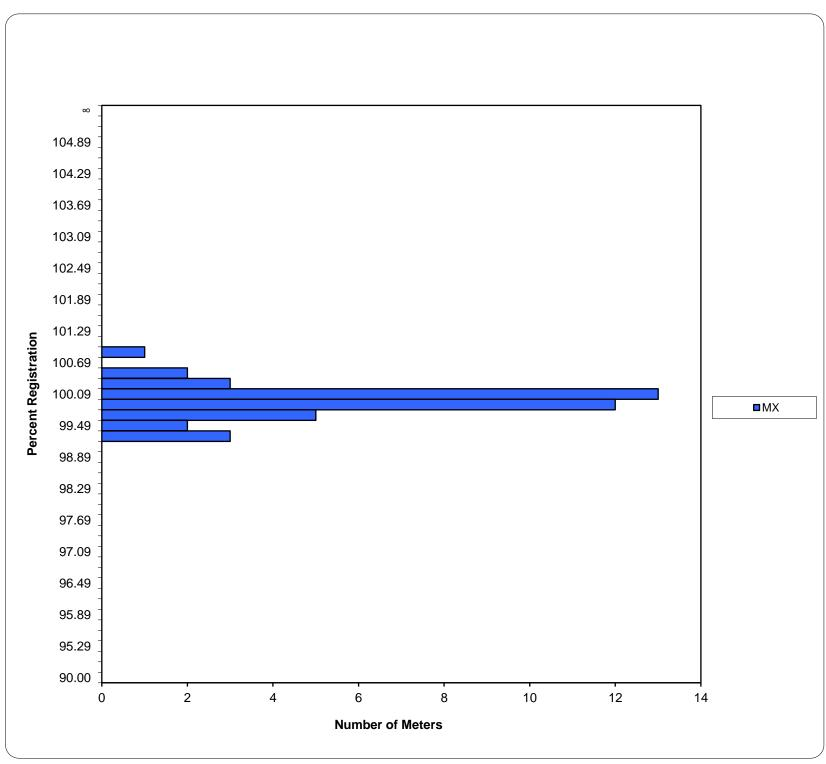
Meter Model Group: GE KV2CP Weighted Avg.



High	Percent Registration			
0.00 90.01 94.99 0 95.00 95.09 0 95.10 95.29 0 95.30 95.49 0 95.50 95.69 0 95.70 95.89 0 95.70 95.89 0 95.70 95.89 0 96.10 96.29 0 96.30 96.49 0 96.50 96.69 0 96.70 96.89 0 96.70 96.89 0 96.70 96.89 0 97.10 97.29 0 97.30 97.49 0 97.50 97.69 0 97.70 97.89 0 97.70 97.89 0 97.90 98.09 0 98.10 98.29 0 98.70 98.89 0 98.70 98.89 0 99.70 99.89 10 <		•	# of Meters	
90.01 94.99 0 95.00 95.09 0 95.10 95.29 0 95.30 95.49 0 95.50 95.69 0 95.70 95.89 0 95.70 95.89 0 96.10 96.29 0 96.10 96.29 0 96.30 96.49 0 96.50 96.69 0 96.70 96.89 0 96.70 97.99 0 97.10 97.29 0 97.30 97.49 0 97.50 97.69 0 97.70 97.89 0 97.70 97.89 0 97.70 98.89 0 98.10 98.29 0 98.30 98.49 0 98.50 98.69 0 99.70 98.89 0 99.70 98.89 0 99.70 98.89 0 99.70 98.89 0 99.70 99.89 10 99.70 99.89 10 99.70 99.89 10 99.70 99.89 10 99.70 99.89 10 99.70 99.89 10 99.70 99.89 10 99.70 99.89 10 99.70 99.89 10 99.70 99.89 10 99.70 99.89 10 99.70 99.89 10 99.70 99.89 10 99.70 99.89 10 99.70 99.89 10 99.70 99.89 10 99.70 99.89 10 99.70 99.89 10 99.70 99.89 10 99.70 99.89 0 100.90 100.09 140 100.10 100.29 11 100.30 100.49 0 101.10 101.29 0 101.10 101.29 0 101.10 101.29 0 101.10 101.29 0 101.30 101.49 0 101.50 101.69 0 101.70 101.89 0 102.10 102.29 0 102.30 102.49 0 102.50 102.69 0 103.70 103.89 0 103.70 103.89 0 103.90 104.09 0 104.10 104.29 0 104.30 104.49 0 104.50 104.69 0 104.70 104.89 0 104.70 104.89 0 104.90 105.00 0 105.01 109.99 0	0.00			
95.00 95.09 0 95.10 95.29 0 95.30 95.49 0 95.50 95.69 0 95.70 95.89 0 95.90 96.09 0 96.10 96.29 0 96.30 96.49 0 96.50 96.69 0 96.70 96.89 0 96.70 96.89 0 97.10 97.29 0 97.30 97.49 0 97.50 97.69 0 97.70 97.89 0 97.70 97.89 0 97.90 98.09 0 98.10 98.29 0 98.30 98.49 0 98.30 98.49 0 98.50 98.69 0 99.70 98.89 0 99.70 98.89 0 99.70 99.89 10 99.70 99.89 10 99.70 99.89 10 99.70 99.89 10 99.70 99.89 10 99.70 99.89 10 99.70 99.89 10 99.70 99.89 10 99.70 90.99 10 99.70 90.99 10 99.70 90.99 10 99.70 90.99 10 99.70 90.99 10 99.70 90.99 10 99.70 90.99 10 99.70 90.99 10 99.70 90.99 10 99.70 90.99 10 99.70 90.99 10 99.70 90.99 10 99.70 90.99 10 90.90 100.09 140 100.10 100.29 11 100.30 100.49 0 100.70 100.89 0 100.70 100.89 0 101.70 101.89 0 101.70 101.89 0 101.70 101.89 0 101.70 101.89 0 101.70 102.99 0 102.70 102.89 0 103.30 103.49 0 103.50 103.69 0 103.70 103.89 0 103.70 103.89 0 103.70 103.89 0 103.70 104.99 0 104.10 104.29 0 104.30 104.49 0 104.50 104.69 0 104.70 104.89 0 104.70 104.89 0 104.70 104.89 0 104.70 104.89 0 104.70 104.89 0 104.70 104.89 0 104.70 104.89 0 104.70 104.89 0				
95.30 95.49 0 95.50 95.69 0 95.70 95.89 0 95.90 96.09 0 96.10 96.29 0 96.30 96.69 0 96.50 96.69 0 96.70 96.89 0 96.90 97.09 0 97.10 97.29 0 97.30 97.49 0 97.50 97.69 0 97.70 97.89 0 97.90 98.09 0 98.10 98.29 0 98.30 98.49 0 98.50 98.69 0 98.70 98.89 0 99.10 99.29 0 99.30 99.49 0 99.10 99.29 0 99.30 99.49 0 99.10 90.29 11 100.30 100.09 140 100.10 100.29 11 100.30 100.49 0 100.70 100.89 0 101.10 101.29 0 101.10 101.29 0 101.30 101.49 0 101.50 102.69 0 102.70 102.89 0 103.90 103.99 0 103.90 103.99 0 103.90 103.99 0 103.90 103.99 0 103.90 103.99 0 103.90 103.99 0 102.90 103.99 0 103.90 103.99 0 103.90 103.99 0 103.90 103.99 0 103.90 103.99 0 103.90 103.99 0 103.90 103.99 0 103.90 103.99 0 103.90 103.99 0 103.90 103.99 0 103.90 103.99 0 103.90 103.99 0 103.90 104.99 0 103.90 104.99 0 104.90 104.99 0 104.90 104.99 0 104.90 104.99 0 104.90 104.99 0 104.90 104.99 0 104.90 105.00 0 105.01 109.99 0	95.00	95.09	0	
95.50 95.69 0 95.70 95.89 0 95.90 96.09 0 96.10 96.29 0 96.30 96.49 0 96.50 96.69 0 96.70 96.89 0 96.90 97.09 0 97.10 97.29 0 97.30 97.49 0 97.50 97.69 0 97.70 97.89 0 97.90 98.09 0 98.10 98.29 0 98.30 98.49 0 98.50 98.69 0 98.70 98.89 0 98.70 98.89 0 99.10 99.29 0 99.10 99.29 0 99.30 99.49 0 99.10 99.29 0 99.30 99.49 0 99.50 99.69 0 99.70 90.89 10 99.70 90.89 10 99.70 90.89 10 99.70 90.89 10 99.70 90.89 10 90.90 100.09 140 100.10 100.29 11 100.30 100.49 0 100.50 100.69 0 100.70 100.89 0 101.70 101.89 0 101.90 101.90 0 101.10 102.29 0 102.30 102.49 0 102.50 102.69 0 102.70 102.89 0 103.70 103.89 0 103.70 103.89 0 103.70 103.89 0 103.70 103.89 0 103.70 103.89 0 103.70 103.89 0 103.70 103.89 0 103.70 103.89 0 103.70 103.89 0 103.70 103.89 0 103.70 103.89 0 103.70 103.89 0 103.70 103.89 0 103.70 103.89 0 103.70 103.89 0 103.70 103.89 0 103.70 103.89 0 104.90 104.99 0 104.10 104.29 0 104.30 104.49 0 104.50 104.69 0 104.70 104.89 0	95.10	95.29	0	
95.70 95.89 0 95.90 96.09 0 96.10 96.29 0 96.30 96.49 0 96.50 96.69 0 96.70 96.89 0 96.90 97.09 0 97.10 97.29 0 97.30 97.49 0 97.50 97.69 0 97.70 97.89 0 98.10 98.29 0 98.30 98.49 0 98.50 98.69 0 98.70 98.89 0 99.30 99.49 0 99.10 99.29 0 99.30 99.49 0 99.10 99.29 0 99.30 99.49 0 99.50 99.69 0 99.70 98.89 10 99.70 99.89 10 100.70 100.89 10 100.70 100.89 0 101.30 101.49 0 101.50 101.69 0 101.70 101.89 0 102.29 0 102.30 102.49 0 102.50 103.69 0 103.70 103.89 0 103.90 100.99 1 103.90 100.90 0 102.10 102.29 0 102.30 102.49 0 102.50 102.69 0 103.70 103.89 0 103.70 103.89 0 103.70 103.89 0 103.70 103.89 0 102.90 103.09 0 102.10 102.29 0 102.30 102.49 0 102.50 102.69 0 102.70 102.89 0 103.70 103.89 0 103.70 103.89 0 103.90 104.49 0 103.50 103.69 0 103.70 103.89 0 103.70 103.89 0 103.70 103.89 0 103.90 104.09 0 104.10 104.29 0 104.30 104.49 0 104.50 104.69 0 104.70 104.89 0	95.30	95.49	0	
95.90 96.09 0 96.10 96.29 0 96.30 96.49 0 96.50 96.69 0 96.70 96.89 0 96.90 97.09 0 97.10 97.29 0 97.30 97.49 0 97.50 97.69 0 97.70 97.89 0 97.70 98.89 0 98.30 98.49 0 98.50 98.69 0 98.70 98.89 0 98.70 98.89 0 98.90 99.09 0 99.10 99.29 0 99.10 99.29 0 99.30 99.49 0 99.50 99.69 0 99.70 99.89 10 99.50 99.69 0 99.70 90.89 10 99.90 100.09 140 100.10 100.29 11 100.30 100.49 0 100.50 100.69 0 101.70 101.89 0 101.10 101.29 0 101.10 101.29 0 101.10 101.29 0 101.10 102.29 0 101.30 101.49 0 101.50 101.69 0 101.70 101.89 0 101.70 101.89 0 101.90 102.09 0 102.10 102.29 0 102.30 102.49 0 102.50 103.69 0 102.70 102.89 0 103.70 103.89 0 102.90 103.90 0 103.70 103.89 0 102.90 103.90 0 103.70 103.89 0 102.90 103.90 0 103.70 103.89 0 103.90 104.49 0 105.50 105.69 0 102.70 102.89 0 103.70 103.89 0 103.90 104.49 0 104.90 105.00 0 104.10 104.29 0 104.10 104.29 0 104.10 104.29 0 104.10 104.29 0 104.10 104.29 0 104.10 104.29 0 104.10 104.29 0 104.10 104.29 0 104.10 104.29 0 104.10 104.29 0 104.10 104.29 0 104.10 104.29 0 104.10 104.29 0 104.10 104.29 0 104.10 104.29 0 104.10 104.29 0 104.10 104.29 0 104.10 104.29 0 104.70 104.89 0	95.50	95.69	0	
96.10 96.29 0 96.30 96.49 0 96.50 96.69 0 96.70 96.89 0 96.90 97.09 0 97.10 97.29 0 97.30 97.49 0 97.50 97.69 0 97.70 97.89 0 97.70 97.89 0 98.10 98.29 0 98.30 98.49 0 98.50 98.69 0 98.70 98.89 0 98.90 99.09 0 99.10 99.29 0 99.10 99.29 0 99.30 99.49 0 99.10 99.29 0 99.30 99.49 0 99.50 99.69 0 99.70 99.89 10 99.90 100.09 140 100.10 100.29 11 100.30 100.49 0 100.50 100.69 0 101.10 101.29 0 101.10 101.29 0 101.10 101.29 0 101.10 101.29 0 101.10 101.29 0 101.10 102.29 0 102.10 102.29 0 102.10 102.29 0 102.30 102.49 0 102.50 103.69 0 102.70 102.89 0 103.70 103.89 0 102.90 103.09 0 103.10 103.29 0 103.30 103.49 0 102.90 103.09 0 103.10 103.29 0 103.30 103.49 0 103.50 103.69 0 103.70 103.89 0 103.70 103.89 0 103.90 103.90 0 103.10 103.29 0 103.30 103.49 0 103.50 103.69 0 103.70 103.89 0 103.90 104.49 0 104.10 104.29 0 104.10 104.29 0 104.10 104.29 0 104.10 104.29 0 104.10 104.29 0 104.10 104.29 0 104.10 104.29 0 104.10 104.29 0 104.10 104.29 0 104.10 104.29 0 104.10 104.29 0 104.10 104.29 0 104.10 104.29 0 104.10 104.29 0 104.10 104.29 0 104.70 104.89 0	95.70	95.89	0	
96.30 96.49 0 96.50 96.69 0 96.70 96.89 0 96.90 97.09 0 97.10 97.29 0 97.30 97.49 0 97.50 97.69 0 97.70 97.89 0 97.90 98.09 0 98.10 98.29 0 98.30 98.49 0 98.50 98.69 0 98.70 98.89 0 99.10 99.29 0 99.10 99.29 0 99.30 99.49 0 99.50 99.69 0 99.70 99.89 10 99.50 90.69 0 99.70 90.89 10 00.99 100.09 140 100.10 100.29 11 100.30 100.49 0 100.50 100.69 0 100.70 100.89 0 101.10 101.29 0 101.30 101.49 0 101.50 101.69 0 101.70 101.89 0 101.90 102.09 0 102.70 102.89 0 103.30 103.49 0 102.50 102.69 0 103.70 103.89 0 103.30 103.49 0 102.50 102.69 0 102.70 102.89 0 103.30 103.49 0 103.30 103.49 0 102.50 102.69 0 102.70 102.89 0 103.30 103.49 0 103.30 103.49 0 103.50 103.69 0 103.70 102.89 0 103.30 103.49 0 103.50 103.69 0 103.70 103.89 0 103.10 103.29 0 103.30 103.49 0 103.50 103.69 0 103.70 103.89 0 103.70 103.89 0 103.70 103.89 0 103.70 103.89 0 103.70 103.89 0 104.70 104.89 0 104.70 104.89 0			0	
96.50			_	
96.70 96.89 0 96.90 97.09 0 97.10 97.29 0 97.30 97.49 0 97.50 97.69 0 97.70 97.89 0 97.90 98.09 0 98.10 98.29 0 98.30 98.49 0 98.50 98.69 0 98.70 98.89 0 99.10 99.29 0 99.30 99.49 0 99.50 99.69 0 99.70 99.89 10 99.70 90.89 10 100.10 100.29 11 100.30 100.49 0 100.50 100.69 0 101.10 101.29 0 101.10 101.29 0 101.30 101.49 0 101.50 101.69 0 101.70 101.89 0 102.10 102.29 0 102.30 102.49 0 102.50 103.69 0 102.70 102.89 0 103.30 103.49 0 102.90 103.90 0 102.90 103.90 0 102.90 103.90 0 102.90 103.90 0 102.90 103.90 0 102.10 102.29 0 102.30 102.49 0 102.50 102.69 0 102.70 102.89 0 102.90 103.09 0 103.10 103.29 0 103.30 103.49 0 102.50 103.69 0 102.70 102.89 0 103.30 103.49 0 103.30 103.49 0 103.50 103.69 0 103.70 103.89 0 103.90 104.09 0 104.10 104.29 0 104.30 104.49 0 104.50 104.69 0 104.70 104.89 0 104.70 104.89 0 104.70 104.89 0 104.90 105.00 0			-	
96.90 97.09 0 97.10 97.29 0 97.30 97.49 0 97.50 97.69 0 97.70 97.89 0 97.90 98.09 0 98.10 98.29 0 98.30 98.49 0 98.50 98.69 0 98.70 98.89 0 99.10 99.29 0 99.30 99.49 0 99.50 99.69 0 99.70 99.89 10 99.90 100.09 140 100.10 100.29 11 100.30 100.49 0 100.50 100.69 0 101.10 101.29 0 101.30 101.49 0 101.50 101.69 0 101.70 101.89 0 101.70 101.89 0 101.70 101.89 0 102.10 102.29 0 102.30 102.49 0 102.50 102.69 0 103.30 103.49 0 102.90 103.09 0 103.30 103.49 0 102.90 102.99 0 102.10 102.29 0 102.30 102.49 0 102.50 102.69 0 103.70 103.89 0 102.90 103.09 0 103.10 103.29 0 102.10 102.29 0 102.30 102.49 0 102.50 102.69 0 102.70 103.89 0 103.90 103.09 0 103.10 103.29 0 103.30 103.49 0 103.50 103.69 0 103.70 103.89 0 103.70 103.89 0 103.90 104.09 0 104.10 104.29 0 104.30 104.49 0 104.50 104.69 0 104.70 104.89 0 104.90 105.00 0 105.01 109.99 0				
97.10 97.29 0 97.30 97.49 0 97.50 97.69 0 97.70 97.89 0 97.90 98.09 0 98.10 98.29 0 98.30 98.49 0 98.50 98.69 0 98.70 98.89 0 98.90 99.09 0 99.30 99.49 0 99.50 99.69 0 99.70 99.89 10 99.90 100.09 140 100.10 100.29 11 100.30 100.49 0 100.50 100.69 0 100.70 100.89 0 101.30 101.09 0 101.30 101.49 0 101.50 101.69 0 101.70 101.89 0 102.10 102.29 0 102.30 102.49 0			· ·	
97.30 97.69 0 97.70 97.89 0 97.90 98.09 0 98.10 98.29 0 98.30 98.49 0 98.50 98.69 0 98.70 98.89 0 98.90 99.09 0 99.10 99.29 0 99.30 99.49 0 99.50 99.69 0 99.70 99.89 10 99.90 100.09 140 100.10 100.29 11 100.30 100.49 0 100.70 100.89 0 100.70 100.89 0 101.10 101.29 0 101.30 101.49 0 101.50 101.69 0 101.70 101.89 0 102.10 102.29 0 102.30 102.49 0 102.30 102.49 0			-	
97.50 97.89 0 97.70 97.89 0 97.90 98.09 0 98.10 98.29 0 98.30 98.49 0 98.50 98.69 0 98.70 98.89 0 98.90 99.09 0 99.10 99.29 0 99.30 99.49 0 99.50 99.69 0 99.70 99.89 10 99.90 100.09 140 100.10 100.29 11 100.30 100.49 0 100.50 100.69 0 100.70 100.89 0 101.10 101.29 0 101.30 101.49 0 101.50 101.69 0 101.70 101.89 0 101.90 102.09 0 102.10 102.29 0 102.30 102.49 0				
97.70 97.89 0 97.90 98.09 0 98.10 98.29 0 98.30 98.49 0 98.50 98.69 0 98.70 98.89 0 98.90 99.09 0 99.10 99.29 0 99.30 99.49 0 99.50 99.69 0 99.70 99.89 10 99.90 100.09 140 100.10 100.29 11 100.30 100.49 0 100.50 100.69 0 100.70 100.89 0 101.30 101.09 0 101.30 101.49 0 101.50 101.69 0 101.70 101.89 0 101.70 101.89 0 102.10 102.29 0 102.30 102.49 0 102.89 0 0				
97.90 98.09 0 98.10 98.29 0 98.30 98.49 0 98.50 98.69 0 98.70 98.89 0 98.90 99.09 0 99.10 99.29 0 99.30 99.49 0 99.50 99.69 0 99.70 99.89 10 99.90 100.09 140 100.10 100.29 11 100.30 100.49 0 100.50 100.69 0 100.70 100.89 0 101.90 101.09 0 101.30 101.49 0 101.50 101.69 0 101.70 101.89 0 101.90 102.09 0 102.10 102.29 0 102.30 102.49 0 102.50 102.69 0 102.70 102.89 0 <td></td> <td></td> <td></td>				
98.10 98.29 0 98.30 98.49 0 98.50 98.69 0 98.70 98.89 0 98.90 99.09 0 99.10 99.29 0 99.30 99.49 0 99.50 99.69 0 99.70 99.89 10 99.90 100.09 140 100.10 100.29 11 100.30 100.49 0 100.50 100.69 0 100.70 100.89 0 100.90 101.09 0 101.30 101.49 0 101.50 101.69 0 101.70 101.89 0 101.70 101.89 0 102.10 102.29 0 102.30 102.49 0 102.30 102.49 0 102.50 102.69 0 102.70 102.89 0 <			-	
98.30 98.49 0 98.50 98.69 0 98.70 98.89 0 98.90 99.09 0 99.10 99.29 0 99.30 99.49 0 99.50 99.69 0 99.70 99.89 10 99.90 100.09 140 100.10 100.29 11 100.30 100.49 0 100.50 100.69 0 100.70 100.89 0 101.10 101.29 0 101.30 101.49 0 101.50 101.69 0 101.70 101.89 0 101.70 101.89 0 101.70 101.89 0 102.10 102.29 0 102.30 102.49 0 102.50 102.69 0 102.70 102.89 0 102.90 103.09 0 103.10 103.29 0 103.30 103.49 0 103.50 103.69 0 103.70 103.89 0 103.70 103.89 0 103.70 103.89 0 103.70 103.89 0 103.90 104.09 0 104.10 104.29 0 105.01 104.69 0				
98.50 98.69 0 98.70 98.89 0 98.90 99.09 0 99.10 99.29 0 99.30 99.49 0 99.50 99.69 0 99.70 99.89 10 99.90 100.09 140 100.10 100.29 11 100.30 100.49 0 100.50 100.69 0 100.70 100.89 0 100.90 101.09 0 101.10 101.29 0 101.30 101.49 0 101.50 101.69 0 101.70 101.89 0 101.90 102.09 0 102.10 102.29 0 102.30 102.49 0 102.50 102.69 0 102.70 102.89 0 102.90 103.09 0 103.10 103.29 0				
98.70 98.89 0 98.90 99.09 0 99.10 99.29 0 99.30 99.49 0 99.50 99.69 0 99.70 99.89 10 99.90 100.09 140 100.10 100.29 11 100.30 100.49 0 100.50 100.69 0 100.70 100.89 0 100.90 101.09 0 101.10 101.29 0 101.30 101.49 0 101.50 101.69 0 101.70 101.89 0 101.90 102.09 0 102.10 102.29 0 102.30 102.49 0 102.50 102.69 0 102.70 102.89 0 102.90 103.09 0 103.30 103.49 0 103.50 103.69 0				
98.90 99.09 0 99.10 99.29 0 99.30 99.49 0 99.50 99.69 0 99.70 99.89 10 99.90 100.09 140 100.10 100.29 11 100.30 100.49 0 100.50 100.69 0 100.70 100.89 0 100.90 101.09 0 101.10 101.29 0 101.30 101.49 0 101.50 101.69 0 101.70 101.89 0 101.90 102.09 0 102.10 102.29 0 102.30 102.49 0 102.50 102.69 0 102.70 102.89 0 103.10 103.29 0 103.30 103.49 0 103.50 103.69 0 103.70 103.89 0 <td></td> <td></td> <td>-</td>			-	
99.10 99.29 0 99.30 99.49 0 99.50 99.69 0 99.70 99.89 10 99.90 100.09 140 100.10 100.29 11 100.30 100.49 0 100.50 100.69 0 100.70 100.89 0 100.90 101.09 0 101.10 101.29 0 101.30 101.49 0 101.50 101.69 0 101.70 101.89 0 102.10 102.29 0 102.30 102.49 0 102.50 102.69 0 102.70 102.89 0 103.10 103.29 0 103.30 103.49 0 103.30 103.49 0 103.90 103.09 0 103.70 103.89 0 103.70 103.89 0<				
99.30 99.49 0 99.50 99.69 0 99.70 99.89 10 99.90 100.09 140 100.10 100.29 11 100.30 100.49 0 100.50 100.69 0 100.70 100.89 0 100.90 101.09 0 101.10 101.29 0 101.30 101.49 0 101.50 101.69 0 101.70 101.89 0 101.90 102.09 0 102.10 102.29 0 102.30 102.49 0 102.50 102.69 0 102.70 102.89 0 103.10 103.29 0 103.30 103.49 0 103.50 103.69 0 103.70 103.89 0 103.90 104.09 0 104.10 104.29			-	
99.50 99.69 0 99.70 99.89 10 99.90 100.09 140 100.10 100.29 11 100.30 100.49 0 100.50 100.69 0 100.70 100.89 0 100.90 101.09 0 101.10 101.29 0 101.30 101.49 0 101.50 101.69 0 101.70 101.89 0 101.90 102.09 0 102.10 102.29 0 102.30 102.49 0 102.50 102.69 0 102.70 102.89 0 102.90 103.09 0 103.10 103.29 0 103.30 103.49 0 103.70 103.89 0 103.70 103.89 0 103.90 104.09 0 104.10 104.29 <t< td=""><td></td><td></td><td></td></t<>				
99.70 99.89 10 99.90 100.09 140 100.10 100.29 11 100.30 100.49 0 100.50 100.69 0 100.70 100.89 0 100.90 101.09 0 101.10 101.29 0 101.30 101.49 0 101.50 101.69 0 101.70 101.89 0 101.90 102.09 0 102.10 102.29 0 102.30 102.49 0 102.50 102.69 0 102.70 102.89 0 103.10 103.29 0 103.30 103.49 0 103.70 103.89 0 103.70 103.89 0 104.10 104.29 0 104.30 104.49 0 104.50 104.69 0 104.90 105.00				
99.90 100.09 140 100.10 100.29 11 100.30 100.49 0 100.50 100.69 0 100.70 100.89 0 100.90 101.09 0 101.10 101.29 0 101.30 101.49 0 101.50 101.69 0 101.70 101.89 0 101.90 102.09 0 102.10 102.29 0 102.30 102.49 0 102.50 102.69 0 102.70 102.89 0 102.90 103.09 0 103.10 103.29 0 103.30 103.49 0 103.50 103.69 0 103.70 103.89 0 103.90 104.09 0 104.10 104.29 0 104.30 104.49 0 104.50 104.69		99.89	10	
100.30 100.49 0 100.50 100.69 0 100.70 100.89 0 100.90 101.09 0 101.10 101.29 0 101.30 101.49 0 101.50 101.69 0 101.70 101.89 0 101.90 102.09 0 102.10 102.29 0 102.30 102.49 0 102.50 102.69 0 102.70 102.89 0 103.10 103.29 0 103.30 103.49 0 103.50 103.69 0 103.70 103.89 0 103.90 104.09 0 104.10 104.29 0 104.30 104.49 0 104.50 104.69 0 104.90 105.00 0 105.01 109.99 0	99.90	100.09	140	
100.50 100.69 0 100.70 100.89 0 100.90 101.09 0 101.10 101.29 0 101.30 101.49 0 101.50 101.69 0 101.70 101.89 0 101.90 102.09 0 102.10 102.29 0 102.30 102.49 0 102.50 102.69 0 102.70 102.89 0 103.10 103.29 0 103.30 103.49 0 103.50 103.69 0 103.70 103.89 0 104.10 104.29 0 104.30 104.49 0 104.50 104.69 0 104.90 105.00 0 105.01 109.99 0	100.10	100.29	11	
100.70 100.89 0 100.90 101.09 0 101.10 101.29 0 101.30 101.49 0 101.50 101.69 0 101.70 101.89 0 101.90 102.09 0 102.10 102.29 0 102.30 102.49 0 102.50 102.69 0 102.70 102.89 0 102.90 103.09 0 103.10 103.29 0 103.30 103.49 0 103.50 103.69 0 103.70 103.89 0 104.10 104.29 0 104.30 104.49 0 104.50 104.69 0 104.90 105.00 0 105.01 109.99 0	100.30	100.49	0	
100.90 101.09 0 101.10 101.29 0 101.30 101.49 0 101.50 101.69 0 101.70 101.89 0 101.90 102.09 0 102.10 102.29 0 102.30 102.49 0 102.50 102.69 0 102.70 102.89 0 102.90 103.09 0 103.10 103.29 0 103.30 103.49 0 103.70 103.89 0 103.90 104.09 0 104.10 104.29 0 104.30 104.49 0 104.50 104.69 0 104.90 105.00 0 105.01 109.99 0		100.69	0	
101.10 101.29 0 101.30 101.49 0 101.50 101.69 0 101.70 101.89 0 101.90 102.09 0 102.10 102.29 0 102.30 102.49 0 102.50 102.69 0 102.70 102.89 0 102.90 103.09 0 103.10 103.29 0 103.30 103.49 0 103.50 103.69 0 103.90 104.09 0 104.10 104.29 0 104.30 104.49 0 104.50 104.69 0 104.90 105.00 0 105.01 109.99 0			-	
101.30 101.49 0 101.50 101.69 0 101.70 101.89 0 101.90 102.09 0 102.10 102.29 0 102.30 102.49 0 102.50 102.69 0 102.70 102.89 0 102.90 103.09 0 103.10 103.29 0 103.30 103.49 0 103.50 103.69 0 103.70 103.89 0 103.90 104.09 0 104.10 104.29 0 104.30 104.49 0 104.50 104.69 0 104.90 105.00 0 105.01 109.99 0			-	
101.50 101.69 0 101.70 101.89 0 101.90 102.09 0 102.10 102.29 0 102.30 102.49 0 102.50 102.69 0 102.70 102.89 0 102.90 103.09 0 103.10 103.29 0 103.30 103.49 0 103.50 103.69 0 103.70 103.89 0 103.90 104.09 0 104.10 104.29 0 104.30 104.49 0 104.50 104.69 0 104.90 105.00 0 105.01 109.99 0				
101.70 101.89 0 101.90 102.09 0 102.10 102.29 0 102.30 102.49 0 102.50 102.69 0 102.70 102.89 0 102.90 103.09 0 103.10 103.29 0 103.30 103.49 0 103.50 103.69 0 103.70 103.89 0 103.90 104.09 0 104.10 104.29 0 104.30 104.49 0 104.50 104.69 0 104.70 104.89 0 105.01 109.99 0				
101.90 102.09 0 102.10 102.29 0 102.30 102.49 0 102.50 102.69 0 102.70 102.89 0 102.90 103.09 0 103.10 103.29 0 103.30 103.49 0 103.50 103.69 0 103.70 103.89 0 103.90 104.09 0 104.10 104.29 0 104.30 104.49 0 104.50 104.69 0 104.90 105.00 0 105.01 109.99 0				
102.10 102.29 0 102.30 102.49 0 102.50 102.69 0 102.70 102.89 0 102.90 103.09 0 103.10 103.29 0 103.30 103.49 0 103.50 103.69 0 103.70 103.89 0 103.90 104.09 0 104.10 104.29 0 104.30 104.49 0 104.50 104.69 0 104.90 105.00 0 105.01 109.99 0				
102.30 102.49 0 102.50 102.69 0 102.70 102.89 0 102.90 103.09 0 103.10 103.29 0 103.30 103.49 0 103.50 103.69 0 103.70 103.89 0 103.90 104.09 0 104.10 104.29 0 104.30 104.49 0 104.50 104.69 0 104.90 105.00 0 105.01 109.99 0			_	
102.50 102.69 0 102.70 102.89 0 102.90 103.09 0 103.10 103.29 0 103.30 103.49 0 103.50 103.69 0 103.70 103.89 0 103.90 104.09 0 104.10 104.29 0 104.30 104.49 0 104.50 104.69 0 104.70 104.89 0 105.01 109.99 0				
102.70 102.89 0 102.90 103.09 0 103.10 103.29 0 103.30 103.49 0 103.50 103.69 0 103.70 103.89 0 103.90 104.09 0 104.10 104.29 0 104.30 104.49 0 104.50 104.69 0 104.90 105.00 0 105.01 109.99 0				
102.90 103.09 0 103.10 103.29 0 103.30 103.49 0 103.50 103.69 0 103.70 103.89 0 103.90 104.09 0 104.10 104.29 0 104.30 104.49 0 104.50 104.69 0 104.70 104.89 0 104.90 105.00 0 105.01 109.99 0				
103.10 103.29 0 103.30 103.49 0 103.50 103.69 0 103.70 103.89 0 103.90 104.09 0 104.10 104.29 0 104.30 104.49 0 104.50 104.69 0 104.70 104.89 0 104.90 105.00 0 105.01 109.99 0				
103.30 103.49 0 103.50 103.69 0 103.70 103.89 0 103.90 104.09 0 104.10 104.29 0 104.30 104.49 0 104.50 104.69 0 104.70 104.89 0 104.90 105.00 0 105.01 109.99 0				
103.50 103.69 0 103.70 103.89 0 103.90 104.09 0 104.10 104.29 0 104.30 104.49 0 104.50 104.69 0 104.70 104.89 0 104.90 105.00 0 105.01 109.99 0				
103.70 103.89 0 103.90 104.09 0 104.10 104.29 0 104.30 104.49 0 104.50 104.69 0 104.70 104.89 0 104.90 105.00 0 105.01 109.99 0			_	
103.90 104.09 0 104.10 104.29 0 104.30 104.49 0 104.50 104.69 0 104.70 104.89 0 104.90 105.00 0 105.01 109.99 0				
104.10 104.29 0 104.30 104.49 0 104.50 104.69 0 104.70 104.89 0 104.90 105.00 0 105.01 109.99 0				
104.30 104.49 0 104.50 104.69 0 104.70 104.89 0 104.90 105.00 0 105.01 109.99 0				
104.50 104.69 0 104.70 104.89 0 104.90 105.00 0 105.01 109.99 0				
104.70 104.89 0 104.90 105.00 0 105.01 109.99 0				
105.01 109.99 0			0	
	104.90		0	
110.00 ∞ 0		109.99		
<u> </u>	110.00	∞	0	

Appendix C Sample Meter Test Histogram Graphs Calendar Year 2021 L&G MX Meter Model Group

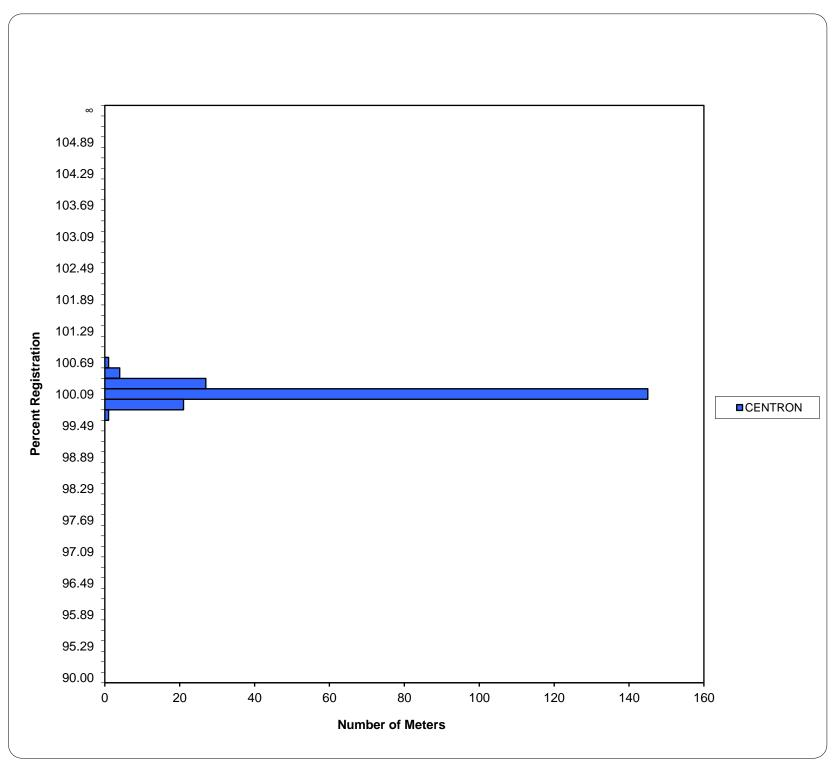
Meter Model Group: L&G MX Weighted Avg.



Percent Re	gistration	
Low	High	# of Meters
0.00	90.00	0
90.01	94.99	0
95.00	95.09	0
95.10	95.29	0
95.30	95.49	0
95.50	95.69	0
95.70	95.89	0
95.90	96.09	0
96.10	96.29	0
96.30	96.49	0
96.50	96.69	0
96.70	96.89	0
96.90	97.09	0
97.10	97.29	0
97.30	97.49	0
97.50	97.69	0
97.70 97.90	97.89	0
98.10	98.09 98.29	0
98.30	98.49	0
98.50	98.69	0
98.70	98.89	0
98.90	99.09	0
99.10	99.29	3
99.30	99.49	2
99.50	99.69	5
99.70	99.89	12
99.90	100.09	13
100.10	100.29	3
100.30	100.49	2
100.50	100.69	0
100.70	100.89	1
100.90	101.09	0
101.10	101.29	0
101.30	101.49	0
101.50	101.69	0
101.70	101.89	0
101.90	102.09	0
102.10	102.29	0
102.30	102.49	0
102.50	102.69	0
102.70	102.89	0
102.90	103.09	0
103.10	103.29	0
103.30	103.49	0
103.50	103.69	0
103.70 103.90	103.89 104.09	0
103.90	104.09	0
104.10	104.29	0
104.50	104.49	0
104.30	104.89	0
104.70	105.00	0
105.01	109.99	0
110.00	109.99	0
110.00		J

Appendix C
Sample Meter Test Histogram Graphs
Calendar Year 2021
SCHL CENTRON Meter Model Group

Meter Model Group: SCHL CENTRON Weighted Avg.



Percent Re	gistration	
Low	High	# of Meters
0.00	90.00	0
90.01	94.99	0
95.00	95.09	0
95.10	95.29	0
95.30	95.49	0
95.50	95.49	0
95.70	95.89	0
95.70		-
96.10	96.09 96.29	0
96.10	96.29	0
96.50 96.70	96.69 96.89	0
		0
96.90	97.09	0
97.10	97.29	0
97.30	97.49	0
97.50	97.69	0
97.70	97.89	0
97.90	98.09	0
98.10	98.29	0
98.30	98.49	0
98.50	98.69	0
98.70	98.89	0
98.90	99.09	0
99.10	99.29	0
99.30	99.49	0
99.50	99.69	1
99.70	99.89	21
99.90	100.09	145
100.10	100.29	27
100.30	100.49	4
100.50	100.69	1
100.70	100.89	0
100.90	101.09	0
101.10	101.29	0
101.30	101.49	0
101.50	101.69	0
101.70	101.89	0
101.90	102.09	0
102.10	102.29	0
102.30	102.49	0
102.50	102.69	0
102.70	102.89	0
102.90	103.09	0
103.10	103.29	0
103.30	103.49	0
103.50	103.69	0
103.70	103.89	0
103.90	104.09	0
104.10	104.29	0
104.30	104.49	0
104.50	104.69	0
104.70	104.89	0
104.90	105.00	0
105.01	109.99	0
110.00	∞	0
110.00		

APPENDIX D1

UNIQUELY DEFECTIVE/AS-FOUND CONDITION CODES

SAMPLE METER TESTS

Pacificorp
Calendar Year 2021

Appendix D1 Uniquely Defective/As-Found Condition Codes Sample Meter Tests Calendar Year 2021

TEST_GROUP	STATE	METER_GROUP	AS_FOUND_COND_CD	AS_FOUND_DESC
MLS	OR	D5	FT	Failed Test
MLS	OR	I-210+C	UT	Unable to Test
MLS	OR	I-210+C	MM	Meter Missing
MLS	OR	I-210+C	ST	Stopped Meter
MLS	WA	CENTRON	DB	Display bad - Electronic
MLS	WA	KV2C	FT	Failed Test

APPENDIX D2

UNIQUELY DEFECTIVE/AS-FOUND CONDITION CODES

PERIODIC METER TESTS

Pacificorp
Calendar Year 2021

Appendix D2 Uniquely Defective/As-Found Condition Codes Periodic Meter Tests Calendar Year 2021

TEST_GROUP	STATE	METER_GROUP	AS_FOUND_COND_CD	AS_FOUND_DESC
PERIODIC	OR	KV2C	MM	Meter Missing
PERIODIC	OR	KV2C	FT	Failed Test
PERIODIC	OR	KV2CP	ST	Stopped Meter
PERIODIC	OR	KV2CP	DN	Demand Not Accurate
PERIODIC	OR	KV2CP	ER	Error Code Problem
PERIODIC	OR	KV2CP	ST	Stopped Meter
PERIODIC	WA	KV2C	FT	Failed Test
PERIODIC	WA	KV2C	KY	KYZ Bad
PERIODIC	WA	KV2C	FT	Failed Test

Appendix E PacifiCorp 2021 Scheduled Meter Test Counts

TOTAL PACIFIC POWER

Maintenance Class Code	Scheduled	Completed in 2021	Completed Q1-2022	Total % Completed
2yr	125	125	0	100.0%
8yr	1,006	1,006	0	100.0%
16yr	24	24	0	100.0%
Sample	999	999	0	100.0%
Totals	2,154	2,154	0	100.0%

CALIFORNIA

Maintenance Class Code	Scheduled	Completed in 2021	Completed Q1-2022	% Completed
2 YR	3	3	0	100.0%
8 YR	46	46	0	100.0%
16 YR	0	0	0	N/A
Sample	81	81	0	100.0%
Tota	ls 130	130	0	100.0%

OREGON

Maintenance Class Code	Scheduled	Completed in 2021	Completed Q1-2022	% Completed
2 YR	103	103	0	100.0%
8 YR	662	662	0	100.0%
16 YR	24	24	0	100.0%
Sample	621	621	0	100.0%
Totals	1,410	1,410	0	100.0%

WASHINGTON

Maintenance Class Code	Scheduled	Completed in 2021	Completed Q1-2022	% Completed
2 YR	19	19	0	100.0%
8 YR	298	298	0	100.0%
16 YR	0	0	0	N/A
Sample	297	297	0	100.0%
Totals	614	614	0	100.0%

NOTE:

While not an explicit compliance requirement, the planned meter tests in Washington and California play an important role in PacifiCorp's overall meter testing program and, therefore, are planned and completed annually and included in this report.

APPENDIX F

PACIFICORP ENGINEERING
HANDBOOK AND METERING
OPERATIONS
PRACTICES AND PROCEDURES

Appendix F

PacifiCorp Engineering Handbook and Metering Operations Practices and Procedures

Table of Contents (partial)

- 3.1 Watthour Reference Standards
 - 3.1.1 Annual Watthour Transport Standard Verification
 - 3.1.2 Quarterly Intercomparison of the Basic Reference and Transport Standards
 - 3.1.3 Quarterly Certification of the Field Transfer Standard
 - 3.1.4 PacifiCorp Watthour Standard Procedure

Chapter 7 – Testing and Accuracy Adjustments

- 7.2 Meter Accuracy Adjustment Limits and Retirement Criteria
 - 7.2.1 Single-Phase, Self-Contained, Electro-Mechanical Meter Accuracy Adjustment Limits
 - 7.2.2 Single-Phase, Solid-State Meter Accuracy Limits
 - 7.2.3 Three-Phase, Solid-State Meter Accuracy Limits
 - 7.2.4 Three-Phase, Electro-Mechanical and Hybrid Meter Accuracy Limits
- 7.3 Meter Testing
- 7.4 In-Service Meter Test Program

Chapter 9 – Equipment Failures, Warranties, and Retirement

- 9.3 Retirement
 - 9.3.1 Meter Retirement List
 - 9.3.3 Retirement Policy: Failed Statistical Sampling Test Program Meters
 - 9.3.4 Retirement Policy: High Maintenance Meters
 - 9.3.5 Retirement Policy: Special Problem Meters
 - 9.3.6 Retirement Plan Jewel Bearing Meter
 - 9.3.6.1 GE Models I-14, I-16, I-20 Meters
 - 9.3.6.2 GE Models I-30 Meters
 - 9.3.6.3 Westinghouse Model C Meters
 - 9.3.6.4 Westinghouse Model D Meters
 - 9.3.7 Retirement Plan: 30 Minute Mechanical Demand Meters
 - 9.3.8 Retirement Plan: Thermal Demand Meters
 - 9.3.9 Retirement Plan: Mechanical Demand Meters
 - 9.3.10 Retirement Plan: D5

Watthour Reference Standards

1 Scope

This document establishes PacifiCorp's policy on the certification of revenue metering watthour reference standards.

2 Definitions

The following definitions and acronyms pertain to this document:

<u>Basic Reference Standard</u>: PacifiCorp's master reference standard. PacifiCorp currently uses Radian Research, Inc.'s RD-22

DUT: Device under test

<u>Field Standard</u>: A watthour standard mounted within an automatic test board or used with portable load boxes

<u>Field Transfer Standard</u>: A watthour standard that is certified quarterly with the basic reference standard

NIST: National Institute of Standards and Technology

NIST Traceable Independent Laboratory: An independent standards laboratory that is able to provide documental traceability to NIST e.g. Radian Research, Inc.

<u>Transport Standard</u>: A standard sent off annually to a NIST traceable independent laboratory to provide traceability from PacifiCorp's reference standards to NIST. PacifiCorp currently uses Radian Research, Inc.'s RD-23

3 References

ANSI C12.1 Code for Electricity Metering

4 General

The regulatory bodies of all states served by PacifiCorp have mandated that all meter tests be traceable to the National Institute of Standards and Technology (NIST). Documentation must be maintained by the utility containing the following items:

- 1) Description of test standards and meter testing equipment
- 2) Description of methods employed to ascertain and maintain the accuracy of the test standards and meter testing equipment, including the frequency of such tests

Records shall be maintained showing the date when each watthour standard was certified. Any watthour standard that fails to meet the accuracy requirements as outlined in this document shall be returned to the manufacturer.

The certification process compares the readings from a watthour standard and the device under test (DUT) subjected to the same voltages and currents. A watthour standard used to certify equipment must be of higher accuracy than the DUT.

5 Basic Reference Standard

5.1 General

The basic reference standard is defined in the latest edition of ANSI C12.1, which is PacifiCorp's primary certification reference standard and directly traceable to NIST. The basic reference standard consists of a primary reference standard or standards that are intercompared quarterly to trend their stability. The long-term history will indicate any degradation of the basic reference standard. This is the practice recommended by NIST.

5.2 Frequency of Certification

PacifiCorp will certify its basic reference standard annually with its transport standard upon return from NIST or a NIST traceable independent laboratory.

5.3 Accuracy

The accuracy of the basic reference standard shall have an error less than $\pm -0.01\%$.

5.4 Certification Points

Certification points shown in Table 1 shall be used to certify the basic reference standard. All phase angles in Table 1 are lagging phase angles.

Voltage & Phase Angle 120 240 480 60° 120° 180° 240° 300° 60° 60° Amps 2.5 5 5 5 15 30 30 30 50

Table 1 – Basic reference standard certification points

6 Transport Standard

6.1 General

The transport standard is defined in the latest edition of ANSI C12.1, which is used as an engineering transport standard. This standard does not leave the facility except to be transported back to NIST or a NIST traceable independent laboratory for annual certification and calibration (if necessary). The transport standard provides the traceability from PacifiCorp's reference standards to NIST. The transport standard is certified with the basic reference standard quarterly.

6.2 Frequency of Certification

The transport standard shall be sent to either NIST or a NIST traceable independent laboratory annually to be tested against the basic reference standard(s) of either NIST or a NIST traceable independent laboratory.

6.3 Accuracy

The portable watthour standard shall have an error less than $\pm -0.01\%$.

6.4 Certification Points

Certification points shown in Table 2 shall be used to certify the transport watthour standard. All phase angles in Table 2 are lagging phase angles.

Voltage & Phase Angle 120 240 480 0° 60° 120° 180° 240° 300° 0° 60° 0° 60° 60° Amps 2.5 5 5 5 15 30 30 30 50

Table 2 – Transport reference standard certification points

7 Field Transfer Standard

7.1 General

A field transfer standard is a traveling watthour standard, which is used to certify all other field standards.

7.2 Frequency of Certification

Field transfer standards shall be certified quarterly against the basic reference standard.

7.3 Accuracy

The field transfer standard shall have an error less than $\pm -0.02\%$.

7.4 Certification Points

Certification points shown in Table 3 shall be used to certify the portable watthour standard. All phase angles in Table 3 are lagging phase angles.

		Voltage & Phase Angle										
			12	20			2	40	2	77	4	80
Amps	0°	60°	120°	180°	240°	300°	0°	60°	0°	60°	0°	60°
0.25												
2.5												
5												
5												
5												
15												
30												
30												
30												
50												

Table 3 – Portable reference standard certification points

8 Field Standard

8.1 General

A field standard is used to test revenue, substation, intertie and generation meters. These watthour standards are either mounted within field automatic test boards or with portable load boxes.

8.2 Frequency of Certification

Field standards shall be certified at least annually against the field transfer standard.

8.3 Accuracy

The field watthour standard shall have an error less than \pm 0.04% or 0.05% depending on the reference standard located in the automatic test boards e.g. WECO test boards.

8.4 Calibration

Calibration points shown in Table 4 shall be used to certify the field watthour standards.

Voltage & Phase Angle 120 240 277 480 0° 60° 60° 0° 60° Amps 60° 0.25 0.5 1.5 2.5 3 5 15 30 50

Table 4 – Field standard certification points

9 Records Retention

PacifiCorp shall maintain a record of all the watthour standards including certification dates, results, and the person performing the certification. These records shall be maintained for a minimum of seven (7) years as required by PacifiCorp's Record Management department. However, it is at the discretion of the Metering Assets and Technology department to decide whether to retain the aforementioned records after seven (7) years. Any electronic records/results shall be kept indefinitely i.e. as long as there is memory to store these records.

Annual Watthour Transport Standard Verification

1 Scope

This document covers the annual verification of PacifiCorp's basic reference standard with PacifiCorp's transport standard sent to NIST or a NIST traceable independent laboratory using the RS-703A Automated Calibration System.

2 Definition

The following definitions and acronyms pertain to this document:

<u>Basic Reference Standard</u>: PacifiCorp's master reference standard. PacifiCorp currently uses Radian Research, Inc.'s RD-22

NIST: National Institute of Standards and Technology

NIST Traceable Independent Laboratory: An independent standards laboratory that is able to provide documental traceability to NIST

RS-703A System: Radian RS-703A Automated Calibration System

<u>Transport Standard</u>: A standard sent off annually to a NIST traceable independent laboratory to provide traceability from PacifiCorp's reference standards to NIST. PacifiCorp currently uses Radian Research, Inc.'s RD-23

3 Introduction

Every year, PacifiCorp shall first run its own tests on the transport standard using the same test points used by a NIST traceable independent laboratory as shown below in Table 1. All phase angles in Table 1 are lagging phase angles.

Next, PacifiCorp shall send a transport standard to a NIST traceable independent laboratory annually, to conduct accuracy certification tests. These tests will certify within an acceptable level of uncertainty that the registration of the transport standard is as expected within the limits stated by the manufacturer of the standard. This process also provides traceability of the company's watthour reference standard to the national watthour reference standard.

After the transport standard tests are completed by a NIST traceable independent laboratory, the transport standard is returned to PacifiCorp. PacifiCorp then runs its own test on the transport standard using the same test points used by the certifying laboratory, against PacifiCorp's basic reference standard shown in Table 1. All phase angles in Table 1 are lagging phase angles.

Voltage & Phase Angle 120 240 480 120° 180° 240° 300° Amps 60 0.25 2.5 5 5 5 15 30 30 30 50

Table 1 – Test points

4 Tools, Materials, and Equipment

The following tools, materials, and equipment are used to perform the intercomparison tests:

- Basic reference standard (RD-22)
- Transport reference standard (RD-23)
- RS-703A system
- BNC cables
- Radian Research, Inc. potential and current cables
- Auxiliary power cables for Radian Research, Inc. reference standards

5 Procedure

Sections 5.1 to 5.3 are the procedures that pertain to the annual watthour transport verification. Figure 1 shows the basic equipment setup of the basic reference and transport standards.

5.1 Equipment Setup

Follow the steps in Table 2 to set up the equipment.

Step	Action					
1	Ensure that auxiliary power is being provided to both the basic reference					
	standard and transport standard.					
	Note: The basic reference standard should not be disconnected or turned off					
	unless deemed necessary.					
2	Connect the BNC cable from channel 1 of the RS-703A data collection					
	module to the output of the basic reference standard.					
	B. Connect the BNC cable from channel 2 of the RS-703A data collection					
	module to the output of the transport standard.					
3	Connect the current leads in series from the current amplifier of the RS-703A					
	to the basic reference and transport standards.					
4	Connect the potential leads from the voltage amplifier of the RS-703A to the					
	potential input of the basic reference standard. Jumper from the potential					
	input of the basic reference standard to the transport standard.					
	Note: Ensure polarity is correct. It is important to stay consistent with the					
	polarity or the test results will be incorrect.					
5	Select 'Watthour' display on both the basic reference standard and the					
	transport standard.					

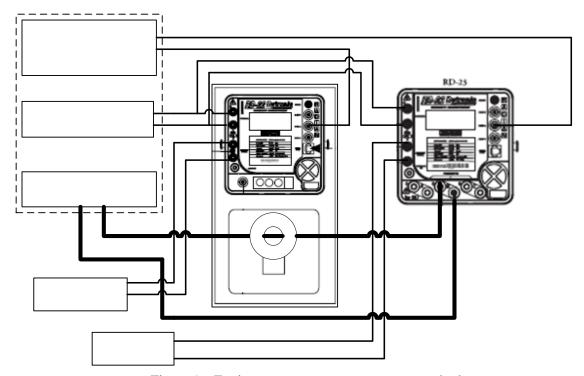


Figure 1 – Equipment setup to test transport standard



High voltage (up to 480V) is present at the terminals of the watthour standards.

5.2 Test Setup

Follow the steps in Table 3 to set up the verification test.

Table 3 – Test setup

Step	Action
1	Turn on the RS-703A system power supply with the appropriate key.
	Note: Energize the RS-703A for at least 30 minutes as suggested by
	Radian Research, Inc.
2	A. Turn the computer on.
	B. Double click on the 'RS-703A Control Program' icon located on the
	desktop.
3	On the 'Channel Table' screen, appropriately select the channel such that
	the devices under test are matched with their respective channels.
	B. Enter serial number of the devices under test accordingly.
	Note: For example, channel 1 and channel 2 should always be used for the
	basic reference standard and transport standard, respectively.
4	Make sure that the basic reference standard is used as the master reference
	standard. Do so, by making sure 'R1' on the 'Channel Table' screen is set to
	'Reference' and check the boxes based on the channels of the devices under
	test. Leave 'R2' and 'R3' as 'None'.

5.3 Performing the Test

Follow the steps in Table 4 to perform the test on the reference standards.

Table 4 – Performing the test

Step	Action
1	Click on 'Open a Test' icon and select 'Whr - MOPP Cert. Points'.
	Note: A screen will pop up with the test sheet. Leave everything as is.
	There should not be any changes made to the test sheet.
2	On the test sheet, click on 'Run'. This will begin the test.
3	Upon completion of the test, verify that the percent error values for the
	basic reference and transport standards are within its worst case accuracy.
	Note: Basic reference standard worst case accuracy: ± 0.01%
	Transport standard worst case accuracy: ± 0.01%
4	Print two copies of the test results. File one of the copies in the file cabinet
	in the laboratory and place the other copy in the black tray for the meter
	engineer.

6 Records Retention

PacifiCorp shall maintain a record of all the watthour standards including certification dates, results, and the person performing the certification. These records shall be maintained for a minimum of seven (7) years as required by PacifiCorp's Record Management department. However, it is at the discretion of the Metering Assets and Technology department to decide whether to retain the aforementioned records after seven (7) years. Any electronic records/results shall be kept indefinitely i.e. as long as there is memory to store these records.

Quarterly Intercomparison of the Basic Reference and Transport Standards

1 Scope

This document covers the procedure for quarterly intercomparison of the basic reference and transport standards using the Radian RS-703A Automated Calibration System to determine the stability of the two reference standards.

2 Definition

The following definitions and acronyms pertain to this document:

<u>NIST</u>: National Institute of Standards and Technology

<u>NIST Traceable Independent Laboratory</u>: An independent standards laboratory that is able to provide documental traceability to NIST

RS-703A System: Radian RS-703A Automated Calibration System

<u>Basic Reference Standard</u>: PacifiCorp's master reference standard. PacifiCorp currently uses Radian Research, Inc.'s RD-22

<u>Transport Standard</u>: A standard sent off annually to a NIST traceable independent laboratory to provide traceability from PacifiCorp's reference standards to NIST. PacifiCorp currently uses Radian Research, Inc.'s RD-23

3 Introduction

Meter Engineering shall conduct an intercomparison of the basic reference standard against the transport standard quarterly. Conducting a quarterly intercomparison between the basic reference and transport standards will aid in determining the stability of the aforementioned reference standards. If one or both of the reference standards are found to be drifting out of calibration, appropriate action shall be taken. Typically this requires returning the drifting standard(s) to the manufacturer for inspection.

4 Tools, Materials, and Equipment

The following tools, materials, and equipment are used to perform the intercomparison tests:

- Basic reference standard (RD-22)
- Transport reference standard (RD-23)
- RS-703A system
- BNC cables
- Radian Research, Inc. potential and current cables
- Auxiliary power cables for Radian Research, Inc. reference standards

5 Procedures

Sections 5.1 to 5.3 are the procedures that pertain to intercomparison testing.

5.1 Test Setup

Follow the steps in Table 1 to set up the equipment.

Table 1 – Equipment setup

Step	Action
1	Ensure that auxiliary power is being provided to both the basic reference
	standard and transport standard.
	Note: The basic reference standard should not be disconnected or turned off
	unless deemed necessary.
2	Connect the BNC cable from channel 1 of the RS-703A data collection
	module to the output of the basic reference standard.
	B. Connect the BNC cable from channel 2 of the RS-703A data collection
	module to the output of the transport standard.
3	Connect the current leads in series from the current amplifier of the RS-703A
	to the basic reference and transport standards.
4	Connect the potential leads from the voltage amplifier of the RS-703A to the
	potential input of the basic reference standard. Jumper from the potential
	input of the basic reference standard to the transport standard.
	Note: Ensure polarity is correct. It is important to stay consistent with the
	polarity or the test results will be incorrect.
5	Select 'Watthour' display on both the basic reference standard and the
	transport standard.

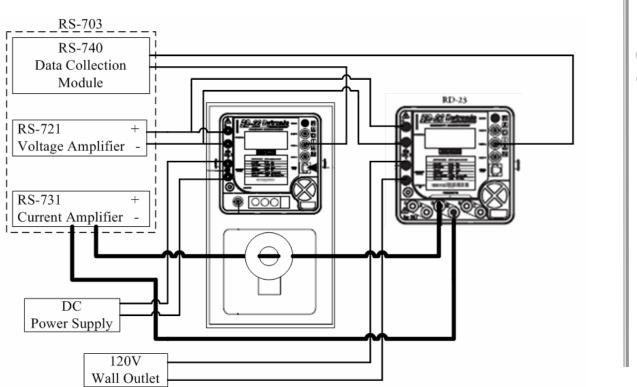


Figure 1 - Equipment setup for quarterly intercomparison



High voltage (up to 480V) is present at the terminals of the watthour standards.

5.2 Test Setup

Follow the steps in Table 2 to setup the software for an intercomparison test.

Table 2 – Selecting devices

Step	Action
1	Turn on the RS-703A system power supply with the appropriate key.
	Note: Energize the RS-703A for at least 30 minutes as suggested by
	Radian Research, Inc.
2	A. Turn the computer on.
	B. Double click on the 'RS-703A Control Program' icon located on the
	desktop.
3	On the 'Channel Table' screen, appropriately select the channel such that
	the devices under test are matched with their respective channels.
	B. Enter serial number of the devices under test accordingly.
	Note: For example, channel 1 and channel 2 should always be used for the
	basic reference standard and transport standard, respectively.
4	Make sure that the basic reference standard is used as the master reference
	standard. Do so, by making sure 'R1' on the 'Channel Table' screen is set to
	'Reference' and check the boxes based on the channels of the devices under
	test. Leave 'R2' and 'R3' as 'None'.

5.3 Performing the Test

Follow the steps in Table 3 to perform an intercomparison test.

Table 3 – Performing the test

Step	Action
1	Click on 'Open a Test' icon and select 'Whr - MOPP Cert. Points'.
	Note: A screen will pop up with the test sheet. Leave everything as is.
	There should not be any changes made to the test sheet.
2	On the test sheet, click on 'Run'. This will begin the test.
3	Upon completion of the test, verify that the percent error values for the
	basic reference and transport standards are within its worst case accuracy.
	Note: Basic reference standard worst case accuracy: ± 0.01%
	Transport standard worst case accuracy: ± 0.01%
4	Print two copies of the test results. File one of the copies in the file cabinet
	in the laboratory and place the other copy in the black tray for the meter
	engineer.

6 Records Retention

PacifiCorp shall maintain a record of all the watthour standards including certification dates, results, and the person performing the certification. These records shall be maintained for a minimum of seven (7) years as required by PacifiCorp's Record Management department. However, it is at the discretion of the Metering Assets and

Technology department to decide whether to retain the aforementioned records after seven (7) years. Any electronic records/results shall be kept indefinitely i.e. as long as there is memory to store these records.

Quarterly Certification of the Field Transfer Standard

1 Scope

This document covers the procedure for quarterly certification of the field transfer standard against the basic reference standard using the Radian RS-703A Automated Calibration System.

2 Definition

The following abbreviation pertains to this document:

<u>Basic Reference Standard</u>: PacifiCorp's master reference standard. PacifiCorp currently uses Radian Research, Inc.'s RD-22

Meter Administrator Standard: A portable watthour standard that is certified quarterly with the basic reference standard

NIST: National Institute of Standards and Technology

<u>NIST Traceable Independent Laboratory</u>: An independent standards laboratory that is able to provide documental traceability to NIST

RS-703A System: Radian RS-703A Automated Calibration System

3 Introduction

PacifiCorp shall conduct quarterly certification of its field transfer standards. The standard shall be tested against the basic reference standard. By conducting a quarterly certification will help to determine the stability of the aforementioned reference standards. If one or both of the reference standards are found to be drifting out of calibration, appropriate action shall be taken. Typically this requires returning the drifting standard(s) to the manufacturer for inspection. Conducting a quarterly test is part of PacifiCorp's NIST traceability path.

4 Tools, Materials, and Equipment

The following tools, materials, and equipment are used to perform the quarterly certification tests:

- Basic reference standard (RD-22)
- Field transfer standard (RD-21)
- BNC cables
- Radian Research, Inc. potential and current cables
- Auxiliary power cables for Radian Research, Inc. reference standards

5 Procedures

Sections 5.1 to 5.3 are the procedures that pertain to intercomparison testing.

5.1 Test Setup

Follow the steps in Table 1 to set up the equipment.

Table 1 – Equipment setup

Step	Action
1	Ensure that auxiliary power is being provided to both the basic reference
	standard and field transfer standard.
	Note: The basic reference standard should not be disconnected or turned off
	unless deemed necessary.
2	Connect the BNC cable from channel 1 of the RS-703A data collection
	module to the output of the basic reference standard.
	B. Connect the BNC cable from channel 3 of the RS-703A data collection
	module to the output of the meter administrator standard.
3	Connect the current leads in series form the current amplifier of the RS-703A
	to the basic reference and transport standards.
4	Connect the potential leads from the voltage amplifier of the RS-703A to the
	potential input of the basic reference standard. Jumper from the potential
	input of the basic reference standard to the transport standard.
	Note: Ensure polarity is correct. It is important to stay consistent with the
	polarity or the test results will be incorrect.
5	Select 'Watthour' display on both the basic reference standard and the
	meter administrator standard.

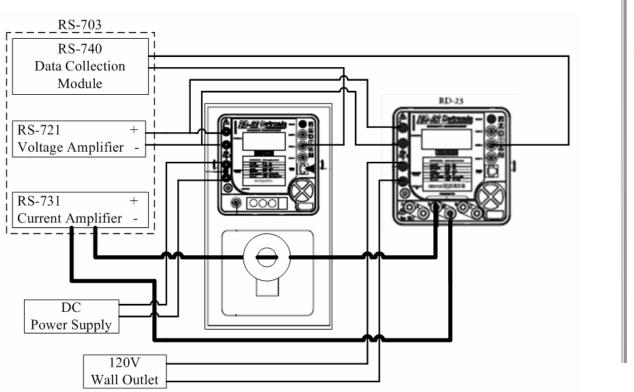


Figure 1 – Equipment setup for quarterly certification



High voltage (up to 480V) is present at the terminals of the watthour standards.

5.2 Test Setup

Follow the steps in Table 2 to setup the software for an intercomparison test.

Table 2 – Selecting devices

Step	Action
1	Turn on the RS-703A system power supply with the appropriate key.
	Note: Energize the RS-703A for at least 30 minutes as suggested by
	Radian Research, Inc.
2	A. Turn the computer on.
	B. Double click on the 'RS-703A Control Program' icon located on the
	desktop.
3	A. On the 'Channel Table' screen, appropriately select the channel such that
	the devices under test are matched with their respective channels.
	B. Enter serial number of the devices under test accordingly.
	Note: For example, channel 1 and channel 2 should always be used for the
	basic reference standard and transport standard, respectively.
4	Make sure that the basic reference standard is used as the master reference
	standard. Do so, by making sure 'R1' on the 'Channel Table' screen is set to
	'Reference' and check the boxes based on the channels of the devices under
	test. Leave 'R2' and 'R3' as 'None'.

5.3 Performing the Test

Follow the steps in Table 3 to perform an intercomparison test.

Table 3 – Performing the test

Step	Action
1	Click on 'Open a Test' icon and select 'Whr - MOPP Cert. Points'.
	Note: A screen will pop up with the test sheet. Leave everything as is.
	There should not be any changes made to the test sheet.
2	On the test sheet, click on 'Run'. This will begin the test.
3	Upon completion of the test, verify that the percent error values for the
	basic reference and transport standards are within its worst case accuracy.
	Note: Basic reference standard worst case accuracy: ± 0.01%
	Meter administrator standard worst case accuracy: ± 0.02%
4	Print two copies of the test results. File one of the copies in the file cabinet
	in the laboratory and place the other copy in the black tray for the meter
	engineer.

6 Records Retention

PacifiCorp shall maintain a record of all the watthour standards including certification dates, results, and the person performing the certification. These records shall be maintained for a minimum of seven (7) years as required by PacifiCorp's Record Management department. However, it is at the discretion of the Metering Assets and Technology department to decide whether to retain the aforementioned records after seven (7) years. Any electronic records/results shall be kept indefinitely i.e. as long as there is memory to store these records.

PacifiCorp's Watthour Standard Procedure

1 Scope

This document covers the process of providing traceability of PacifiCorp's primary watthour standard to the national watthour standard. PacifiCorp's primary watthour standard is its basic reference standard; the Radian Research, Inc. RD-22 reference standard.

2 Definitions and Abbreviations

The following definitions and abbreviations pertain to this document:

<u>Accuracy</u>: Typical closeness of a particular measurement result to the true value. This can be expressed as the largest allowable error such as a percentage or an absolute value

NIST: National Institute of Standards and Technology

<u>NIST Traceable Independent Laboratory</u>: An independent standards laboratory that is able to provide documental traceability to NIST

PPM: Parts-per-million is equal to one millionth or 0.0001%

<u>Random errors</u>: Random errors are the drifts in the system during a test that are unaccountable, or are accountable but left uncorrected, for whatever reason (i.e., random fluctuations)

Resolution: The degree that small changes in a measure can be identified

<u>Systematic errors</u>: Systematic errors are a result of unique system problems where the tests are performed. If the errors are known, they can usually be corrected

<u>Uncertainty</u>: A range of values that reflect the degree of confidence to which a measured quantity is to the absolute value. This, in general, reflects an instrument's absolute accuracy. The wider the range of values, the lower the confidence you have in the particular measurement

3 References

J. D. Ramboz, et.al., *A Calibration Service for Wattmeters and Watthour Meters*, NBS. Technical Note 1179, U.S. Government Printing Office, Washington, D.C., July 1983.

N.Michael Oldham, *A Measurement Assurance Program for Electric Energy*, NBS. Technical Note 930, U.S. Government Printing Office, Washington, D.C., 1976.

ANSI C12.1 Code for Electricity Metering

MOPP 3.1 Watthour Reference Standard

4 General

The master watthour standard is used to certify all other standards including:

- Transport standard (RD-23)
- Field transfer standards (RD-21s)
- Shop meter test boards standards
- Field standards in automatic test sets
- Field standards used with load boxes

5 Introduction

PacifiCorp's watthour reference standards are all traceable to the national watthour standard maintained by NIST.

Every year, PacifiCorp certifies its primary reference standard with a NIST traceable standard.

Figure 1 shows the traceability path from NIST to PacifiCorp's reference standards. PacifiCorp's sequential chain of traceability begins at a NIST traceable independent laboratory; in particular, Radian Research, Inc.

6 PacifiCorp's Reference Standards

6.1 Basic Reference Standard

The Radian Research RD-22 is a precision solid-state reference standard used by PacifiCorp as its basic reference standard. This standard is certified to the national standard annually. The basic reference standard test results are documented on the RS-703A system quarterly. Quarterly intercompare between the basic reference standard and the transport standard provides additional data associated with stability. The basic reference standard is certified to the national standard maintained by NIST using the test points shown in Table 1. All phase angles in Table 1 are lagging phase angles.

		Tuoto I Busic reference sumand certification points										
		Voltage & Phase Angle										
			12	20			240		277		480	
Amps	0°	60°	120°	180°	240°	300°	0°	60°	0°	60°	0°	60°
0.25												
2.5												
5												
5												
5												
15												
30												
30												
30												
50												

Table 1 – Basic reference standard certification points

6.2 Transport Standard

The Radian Research Inc., RD-23 is a precision solid state reference standard used as an engineering transport standard. This standard does not leave the facility except to be transported back to Radian Research, Inc. for annual certification and calibration (if necessary). Test points used to certify the transport standard, are shown in Table 2. The transport standard provides the traceability from PacifiCorp's reference standards to NIST. The transport standard is intercompared with the basic reference standard quarterly using the test points shown in Table 2. All phase angles in Table 2 are lagging phase angles.

		Voltage & Phase Angle										
			12	20			24	40	2	77	48	80
Amps	0°	60°	120°	180°	240°	300°	0°	60°	0°	60°	0°	60°
0.25												
2.5												
5												
5												
5												
15												
30												
30												
30												
50							·					

Table 2 – Transport reference standard certification points

6.3 Field Transfer Standard

The Radian Research, Inc. RD-21 is a solid state reference standard used to certify field watthour standards annually. Field transfer standards are certified quarterly against the basic reference standard using the test points shown in Table 3. All phase angles in Table 3 are lagging phase angles.

		Voltage & Phase Angle										
			12	20			24	40	2	77	48	80
Amps	0°	60°	120°	180°	240°	300°	0°	60°	0°	60°	0°	60°
0.25												
2.5												
5												
5												
5												
15												
30												
30												
30												
50												

Table 3 – Field transfer standard certification points

6.4 Field Standard

The Radian Research, Inc. RD-20 and RM-10 are solid state reference standards found either mounted within field automatic test boards or with portable load boxes. Portable standards are certified annually against the field transfer standard using the test points shown in Table 4. All phase angles in Table 4 are lagging phase angles.

	1:	20	24	40	2	77	4	80
Amps	0°	60°	0°	60°	0°	60°	0°	60°
0.25								
0.5								
1.5								
2.5								
3								
5								
15								
30								
50								

Table 4 – Field standard certification points

6.5 Automated Calibration System

The Radian 703A system is a computer-operated calibration system that has the ability to test several solid state standards simultaneously, but only seven channels are available of its sixteen channels. This system provides an automated method to document the master standard certification, transport standard calibration, and transport standard certification. The 703A system is certified monthly to the Company's basic reference standard.

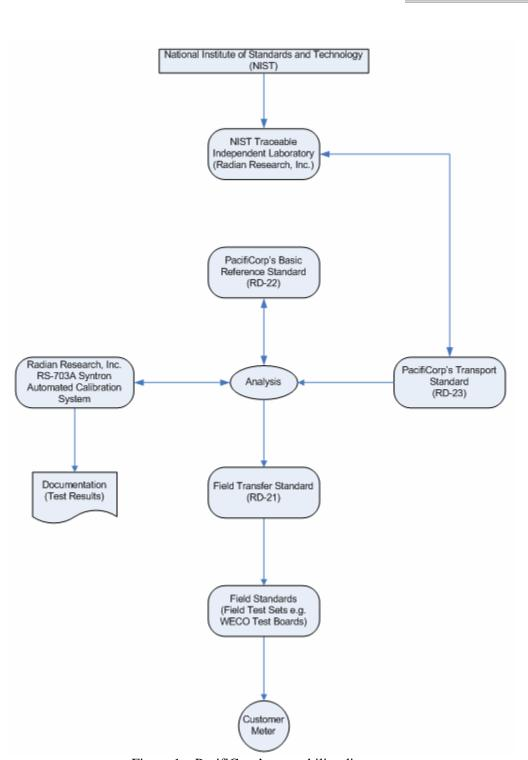


Figure 1 – PacifiCorp's traceability diagram

7 NIST Certification Process

7.1 Meter Engineer's Responsibility

The meter engineer shall monitor trends of the quarterly and annual certifications and recommend corrective action as needed. The meter engineer shall also ensure NIST traceability of PacifiCorp's reference standards.

Table 5 describes the process of annual NIST certification.

Table 5 – NIST certification process

Step	Description
1	The NIST traceable independent laboratory certifies its basic reference
	standards to the national watthour standard maintained by NIST to an
	uncertainty of 0.003% (30 PPM).
2	The NIST traceable independent laboratory certifies PacifiCorp's transport
	standard against its basic reference standards to an uncertainty of 0.003%
	(30 PPM) annually.
3	The NIST traceable independent laboratory returns PacifiCorp's transport
	standard to PacifiCorp.
4	Upon return of the transport standard, the transport standard is verified
	against PacifiCorp's basic reference standard to an accuracy of 0.01%
	(100 PPM) using the test points shown in Table 6 and utilizing the
	RS-703A system.
5	At the completion of the test, PacifiCorp compares its results with the results
	from the NIST traceable independent laboratory. In doing so an accuracy
	crosscheck is completed and establishes traceability to the national watthour
	standard maintained by NIST.
6	The field transfer standards are certified quarterly to an accuracy of 0.02%
	(200 PPM) using the test points shown in Table 6 and utilizing the RS-703A
	system.
7	The field transfer standards are used to certify field standards found in
	automated test boards e.g. WECO test boards, to an accuracy of 0.04% (400
	PPM) or 0.05% (500 PPM) depending on the reference standard found in these
	test boards.
8	Metermen test the accuracy of the customer's meter using their
	automated test boards and can be assured that the customer's meter is
	accurate to 0.1% (1000 PPM) or better.

	Voltage & Phase Angle											
			12	20			2	40	2	77	48	80
Amps	0°	60°	120°	180°	240°	300°	0°	60°	0°	60°	0°	60°
0.25												
2.5												
5												
5												
5												
15												
30												
30		·										
30												
50												

Table 6 – Certification test points (All phase angles are lagging phase angles)

8 Records Retention

PacifiCorp shall maintain a record of all the watthour standards including certification dates, results, and the person performing the certification. These records shall be maintained for a minimum of seven (7) years as required by PacifiCorp's Record Management department. However, it is at the discretion of the Metering Assets and Technology department to decide whether to retain the aforementioned records after seven (7) years. Any electronic records/results shall be kept indefinitely i.e. as long as there is memory to store these records.

8.1 Basic Reference Standard

Two copies of the test results from the basic reference standard certification shall be retained. One copy of the test results shall be filed in the designated filing cabinet located near the RS-703 system. The second copy shall be for the meter engineer of whom shall track the stability of the reference standard and advise appropriate action should the basic reference standard drift out of calibration.

8.2 Transport Standard

Two copies of the test results from the annual transport standard verification shall be retained. One copy of the test results shall be filed in the designated filing cabinet located near the RS-703 system. The second copy shall be for the meter engineer of whom shall track the stability of the reference standard and advise appropriate action should the transport standard drift out of calibration. Annual certification of the transport standard shall be done by Radian Research, Inc. where upon return of the transport standard a report of the test results will be provided. This report shall be maintained by the meter engineer.

8.3 Field Transfer Standards

Two copies of the test results from the quarterly certification of the field transfer standard shall be retained. One copy of the test results shall be filed in the designated filing cabinet located near the RS-703 system. The second copy shall be for the meter engineer of whom shall track the stability of the reference standard and advise appropriate action should the basic reference standard drift out of calibration.

8.4 Field Standards

Test records of the certification of field standards shall be sent to the meter administrator based on service territory location. Those states serviced by Pacific Power will send an electronic copy of their test records to Pacific Power's designated meter administrator. Those states serviced by Rocky Mountain Power will send an electronic copy of their test records to Rocky Mountain Power's designated meter administrator. A specific format shall be used when saving the test results upon completion of a field standard certification shown in Figure 2.




Figure 2 – WECO certification test result file name format

It is the responsibility of the meter administrator to save all electronic test records sent via e-mail to the J: drive located in this directory:

 $\label{lem:condition} J:\Groups\Metering\Administrators - Field\ Support\Administrators\Reports-Weco+Weco\ Certifications$

In this directory, the meter administrator shall place the test results in the appropriate folder based on the year tested, the service territory i.e. Pacific Power or Rocky Mountain Power and district e.g. Portland.

Meter Accuracy Adjustment Limits and Retirement Criteria

1 Scope

This document and its subsections specify the PacifiCorp policy for accuracy adjustment limits allowable for in-service meters tested in the field and additional meter retirement criteria. It specifies procedures for meters that are not within allowable accuracy limits, including limited meter retirement criteria. The policy explains when to adjust meters, when to retire meters, and when meters meet company standards (detailed retirement procedures are given in MOPP 9 *Metering Equipment Failures, Warrenties, and Retirement*). The limits specified herein meet or exceed the requirements of the Public Utility Commission, Public Service Commission, and Washington Utilities and Transportation Commission.

The policy presented in this document applies generally to all meter types and further instructions regarding specific meter types are given in the subsections which follow this document. Specifically, subsections addressing single-phase electro-mechanical, single- and three-phase solid-state, and three-phase electro-mechanical and hybrid meters are provided.

2 Meter Accuracy Testing – General Information

2.1 Types of Meter Tests

There are four standard meter tests used to measure meter accuracy. These tests are described below. The tests which apply to a specific meter type and which should be performed when measuring its accuracy along with the number of disc revolutions or test pulses that should be used for each test are given in the appropriate subsections of this document.

2.1.1 Series Full Load (Watthour)

The series full load meter test measures the accuracy of the percent registration of the meter when its metered voltage and test amps, as specified on the meter nameplate, are applied to all of its elements simultaneously. This meter test is designated by %FL.

2.1.2 Series Light Load (Watthour)

The series light load meter test measures the accuracy of the percent registration of the meter when its metered voltage and ten percent of its test amps, as specified on the meter nameplate, are applied to all of its elements simultaneously. This meter test is designated by %LL.

2.1.3 Series Power Factor (Watthour)

The series power factor meter test measures the accuracy of the percent registration of the meter when its metered voltage and test amps, as specified on the meter nameplate, are applied to all of its elements simultaneously, with the current lagging the voltage by 60 degrees. This meter test is designated by %PF.

2.1.4 Single-Element Full Load (Watthour)

The single-element full load meter test measures the accuracy of the percent registration of the meter's individual elements when its metered voltage and test amps, as specified on the meter nameplate, are applied to only one of its elements. This meter test is designated by A-FL, B-FL, or C-FL corresponding to the element which was tested.

2.2 Meter Cover Removal

All in-service meter tests should be performed without removing the meter cover unless the test cannot be performed without removing the cover – for example, if the photo pick-up is unable to read the disk of an electro-mechanical meter accurately because of a dirty cover, or if the cover must be removed to place a solid-state meter in test mode.

2.3 Number of Runs

Only one complete test run is required for each meter test. For adjustable meters, if the meter requires calibration, additional tests or runs will be performed after any adjustments are made to verify that the results were satisfactory.

2.4 Photo Pick-Up

Standard procedure for meter testing includes using the photo pick-up to count disk revolutions or test pulses of the meter. The photo pick-up automates the test, is more accurate than manual methods, and establishes higher customer confidence in the tests.

2.5 Leveling the Test Board

Before performing any accuracy tests on electro-mechanical or hybrid meters, ensure that the test board is as level as possible. This is especially important to remember when using a test board which is mounted in a company vehicle as any inclination can strongly influence the results of the tests. This is especially true of the results of light load tests.

3 Meter Removal Criteria and Accuracy Adjustment Limits

The purpose of this section is to prescribe meter removal criteria for meters being used or to be used for the revenue metering of electric energy and to outline procedures that will reasonably assure compliance with the requirements of this section.

3.1 General Requirements

No meter shall be placed in service, or be allowed to remain in service, that:

- 1) Has an incorrect register constant, watthour constant, gear ratio, or dial train
- 2) Is mechanically, electrically, electronically, or otherwise defective
- 3) Is incorrectly connected, installed, or applied
- 4) Tests outside the accuracy limits in the applicable subsection of this document
- 5) Is on a meter retirement list
- 6) Is a potential safety hazard

Meters meeting the criteria for removal from service shall be identified during normal field visits. This document does not authorize field visits for the specific purpose of identifying meters that meet the removal criteria; metermen shall not make field visits specifically for this purpose.

If a meter is on the annual test schedule and meets any of the removal criteria above, an as-found test shall be performed, and then the meter shall be removed from service. All other meters that meet any of the non-accuracy-related criteria above shall be removed from service without performing an as-found test. If any meter which is still under warranty is removed from service, it shall be returned directly to the manufacturer or to the Meter Test Facility (MTF).

Whenever a meter is retired, it is important to reference a valid retirement code for entry into CSS. The <u>Meter Retirement Form</u> in Appendix C of the MOPP can be used in the process and already includes a list of retirement codes. An example of it is shown in Figure 1.

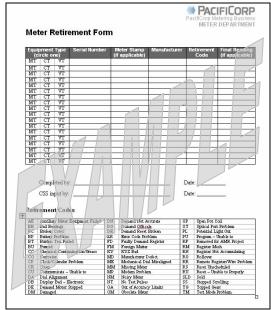


Figure 1 – Example Meter Retirement Form

3.2 Accuracy Limits

The subsections of this document outline the test types that should be performed for each meter type and the actions that should be performed based on the accuracy of the meter's percent registration for each test. The specified errors in percent registration apply to the results of each test individually. In no case do they refer to the average error or any other combination of the results of two separate tests.

3.3 Meter Equipment Retirement Code (MERC)

Every meter will be assigned a Meter Equipment Retirement Code (MERC). Meters will no longer be retired based on their MERC codes.

4 High or Low Bill Complaint Meters

All tests generated and requested by customer service for high or low bill complaints shall be performed, even if the meter meets one or more of the removal criteria specified in section 3.1.

The accuracy of a high or low bill complaint meter shall not be adjusted. If the error is within +/- 2% for both the full load and light load test, it shall remain in service even if the meter meets one or more of the removal criteria in this policy. Any high or low bill complaint meter whose error is greater than +/-2% for the full load or light load tests should be removed from service.

A high or low bill complaint meter may be removed immediately from service if it is a potential safety hazard.

In the event that a high bill complaint meter is immediately removed from service, the meter must be kept and tagged in the local shop until the customer service representative has resolved the situation with the customer or for one year.

Table 1 – Accuracy Limits for High or Low Bill Complaint Meters

Meter Type	Meter Accuracy Limits						
wieter rype	%FL	%LL					
All meters	±2.0%	±2.0%					

Single-Phase, Electro-Mechanical and Hybrid Meter Accuracy Limits

1 Scope

This section describes the allowable accuracy limits for direct connect, single-phase including network (apartment type), electro-mechanical and hybrid meters. The policies herein explain when to retire meters, and when meters meet company standards based on percent registration.

2 References

MOPP 7.2 Meter Accuracy Adjustment Limits and Retirement Criteria

All meters referenced in this document refer to only direct connect, kWh only, single-phase including network (apartment type), electro-mechanical and hybrid meters.

3 Tests to Be Performed

Only two tests are required to assess the accuracy of this meter type: series full load (%FL) and series light load (%LL). Both tests should be performed using one disc revolution whenever meters of this type are tested.

4 Meter Removal Criteria and Accuracy Adjustment Limits

The purpose of this section is to prescribe limits of accuracy and meter removal criteria for this meter type and to outline procedures that will reasonably assure compliance with the requirements of this section. The general requirements given in section 3.1 of MOPP 7.2 should be observed along with the instructions regarding meter accuracy in the section below.

4.1 Accuracy Limits

Table 1 below summarizes the possible percent registration values and corresponding actions that should be taken for this meter type. The specified errors in percent registration apply to both the %FL and %LL results individually. They do not refer to the average error of the two tests.

Table 1 – Single-phase, electro-mechanical and hybrid meter test accuracy limits

Meter Error		Action to be Taken	
%FL	%LL	Action to be Taken	
within ±1%	within ±1%	Do not adjust. Leave in service.	
greater than ±1%	greater than ±1%	Do not adjust. Remove from service.	

5 AMR Designated Area Meters

Any non-AMR meter removed from its socket in an AMR designated area shall be replaced with an AMR meter. The requirements given section 4 of MOPP 7.2 shall be observed for high or low bill complaint meters.

5.1 Disconnect Services

Any non-AMR meter in an AMR designated area that is removed from its socket for disconnect purposes shall be reinstalled. The original meter is needed to keep track of the disconnected service. When the site is visited for reconnection, the meter shall be replaced with an AMR meter.

5.2 AMR Designated Areas

Listed below is a table of AMR designated areas.

Table 2 – Designated AMR areas.

Tuelo 2 Designated i Invite arous.		
Plant No.	Area	
5300	Meter Test Facility	
5160	Metro Hub – Salt Lake City	
2220	Metro Salt Lake City	
2210	Ogden	
2215	Layton	
2230	Jordan Valley	
2235	Park City	
2240	Tooele	
2405	American Fork	
2410	Santaquin	

Single-Phase, Solid-State Meter Accuracy Limits

1 Scope

This section describes the allowable accuracy limits for single-phase, solid-state meters. The policies presented herein address both self-contained and instrument-rated meters and explain when to retire meters and when meters meet company standards based on percent registration.

2 Tests to Be Performed

For this meter type, a series full and light load test should be performed whenever the meter is tested. It is not necessary to perform a power factor test for this meter type.

3 Accuracy Limits and Meter Removal Criteria

The purpose of this section is to prescribe limits of accuracy and meter removal criteria for this meter type and to outline procedures that will reasonably assure compliance with the requirements of this section. The general requirements given in section 3.1 of MOPP 7.2 *Meter Accuracy Adjustment Limits and Retirement Criteria* should be observed along with the instructions regarding meter accuracy in the section below.

3.1 Accuracy Limits

Table 1 below summarizes the allowable error in percent registration for each test by meter type. Since meters of this type are not adjustable, any one which tests outside of these limits should be removed from service. For full and light load tests, specified percent errors do not refer to the average error of the two tests. In all cases, the specified errors in percent registration apply to the result of each test individually.

Table 1 – Single-phase, solid-state meter test accuracy limits (except Washington)

	Allowable Percent Error by Test Type		
Meter Type	%FL	%LL	%PF
0.2 Accuracy Class — Example: KV(2), ALPHA(+)	±0.5	±1.0	NA
0.5 Accuracy Class — Example: Centron	±0.5	±1.0	NA

Table 2 – Single-phase, solid-state meter test accuracy limits (Washington only)

	Allowable P	ercent Error b	y Test Type
Meter Type	%FL	%LL	%PF
0.2 Accuracy Class — Example: KV(2), ALPHA(+)	±0.5	±0.5	NA
0.5 Accuracy Class — Example: Centron	±0.5	±0.5	NA

Three-Phase, Solid-State Meter Accuracy Limits

1 Scope

This section describes the allowable accuracy limits for three-phase, solid-state meters. The policies presented herein address both self-contained and instrument-rated meters and explain when to retire meters, and when meters meet company standards based on percent registration. High end solid state meters are excluded from this standard.

2 Tests to Be Performed

2.1 Self-Contained, Three-Phase, Solid-State Meters

For this meter type, a series full load, light load, and power factor test should be performed whenever the meter is tested. It is not necessary to perform single-element tests for this meter type unless a problem with an element is suspected.

2.2 Instrument-Rated, Three-Phase, Solid-State Meters

For this meter type, a series full load, light load, and power factor test should be performed along with a single-element full load test for each of the meter's elements whenever the meter is tested.

3 Accuracy Limits and Meter Removal Criteria

The purpose of this section is to prescribe limits of accuracy and meter removal criteria for this meter type and to outline procedures that will reasonably assure compliance with the requirements of this section. The general requirements given in section 3.1 of MOPP 7.2 *Meter Accuracy Adjustment Limits and Retirement Criteria* should be observed along with the instructions regarding meter accuracy in the section below.

3.1 Accuracy Limits

Table 1 below summarizes the allowable error in percent registration for each test by meter type. Since meters of this type are not adjustable, any one which tests outside of these limits should be removed from service. For full and light load tests, specified percent errors do not refer to the average error of the two tests. In all cases, the specified errors in percent registration apply to the result of each test individually. Allowable error in percent registration for Washington is $\pm 0.5\%$ for all solid state meter tests.

Table 1 – Three-phase, solid-state meter test accuracy limits (except Washington)

	Allowable Percent Error by Test Type					
Meter Type	%FL	%LL	%PF	A-FL	B-FL	C-FL
Self-Contained	±0.5	±1.0	±1.0	NA	NA	NA
Instrument-Rated	±0.5	±1.0	±1.0	±1.0	±1.0	±1.0

Three-Phase, Electro-Mechanical and Hybrid Meter Accuracy Limits

1 Scope

This section describes the allowable accuracy limits for three-phase, electro-mechanical and hybrid meters. The policies presented herein address both self-contained and instrument-rated meters and explain when to retire meters, and when meters meet company standards based on percent registration and age of the meter.

2 Tests to Be Performed

For both self-contained and instrument-rated meters of this type, a series full load, light load, and power factor test should be performed along with a single-element full load test for each of the meter's elements whenever the meter is tested.

3 Accuracy Limits and Meter Removal Criteria

The purpose of this section is to prescribe limits of accuracy and meter removal criteria for these meter types and to outline procedures that will reasonably assure compliance with the requirements of this section. The general requirements given in section 3.1 of MOPP 7.2 *Meter Accuracy Adjustment Limits and Retirement Criteria* should be observed along with the instructions regarding meter accuracy in the section below.

3.1 Accuracy Limits

Table 1 below summarizes the allowable error in percent registration for each test by meter type. Table 2 then describes the actions that should be taken based on the test results. For full and light load tests, specified percent errors do not refer to the average error of the two tests. In all cases, the specified errors in percent registration apply to the result of each test individually.

Table 1 – Action chart by meter age and test results

Tueste 1 11011011 Chart of motor ago and test 1050115				
Meter Type	Meter Error	Action to be Taken		
Self Contained	Any test less than +/-1.0%	Do not adjust. Leave in service.		
Sen Contained	Any test greater than +/-1.0%	Do not adjust. Remove from service.		
Instrument Rated	Remove from service.			

Meter Testing

1 Scope

This document establishes PacifiCorp company standards for testing of new and used meters.

2 General

The list below summarizes PacifiCorp's standard meter testing requirements for new and used meters. These requirements are the minimum and do not cover any other procedural testing deemed necessary by local management.

2.1 New Meters

The testing requirements for new meters shall include the following:

Certified test data: Manufacturers shall provide certified test data for all new

meters purchased by PacifiCorp.

Instrument-rated meters: All new instrument-rated meters shall be tested by

PacifiCorp before or within the 90 day installation check-

back period.

Self-contained meters: Samples of new self-contained meters shipped to

PacifiCorp shall be scheduled for testing.

2.2 Used Meters

The testing requirements for used meters shall include the following:

In-service meters: All in-service meters that were scheduled to be tested as

part of the annual metering test program shall be tested.

Obsolete meters: Obsolete meters that are on the annual meter test program

shall be tested before removal from service for retirement.

All other obsolete meters shall not be tested before

retirement.

Return-to-service meters: A meter that has been removed from one service address

shall be tested before it is installed at another service address. Meters that are re-assigned from one account to another account at the same service address need not be

tested.

In-Service Meter Test Program

1 Scope

The purpose of this document is to establish an annual in-service test program for all PacifiCorp owned revenue watt-hour meters in order to meet company requirements and to conform to the state regulatory agencies' approved use of the American National Standards Institute (ANSI) standard C12.1 guidelines.

2 Program Purpose

The annual in-service meter performance test program provides meter plant performance data for a year-end statistical analysis to insure that metering accuracy standards are being maintained throughout the service life of meters.

3 Test Program

The annual in-service test program is divided into two categories: statistical sampling tests, and periodic interval tests. Meters are assigned to one of the two testing categories based on the billing multiplier as provided by the company's Customer Service System (CSS).

- All in-service meters with a meter multiplier of 40 or less fall into the statistical sampling test category.
- All in-service meters with meter multiplier greater than 40 fall into the periodic interval test category.

3.1 Scheduling

The meters to be tested for the annual tests shall be selected and scheduled for testing in January each year. All metering test data for the previous year shall be entered before January 1st.

4 Statistical Sampling Tests

The PacifiCorp statistical sampling in-service test program is based on ANSI/ASQC standard Z1.9 *Sampling Procedures and Tables for Inspection by Variables for Percent Nonconforming*.

The sample size and meters to be tested shall be determined by the following procedure:

- 1) Each category of meters shall be divided into homogeneous groups by manufacturers' models, with sub-groupings determined by significant manufacturing design changes.
- 2) The population of each homogeneous group shall be determined.

- 3) The sample size to be tested for each homogeneous group shall be selected from the ANSI/ASQC Z1.9 table. The sample size is based on the population of the homogeneous group.
- 4) Each meter in the sample shall be drawn at random; that is, each meter in a homogeneous group must have an equal chance to be selected.

5 Periodic Interval Tests

Periodic testing provides a fixed interval of two, eight and sixteen years between tests. To select meters for periodic testing, the following interval schedule shall be used:

Table 1 – Interval schedule for testing

Meter Multiplier	Test Interval
Greater than 600	2 years
80-600	8 years
>40 and less than 80	16 years

- 1) Count the total number of meters in the periodic testing category that have meter multipliers as shown in the above table.
- 2) Divide each total by the periodic time interval indicated. The result is the number of meters which will be scheduled for testing that year. Scheduling this number of meters results in a fairly constant test count each year.
- 3) To determine which meters in each group should be tested, schedule meters without test dates first and then those meters with the oldest test dates next until the number of meters found for each group in the previous step is reached.

6 Analysis

After the end of each calendar year, the meter test data and as-found condition codes (AFCC) shall be analyzed and recommendations shall be made regarding ANSI/ASQC Z1.9 failed meter models and to models with excessive AFCC counts in critical categories. Models that may need to be placed on the retirement list shall be determined.

Meter Retirement List

1 Scope

This document summarizes PacifiCorp's company policy concerning meters which should be retired according to meter type. It does not include retirement criteria based on meter accuracy test results. Refer to MOPP 7.2 *Meter Accuracy Adjustment Limits and Retirement Criteria* for information pertaining to retirement criteria based on meter accuracy.

2 General Policy

Meters with the following characteristics are considered obsolete and should be retired.

- Meters with jewel bearings.
- Mechanical demand meters.
- Thermal demand meters.
- A-base meters which have been removed from service.
- Meters with any manufacturing or design defect which causes inaccuracy in a significant percentage of the meter type.
- Any meter type which no longer has software support.
- Any meter with an "OBS" MERC (Meter Equipment Retirement Code)

3 Meter Retirement List

Table 1 below summarizes the meter types that should be retired according to the characteristics described above.

Table 1 – Meters to be retired by model and register type

Madal	Model Projects to be retired by model and register type		
Model	Register	Action	Notes
J3S	MECH KWH	Retire	
J5S	IMS-I200	Retire	Hexagram
P30	MECH KWH	Retire	
PW	MECH KWH	Retire	
All	DE-5	Retire	Mechanical Demand
All	ST-D101	Retire if reprogramming is required	
EV	ALL	Retire	Failed Sample Test
All	ST-MT100	Retire if reprogramming is required	
All	CTR-101	Retire if reprogramming is required	
All	CTR-102	Retire if reprogramming is required	
MQS	MECH KWH	Retire	Jewel Bearing
CS	MECH KWH	Retire	Jewel Bearing
D2S	MECH KWH	Retire	Jewel Bearing
D5S	All	Retire	Failed Sample Test
Poly-Phase D2	MECH KWH	Retire	Jewel Bearing
All	EMF-2110	Retire if reprogramming is required	
All	EMF-2430	Retire if reprogramming is required	

Model	Register	Action	Notes
All	MARK III	Retire	Mechanical Demand
MS	PDR	Retire if reprogramming is required	
MS	DDMS	Retire if reprogramming is required	
MS	DTMS	Retire if reprogramming is required	
MT	PDR	Retire if reprogramming is required	
All	T-90	Retire if reprogramming is required	
All	TM-81	Retire if reprogramming is required	
All	TM-91	Retire if reprogramming is required	
All	TMR-900	Retire if reprogramming is required	
All	TMR-92	Retire if reprogramming is required	
I	MECH KWH	Retire	Jewel Bearing
I-16-S	MECH KWH	Retire	Jewel Bearing
I-30-S	MECH KWH	Retire	Jewel Bearing
All	M-90	Retire if reprogramming is required	
V-2	MECH KWH	Retire	Jewel Bearing
V-3	MECH KWH	Retire	Jewel Bearing
V-4	MECH KWH	Retire	Jewel Bearing
V-5	MECH KWH	Retire	Jewel Bearing
V-6	MECH KWH	Retire	Jewel Bearing
V-9	MECH KWH	Retire	Jewel Bearing
All	M-30	Retire	Mechanical Demand
All	M-50	Retire	Mechanical Demand
All	M-60	Retire	Mechanical Demand

Retirement Policy: Failed Statistical Sampling Test Program Meters

1 Scope

This document provides PacifiCorp's policy and the method used to determine if a meter group or sub group should be retired based on the analysis of the annual in-service statistical sampling test data for revenue meters. This policy also establishes the procedure to be followed if a homogeneous meter group fails to meet the acceptable accuracy performance criteria.

2 References

ANSI C12.1, Method 1, Code for Electricity Metering

ANSI Z1.9, Sampling Procedures and Tables for Inspection by Variables for Percent Non-Conforming (ASQC)

MOPP 7.2 Meter Accuracy Adjustment Limits and Retirement Criteria

MOPP 7.4 In-Service Meter Test Program

3 Definitions

<u>Weighted average</u>: Four times the percent accuracy at full load plus one times the percent accuracy at light load divided by 5. (Wt avg = (4FL+LL)/5).

4 Purpose

The purpose of a retirement policy is to provide a proactive program to maintain the meter plant within an acceptable level of accuracy and maintainability as mandated by state laws, rules and policies.

5 General

The company conducts an annual in-service statistical sampling test program for revenue meters as detailed in MOPP 7.4 *In-Service Meter Test Program*. Individual state rules or utility commission policies may have more stringent meter evaluation and retirement requirements than what are outlined herein. The company will base any retirement program on the analysis of the sampling test data in order to insure the meters are operating with an acceptable degree of accuracy throughout their service life.

6 Retirement Constraints

All failed meter group retirements are subject to the following constraints:

- 1) The retirements of meters are to be under a company-approved plan. The plan will include a budgeting requirement estimate and implementation program. The meters are to be retired as scheduled in the company-approved implementation program.
- 2) All meters that meet the retirement criteria and are under warranty shall be returned to the manufacturer.

7 Scheduled Test

If a meter is to be tested as part of the scheduled statistical sampling test program and the meter is on the company meter retirement list, it shall be tested first then retired.

8 Customer Requested Meter Test

If a meter is to be tested as a result of a customer request for meter test, and the meter is on the company meter retirement list, it shall be tested first, then the retirement procedure contained in MOPP 7.2 Meter Accuracy Adjustment Limits and Retirement Criteria should be followed.

9 Meter Site Visit

If a meter site is being visited for any reason other than for a scheduled test or customer requested test, and the meter is on the company meter retirement list, it shall be removed from service and retired without testing.

Remove from service any meter that may be a potential hazard to personnel or equipment.

10 Standards Used to Determine Sampling Quantities and Acceptable Performance

ANSI Z1.9 Part II, *Double Specification Limit, Paragraph B 12.1.1;* Acceptable Quality Level (AQL) of 2.5%, inspection level of GII shall be used to determine sampling quantities and acceptability criteria for the meter statistical sample testing program.

The weighted average values (Method 1 of *ANSI C12.1*) shall be used in the sampling analysis to determine whether the meter group exceeds the threshold criteria. Only meters with a weighted average percent registration between 95% and 105% are included in the analysis. A meter with registration accuracy performance beyond 5% normally results from either physical damage or an abnormal electrical experience.

11 Failed Sample Test Retirement Program Procedures

If a meter group exceeds the Threshold Criteria, the following procedure will be implemented:

- The company will establish a focused performance evaluation on the meter model and any subgroups of the failed homogeneous meter group. The annual sample-testing program, scheduled before the failure was identified, will be completed. Accuracy trend analysis and evaluation on the failed group and identified subgroups will be re-evaluated. An evaluation of design and/or manufacture deficiencies will be performed on the failed meter group and identifiable subgroups.
- If, for the second consecutive year, the meter group exceeds the threshold criterion, the meter group or identified subgroup will be declared obsolete. The sample-testing program for the obsolete meter group already scheduled will be completed.
- The company will implement a retirement program for the identified obsolete meter group. The obsolete meter group retirement program will be based upon relevant state rules or utility commission approved policies. If no applicable state rules or policies exist, the obsolete meter group retirement program will be based upon accuracy trends, meter group size, risk to customers, and economic impact on the company and work force considerations. However, no obsolete meter group will be allowed to remain in service longer than twelve (12) years from the date it was declared obsolete.
- Annual random sample testing of the obsolete meter group will normally continue until all meters have been removed from service. The company will analyze the data annually to determine if the obsolete meter retirement program requires modification.

Retirement Policy: High Maintenance Meters

1 Scope

This document provides PacifiCorp's policy and the method used to determine if an identified group of meters should be retired based upon either an unacceptable failure rate due to normal use or excessively difficult or expensive maintenance costs. This policy also establishes the procedure to be followed to institute a high maintenance meter retirement program exclusive of any replacement program mandated by utility commission agreement.

2 References

MOPP 7.2 Meter Accuracy Adjustment Limits and Retirement Criteria

3 Purpose

The purpose of a retirement policy is to provide a proactive program to maintain the meter plant within an acceptable level of accuracy and maintainability as mandated by state laws, rules and policies.

4 Definitions

<u>High maintenance meter group</u>: An identified group of meters, produced by one or more manufacturers, which are failing at an unacceptable rate due to normal use. In addition, meters that were manufactured using now considered obsolete technology, which, in the determination of the company, is excessively difficult and expensive to maintain.

5 General

The company will base any retirement program for high maintenance meters on the analysis of field data and experience in addition to manufacturer advisories in order to insure the meters are operating with an acceptable degree of accuracy and maintainability throughout their service life.

6 Retirement Constraints

All high maintenance meter group retirements are subject to the following constraints:

- 1) The retirements of meters are to be under a company-approved plan. The plan will include a budgeting requirement estimate and implementation program. The meters are to be retired as scheduled in the company approved implementation program.
- 2) All meters that meet the retirement criteria and are under warranty shall be returned to the manufacturer.

7 Scheduled Test

If a meter is to be tested as part of the scheduled statistical sampling test program and the meter is on the company meter retirement list, it shall be tested first then retired.

8 Customer Requested Meter Test

If a meter is to be tested as a result of a customer request for meter test, and the meter is on the company meter retirement list, it shall be tested first, then the retirement procedure contained in MOPP 7.2 *Meter Accuracy Adjustment Limits and Retirement Criteria* is to be followed.

9 Meter Site Visit

If a meter site is visited for any reason other than for a scheduled test or customer requested test, and the meter is on the company meter retirement list, it shall be removed from service and retired without testing.

Remove from service any meter that may be a potential hazard to personnel or equipment.

10 High Maintenance Meter Analysis

Meter Engineering shall evaluate annually the results from the annual statistical sample and periodic test programs, meters classified as uniquely defective, manufacturers' advisory announcements, and company field reports to determine if any meter group, model or subgroups qualify as a high maintenance meter group.

The evaluation will recognize meters with design or manufacturing deficiencies that demonstrate an excessive number of premature failures, or defects that lead eventually to accuracy problems or meters that are developing a history of poor performance. High maintenance meter groups may not necessarily fail the acceptability criteria of the statistical sample-testing program but their frequency of problems or maintenance requirements are excessively high.

11 High Maintenance Meter Retirement Procedure

An identified high maintenance meter group will be removed from service under an approved

company mandated retirement program. The retirement program will be based upon state regulatory requirements, failure types, failure rates, group quantity, risk to customers, corporate economic impact and work force considerations.

Annual random statistical sample testing of the high maintenance meter group will normally continue until all of the meters have been removed from service. The company will analyze the scheduled test data as well as conduct ongoing failure and maintenance evaluations annually to determine if the retirement program requires modification.

Retirement Policy: Special Problem Meters

1 Scope

This document provides PacifiCorp's policy and the method used to determine if an identified group of meters should be retired based upon either an unacceptable failure rate due to manufacturer defects or excessively expensive to track, test, analyze and maintain. This policy also establishes the procedure to be followed to institute a special problem meter retirement program exclusive of any replacement program mandated by utility commission agreement.

2 References

MOPP 7.2 Meter Accuracy Adjustment Limits and Retirement Criteria

3 Purpose

The purpose of a retirement policy is to provide a proactive program to maintain the meter plant within an acceptable level of accuracy and maintainability as mandated by state laws, rules and policies.

5 Definitions

<u>Special problem meter group</u>: An identified group or subgroup of meters, from a single manufacturer, which suffers premature failures due to manufacturer defects. Also included are meter groups of less than 100, manufactured more than 40 years ago, which, in the determination of the company, are excessively expensive to track, test, analyze and maintain.

6 General

The company will base any retirement program for special problem meters on the analysis of field data and experience, in addition to manufacturer advisories, in order to insure the meters are operating with an acceptable degree of accuracy and maintainability throughout their service life.

7 Retirement Constraints

All special problem meter group retirements are subject to the following constraints:

- 1) The retirements of meters are to be under a company-approved plan. The plan will include a budgeting requirement estimate and implementation program. The meters are to be retired as scheduled in the company approved implementation program.
- 2) All meters that meet the retirement criteria and are under warranty shall be returned to the manufacturer.

8 Scheduled Test

If a meter is to be tested as part of the scheduled statistical sampling test program and the meter is on the company meter retirement list, it shall be tested first then retired.

9 Customer Requested Meter Test

If a meter is to be tested as a result of a customer request for meter test, and the meter is on the company meter retirement list, it shall be tested first, then the retirement procedure contained in MOPP 7.2 is to be followed.

10 Meter Site Visit

If a meter site is visited for any reason other than for a scheduled test or customer requested test, and the meter is on the company meter retirement list, it shall be removed from service and retired without testing.

Remove from service any meter that may be a potential hazard to personnel or equipment.

11 Special Problem Meter Analysis

Meter Engineering shall evaluate annually the results from the annual statistical sample and periodic test programs, meters classified as uniquely defective, manufacturers' advisory announcements, and company field reports to determine if any meter group, model or subgroup qualifies as a special problem meter group.

The evaluation will recognize meters with design or manufacturing deficiencies that demonstrate premature failures, or defects that lead eventually to accuracy problems or meters that are developing a history of poor performance. The special problem meter group may not necessarily fail the acceptability criteria of the statistical sample-testing program, but their frequency of problems or maintenance requirements are excessively high.

12 Special Problem Meter Retirement Procedure

An identified special problem meter group will be removed from service under an approved

company mandated retirement program. The retirement program will be based upon state regulatory requirements, failure types, failure rates, group quantity, risk to customers, corporate economic impact and work force considerations.

Annual random statistical sample testing of the special problem meter group will normally continue until all of the meters have been removed from service. The company will analyze the scheduled test data as well as conduct ongoing failure and maintenance evaluations annually to determine if the retirement program requires modification.

Retirement Plan: Jewel Bearing Meters

1 Scope

This implementation plan documents PacifiCorp's program for retiring jewel bearing meters.

2 References

MOPP 7.2 Meter Accuracy Adjustment Limits and Retirement Criteria

MOPP 7.3 Meter Testing

MOPP 9.3.1 Meter Retirement List

MOPP 9.3.3 Retirement Policy: Failed Statistical Sampling Test Program Meters

MOPP 9.3.4 Retirement Policy: High Maintenance Meters

MOPP 9.3.6.1 Retirement Plan: GE 114, 116, 120

MOPP 9.3.6.4 Retirement Plan: Westinghouse Model D Meters

3 General

Meters manufactured with jewel bearings are the oldest types of meters on PacifiCorp's system. Jewel bearing meters are typically 120-volt and 120/240-volt electro-mechanical, single-phase meters. Jewel bearing meters were no longer manufactured after the 1950's.

4 Historical Information

The list below is a brief history of the jewel bearing meters at PacifiCorp.

- The jewel bearing meter types have been in MOPP 9.3.1 for numerous years.
- Utilities and manufacturers have long considered jewel bearing type meters to be obsolete technology.
- Many of the earlier models of jewel bearing meters were equipped with "non-surge-proof" magnets.
- Based on a developing history of inaccuracy, the Oregon Public Utilities Commission staff
 directed Pacific Power to remove all jewel-bearing meters. Subsequently, jewel bearing
 meters installed in the Pacific Power tariff areas were retired from service before 1997
 under a multi-year plan. Metermen in the Rocky Mountain Power tariff areas have been
 retiring jewel bearing meters whenever the meter required testing or maintenance due to
 the meter's age and poor accuracy performance trend reputation.

5 Retirement Reasons

The reasons why PacifiCorp is retiring all jewel bearing meters are given in sections 5.1 through 5.5.

5.1 High Maintenance Meter Classification

All meter models using jewel bearings in their construction meet the qualifications of MOPP 9.3.4 for retirement.

5.2 Maintenance

It is not economical for PacifiCorp to perform any maintenance or repair on jewel bearing meters.

Many jewel bearing meters were equipped with "non-surge-proof" magnets.

5.3 Accuracy

Some homogeneous groups of jewel bearing type meters have failed the Scheduled Statistical Sample Testing Analysis Program per MOPP 9.3.3.

Trending analysis indicates that meters equipped with jewel bearings are failing standard accuracy performance requirements (+2%) for the following reasons:

- The jewel bearings are wearing out; causing an increase in friction that slows the meter resulting in loss of accuracy normally.
- The earlier models are equipped with magnets that lose their magnetism over time causing the meter's accuracy to decrease.
- High loads can cause the disk to "float" and drag against the magnet. This causes the meter to run slow.

5.4 Obsolete Technology

The meters were manufactured using a now obsolete technology.

5.5 Age

Jewel bearing meters, were, for the most part, installed over 45 years ago.

6 Financial Risk Evaluation

The jewel bearing type meters are typically set on small, older residential customer accounts consuming below average quantities of energy. The jewel bearing type meters performance has been evaluated to be of minor financial risk to customers and the company.

7 Retirement Program

The company's retirement program for all jewel bearing meters is outlined in MOPP 9.3.6.1 through MOPP 9.3.6.4.

7.1 Meters in Stock

Retire all meters with jewel bearings found in stock.

7.2 Meter Site Visit

If a jewel bearing meter site is visited for any reason other than for a scheduled test or customer requested test, it is to be removed from service and retired without testing.

7.3 Scheduled Test

If a jewel bearing meter is to be tested as part of the scheduled statistical sampling test program it shall be tested first then retired.

Unless a small quantity remains in the model group, jewel–bearing meters will be scheduled for test as part of the annual in–service statistical sampling test program.

If the meter model group fails the Scheduled Statistical Sample Testing Analysis Program, a specific retirement program for the model will be established.

7.4 Customer Requested Meter Test

If a jewel bearing meter is to be tested as a result of a customer request for meter test, it shall be tested first, then the retirement procedure contained in MOPP 7.2 is to be followed.

7.5 Potential Hazard

Remove from service any meter that may be a potential hazard to personnel or equipment.

Retirement Plan: General Electric I-14, I-16, and I-20 Meters

1 Scope

This implementation plan documents PacifiCorp's program for retiring General Electric I-14, I-16, and I-20 meters.

2 References

The references and resource documents listed below apply to the extent specified in the body of this standard.

ANSI Z1.4 Sampling Procedures and Tables for Inspection by Attributes (ASQC)

ANSI Z1.9 Sampling Procedures and Tables for Inspection by Variables for Percent Non-Conforming (ASQC)

MOPP 7.2 Meter Accuracy Adjustment Limits and Retirement Criteria

MOPP 9.3.1 Meter Retirement List

MOPP 9.3.3 Retirement Policy: Failed Statistical Sampling Test Program Meters

MOPP 9.3.4 Retirement Policy: High Maintenance Meters

MOPP 9.3.6 Retirement Plan: Jewel Bearing Meters

3 General

The I-14, I-16, and I-20 meters are jewel-bearing type 120-volt and 120/240-volt electromechanical, single-phase meters manufactured by General Electric. Models I-14, I-16, and I-20 were produced from 1914 to 1936; therefore, the newest I-14, I-16, and I-20 meter still in service is at least 64 years old.

4 Historical Information

Models I-14, I-16, and I-20 have been in MOPP 9.3.1 for numerous years since they utilize jewel bearings. They also were equipped with "non-surge proof" magnets. For more information refer to MOPP 9.3.6.

Testing of these models was halted during 1998 and 1999. As of January 1, 2000, General Electric I-14, I-16 and I-20 meters were again made part of the annual in-service statistical sampling test program in order to confirm their rate of performance deterioration.

Based on a developing history of inaccuracy, the Oregon Public Utilities Commission staff directed Pacific Power to remove all jewel-bearing meters. Subsequently, the General Electric I-14, I-16, and I-20 meters installed in the Pacific Power tariff areas were retired from service before 1996 under a multi-year plan. Metermen in the Rocky Mountain Power tariff areas have been retiring General Electric I-14, I-16 and I-20 meters whenever the meter required testing or maintenance due to the meter's age and poor accuracy performance.

5 Retirement Reasons

The six reasons why I-14, I-16 and I-20 meters should be retired are given in sections 5.1 through 5.6.

5.1 Accuracy

The I-14, I-16 and I-20 meters have failed the Scheduled Statistical Sample Testing Analysis Program. Meter testing data from 1994, 1995, 1996 and 1997 confirms erratic accuracy of the remaining General Electric I-14, I-16 and I-20 meters' meter population. The meter sample test accuracy falls outside of the limits of ANSI Z1.9 and Z1.4 standards. State Commission regulations require all meters accuracy to have an error of less than +/- 2%. An average of 13.3% of the General Electric I-14, I-16 and I-20 meters tested in 1997 were found to exceed the +/- 2% limit, which is unacceptable. For more details, refer to MOPP 9.3.3.

5.2 High Maintenance Meter Classification

Models I-14, I-16 and I-20 meet the qualifications of MOPP 9.3.4.

5.3 Maintenance

Models I-14, I-16 and I-20 are equipped with "non-surge proof" magnets.

5.4 Jewel Bearing Meter Classification

These meters meet the qualifications of 7R.100 for retirement.

5.5 Obsolete Technology

These meters were manufactured using a now obsolete technology.

5.6 Age

These meters were, for the most part, installed over 64 years ago.

6 Financial Risk Evaluation

General Electric I-14, I-16 and I-20 meters are typically set on very small, very old residential customer accounts consuming far below average quantities of energy. Their homogeneous groups' poor performance has been evaluated to be of minor financial risk to customers and the company.

The replacement of these meters with modern socket models will normally require the installation of an A-base adapter at the company's expense, or an upgrade of the meter service equipment at customers' expense.

7 Specific Retirement Program for General Electric I-14, I-16, and I-20 Meters

7.1 Stock

Retire all General Electric I-14, I-16 and I-20 meters found in stock.

7.2 Meter Site Visit

If a General Electric I-14, I-16 or I-20 meter site is visited for any reason other than for a scheduled test or customer requested test, it is to be removed from service and retired without testing.

7.3 Scheduled Test

If a General Electric I-14, I-16 or I-20 meter is to be tested as part of the scheduled statistical sampling test program it shall be tested first then retired.

Unless a small quantity remains in the model group, these meters will be scheduled for test as part of the annual in-service test program.

7.4 Customer Requested Meter Test

If a General Electric I-14, I-16 or I-20 meter is to be tested as a result of a customer request for meter test, it shall be tested first, and then the retirement procedure contained in MOPP 7.2 is to be followed.

7.5 Potential Hazard

Remove from service any meter that may be a potential hazard to personnel or equipment.

Retirement Plan: General Electric I-30 Meters

1 Scope

This implementation plan documents PacifiCorp's program for retiring General Electric I-30 meters.

2 References

The references and resource documents listed below apply to the extent specified in the body of this standard.

ANSI Z1.4 Sampling Procedures and Tables for Inspection by Attributes (ASQC)

ANSI Z1.9 Sampling Procedures and Tables for Inspection by Variables for Percent Non-Conforming (ASQC)

MOPP 7.2 Meter Accuracy Adjustment Limits and Retirement Criteria

MOPP 9.3.1 Meter Retirement List

MOPP 9.3.4 Retirement Policy: High Maintenance Meters

MOPP 9.3.6 Retirement Plan: Jewel Bearing Meters

3 General

The I-30 meters are jewel bearing type 120-volt and 120/240-volt electro-mechanical, single-phase meters manufactured by General Electric. The I-30 meters were produced from 1937 to 1953; therefore, the newest I-30 meter still in service is at least 47 years old.

4 Historical Information

The I-30 meter-type has been in MOPP 9.3.1 for numerous years since it utilizes jewel bearings. For more details refer to MOPP 9.3.6.

Testing of the I-30 model has been part of the annual in-service statistical sampling test program since recorded history.

Based on a developing history of inaccuracy, the Oregon Public Utilities Commission staff directed Pacific Power to remove all jewel-bearing meters. Subsequently, the GE I-30 meters installed in the Pacific Power tariff areas were retired from service before 1996 under a multi-

year plan. Metermen in the Rocky Mountain Power tariff areas have been retiring I-30 meters whenever the meter required testing or maintenance due to the meter's age and poor accuracy performance.

5 Retirement Reasons

The five reasons why the General Electric I-30 meters should be retired are listed in sections 5.1 through 5.5.

5.1 Accuracy

The I-30 model has failed the Scheduled Statistical Sample Testing Analysis Program. Meter testing data from 1995, 1996, 1997, 1998 and 1999 confirms erratic accuracy of the remaining General Electric I-30 meter population. The meter sample test accuracy falls outside of the limits of ANSI Z1.9 and Z1.4 standards. State commission regulations require all meters accuracy to have an error of less than +/- 2%. An average of 4.8% of the General Electric I-30 meters tested in 1999 were found to exceed the +/- 2% limit, which is unacceptable.

5.2 High Maintenance Meter Classification

The I-30 meter-type meets the qualifications of MOPP 9.3.4 for retirement.

5.3 Jewel Bearing Meter Classification

The I-30 meter-type meets the qualifications of MOPP 9.3.6 for retirement.

5.4 Obsolete Technology

The I-30 meters were manufactured using a now obsolete technology.

5.5 Age

These meters were, for the most part, installed over 47 years ago.

6 Financial Risk Evaluation

The General Electric I-30 meters are typically set on small older residential customer accounts using below average quantities of energy.

The General Electric I-30 meters homogeneous groups' poor performance has been evaluated to be of minor financial risk to customers and the company.

7 Specific Retirement Program for General Electric I-30 Meters

7.1 Stock

Retire all General Electric I-30 meters found in stock.

7.2 Meter Site Visit

If a General Electric I-30 meter site is visited for any reason other than for a scheduled test or customer requested test, it is to be removed from service and retired without testing.

7.3 Scheduled Test

If a General Electric I-30 meter is to be tested as part of the scheduled statistical sampling test program, it shall be tested first then retired.

Unless a small quantity remains in the model group, these meters will be scheduled for test as part of the annual in-service test program.

7.4 Customer Requested Meter Test

If a General Electric I-30 meter is to be tested as a result of a customer request for meter test, it shall be tested first, and then the retirement procedure contained in MOPP 7.2 is to be followed.

7.5 Potential Hazard

Remove from service any meter that may be a potential hazard to personnel or equipment.

Retirement Plan: Westinghouse Model C Meters

1 Scope

This implementation plan documents PacifiCorp's program for retiring Westinghouse model C meters

2 References

ANSI Z1.4 Sampling Procedures and Tables for Inspection by Attributes (ASQC)

ANSI Z1.9 Sampling Procedures and Tables for Inspection by Variables for Percent Non-Conforming (ASQC)

MOPP 7.2 Meter Accuracy Adjustment Limits and Retirement Criteria

MOPP 9.3.1 Meter Retirement List

MOPP 9.3.4 Retirement Policy: High Maintenance Meters

MOPP 9.3.6 Retirement Plan: Jewel Bearing Meters

3 General

The model C meters are jewel bearing type 120-volt and 120/240-volt electro-mechanical, direct connect, single-phase meters manufactured by Westinghouse. The C meters were produced from 1933 to 1953; therefore, the newest model C meter still in service is at least 47 years old.

4 Historical Information

The model C meter type has been on the MOPP 9.3.1 for numerous years since it utilizes jewel bearings. For more details refer to MOPP 9.3.6.

Testing of model C meters was part of the annual in-service statistical sampling test program until 1998. During 1998 and 1999 the C meter group was placed on an eight-year periodic schedule to increase the number of site visits and resulting retirements. At the direction of the Meter Standards Team, as of January 1, 2000, the C meters were made part of the annual inservice statistical sampling test program in order to annually evaluate their rate of performance deterioration.

Based on a developing history of inaccuracy, the Oregon Public Utilities Commission staff directed Pacific Power to remove all C meters. Subsequently, the C meters installed in the

Pacific Power tariff areas were retired from service before 1996 under a multi-year plan. Metermen in the Rocky Mountain Power tariff areas have been retiring C meters whenever the meter required testing or maintenance due to the C meter's age and poor accuracy performance.

5 Retirement Reason

The reasons why the Westinghouse model C meters should be retired are given in sections 5.1 through 5.5.

5.1 Accuracy

The model C meters failed the Scheduled Statistical Sample Testing Analysis Program for 1995, 1996 and 1997. The periodic testing program during 1998 and 1999 confirmed the erratic accuracy of the remaining C meter population. The meter sample test accuracy falls outside of the of ANSI Z1.9 and Z1.4 standards limits. State commission regulations require all meters to have an error of less than +/- 2%. For example, 8.2% of the C meters sample tested during 1997 were found to exceed the +/- 2% limit, which is unacceptable.

5.2 High Maintenance Meter Classification

The model C meter type meets the qualifications of MOPP 9.3.4 for retirement.

5.3 Jewel Bearing Meter Classification

The model C meter type meets the qualifications of MOPP 9.3.6 for retirement.

5.4 Obsolete Technology

The model C meters were manufactured using a now obsolete technology.

5.5 Age

These meters were, for the most part, installed over 47 years ago.

6 Financial Risk Evaluation

The model C meter is typically set on smaller residential customer accounts and a few small commercial accounts, such as traffic signals or timers.

This model C meter homogeneous group's poor performance has been evaluated to be of minor financial risk to customers and the company.

7 Specific Retirement Program for Westinghouse Model C Meters

7.1 Stock

Retire all model C meters found in stock.

7.2 Meter Site Visit

If a model C meter site is visited for any reason other than for a scheduled test or customer requested test, it is to be removed from service and retired without testing.

7.3 Scheduled Test

If a model C meter is to be tested as part of the scheduled statistical sampling test program it shall be tested first then retired.

Unless a small quantity remains in the model group, these meters will be scheduled for test as part of the annual in-service test program.

7.4 Customer Requested Meter Test

If a model C meter is to be tested as a result of a customer request for meter test, it shall be tested first, and then the retirement procedure contained in MOPP 7.2 is to be followed.

7.5 Potential Hazard

Remove from service any meter that may be a potential hazard to personnel or equipment.

Retirement Plan: Westinghouse Model D Meters

1 Scope

This implementation plan documents PacifiCorp's program for retiring Westinghouse model D meters

2 References

The references and resource documents listed below apply to the extent specified in the body of this standard.

ANSI Z1.4—1993, Sampling Procedures and Tables for Inspection by Attributes (ASQC)

ANSI Z1.9—1993, Sampling Procedures and Tables for Inspection by Variables for Percent Non-Conforming (ASQC)

MOPP 7.2 Meter Accuracy Adjustment Limits and Retirement Criteria

MOPP 9.3.1 Meter Retirement List

MOPP 9.3.4 Retirement Policy: High Maintenance Meters

MOPP 9.3.6 Retirement Plan: Jewel Bearing Meters

3 General

The model D meters are jewel bearing type 120-volt and 120/240-volt electro-mechanical, direct connect, single-phase meters manufactured by Westinghouse. The D meters were produced from 1954 to 1960 as a replacement for the model C meters. Therefore, the newest model D meter still in service is at least 40 years old. The model D damping magnet was improved over the type used in the model C meters and does not have a "non-surge proof" magnet problem.

4 Historical Information

The model D meter type has been in the MOPP 9.3.1 for numerous years since it utilizes jewel bearings; refer to MOPP 9.3.6.

Testing of model D meters has been part of the annual in-service statistical sampling test program since their installation.

Based on a developing history of inaccuracy, the Oregon Public Utilities Commission staff directed Pacific Power to remove all D meters. Subsequently, the D meters installed in the Pacific Power tariff areas were retired from service before 1996 under a multi-year plan. Metermen the Rocky Mountain Power tariff areas have been retiring D meters whenever the meter required testing or maintenance since the D meters are on the jewel bearing meter retirement list.

5 Retirement Reasons

The Westinghouse model D meter should be retired for the reasons listed in sections 5.1 through 5.5.

5.1 Accuracy

The model D meters failed the Scheduled Statistical Sample Testing Analysis Program for 1995 and 1996 but passed in 1997. The model D meters failed the ANSI Z1.9 criteria and passed the ANSI Z1.4 criteria in 1998. The model D performance analysis passed the ANSI Z1.9 and failed the ANSI Z1.4 criteria in 1999. The accuracy performance has been marginal and erratic. State commission regulations require all meters to have an error of less than +/-2%. For example, 5.3% of the D meters sample tested during 1999 were found to exceed the +/-2% limit, which is unacceptable.

5.2 High maintenance Meter Classification

The model D meter type meets the qualifications of MOPP 9.3.4 for retirement.

5.3 Jewel Bearing Meter Classification

The model D meter type meets the qualifications of MOPP 9.3.6 for retirement.

5.4 Obsolete Technology

The model D meters were manufactured using a now obsolete technology.

5.5 Age

These meters were, for the most part, installed over 40 years ago.

6 Financial Risk Evaluation

The model D meter is typically set on small residential customer accounts and a few small commercial accounts timers.

This model D meter homogeneous group's poor performance has been evaluated to be of minor financial risk to customers and the company.

7 Specific Retirement Program for Westinghouse Model D Meters

7.1 Stock

Retire all model D meters found in stock.

7.2 Meter Site Visit

If a model D meter site is visited for any reason other than for a scheduled test or customer requested test, it is to be removed from service and retired without testing.

7.3 Scheduled Test

If a model D meter is to be tested as part of the scheduled statistical sampling test program, it shall be tested first then retired.

Unless a small quantity remains in the model group, these meters will be scheduled for test as part of the annual in–service statistical sampling test program.

7.4 Customer Requested Meter Test

If a model D meter is to be tested as a result of a customer request for meter test, it shall be tested first, and then the retirement procedure contained in MOPP 7.2 is to be followed.

7.5 Potential Hazard

Remove from service any meter that may be a potential hazard to personnel or equipment.

Retirement Plan: 30-Minute Mechanical Demand Meters

1 Scope

This implementation plan documents PacifiCorp's program for retiring all 30-minute mechanical demand meters regardless of manufacturer or manufacturing date.

2 References

MOPP 7.2 Meter Accuracy Adjustment Limits and Retirement Criteria

MOPP 9.3.5 Retirement Policy: Special Problem Meters

3 General

The 30-minute electro-mechanical demand meters were installed where energy and demand registration was needed to meet tariff requirements. They were manufactured by a variety of companies.

4 Historical Information

Listed below is a brief history of the 30-minute demand interval mechanical meters.

- Pacific Power tariffs were changed to a 15-minute demand interval in 1993-1994.
- The 30-minute mechanical demand meters were classified by Pacific Power as "special problem meters" to be removed during site visits.
- Pacific Power tariff area metermen have been removing and retiring 30-minute mechanical demand meters whenever the meter site was visited.
- There are no 30-minute mechanical demand meters in the Utah tariff areas.

5 Retirement Reasons

5.1 Special Problem Meters Classification

The 30-minute mechanical demand meters meet the MOPP 9.3.5 retirement criteria for establishing a special problem meter group.

6 Demand Specific Special Problem Meter Retirement Program for 30-Minute Mechanical Meters

6.1 Stock

Retire all 30-minute mechanical demand meters found in stock.

6.2 Meter Site Visit

If a 30-minute mechanical demand meter site is visited for any reason other than for a scheduled test or customer requested test, it is to be removed from service and retired without testing.

6.3 Scheduled Test

These meters will be scheduled for test as part of the annual in-service test program.

If a 30-minute mechanical demand meter is to be tested as part of the scheduled test program, it shall be tested first then retired.

6.4 Customer Requested Meter Test

If a 30-minute mechanical demand meter is to be tested as a result of a customer request for meter test, it shall be tested first, and then the retirement procedure contained in MOPP 7.2 is to be followed.

6.5 Potential Hazard

Remove from service any meter that may be a potential hazard to personnel or equipment.

Retirement Plan: Thermal Demand Meters

1 Scope

This implementation plan documents PacifiCorp's program for retiring all thermal demand meters regardless of manufacturer or manufacturing date.

2 References

MOPP 7.2 Meter Accuracy Adjustment Limits and Retirement Criteria

MOPP 9.3.4 Retirement Policy: High Maintenance Meters

3 General

The thermal demand meters were installed where energy and demand registration was needed to meet tariff requirements. They were manufactured by a variety of companies. These meters were produced from 1930 to 1978.

3.1 Historical Information

Thermal demand meters were classified years ago by both Rocky Mountain Power and Pacific Power as "high maintenance meters" to be removed during site visits.

Pacific Power tariff area metermen have been removing and retiring 30-minute thermal demand meters whenever the meter site was visited. Rocky Mountain Power tariff area metermen have usually removed and retired thermal demand meters when the meter site was visited.

4 Retirement Reasons

The four reasons why the thermal demand meters should be retired are listed in sections 4.1 through 4.4.

4.1 Accuracy

The thermal demand meters are difficult to read and to test accurately.

4.2 Special Problem

The thermal demand meters meet the MOPP 9.3.4 retirement criteria for establishing a high maintenance meter group. Thermal demand meters are excessively difficult and expensive to test and maintain. National ANSI standards suggest thermal demand meters

be tested and maintained every 16 years; however, thermal demand meters are impractical to test in the field or in a shop.

4.3 Obsolete Technology

Thermal demand meters were manufactured using a now obsolete technology.

4.4 Age

These meters were, for the most part, installed over 25 years ago.

5 Specific High Maintenance Meter Retirement Program for Thermal Demand Meters

5.1 Scheduled Removal

Any thermal demand meter identified in the meter records system, used in demand registration applications, is to be scheduled for removal and removed within 12-months from when identified.

5.2 Stock

Retire all thermal demand meters found in stock.

5.3 Meter Site Visit

If a thermal demand meter site is visited for any reason other than for a scheduled test or customer requested test, it is to be removed from service and retired without testing.

5.4 Scheduled Test

If a thermal demand meter is to be tested as part of the scheduled test program it shall be tested first then retired.

These meters will be scheduled for test as part of the annual in-service statistical sample or periodic test and verification program.

5.5 Customer Requested Meter Test

If a thermal demand meter is to be tested as a result of a customer request for meter test, it shall be tested first, and then the retirement procedure contained in MOPP 7.2 is to be followed.

5.6 Potential Hazard

Remove from service any meter that may be a potential hazard to personnel or equipment.

Retirement Plan: Mechanical Demand Meters

1 Scope

This implementation plan documents PacifiCorp's program for retiring all 15-minute and other interval mechanical demand meters regardless of manufacturer or manufacturing date.

2 References

ANSCI C12.11—1995, Method I, Code for Electricity Metering

MOPP 7.2 Meter Accuracy Adjustment Limits and Retirement Criteria

MOPP 9.3.4 Retirement Policy: High Maintenance Meters

MOPP 9.3.7 Retirement Plan: 30-Minute Mechanical Demand Meters

3 General

The electro-mechanical demand meters were installed where energy and demand registration was needed to meet tariff requirements. They were manufactured by a variety of companies.

This document refers to all meters with mechanical demand intervals with the exception of the 30-minutes mechanical demand meters, which are addressed in MOPP 9.3.7.

4 Historical Information

A study was conducted by Meter Engineering in 1994. At several sites, a mechanical demand meter was installed side by side with an electronic demand meter. The percent registration of the two meter types over several months was compared. The study showed that typically a three percent increase in demand registration was noted with an electronic register. This was due to the sliding demand interval capability of the electronic meter demand register.

The 15-minute mechanical demand meters were classified by PacifiCorp as "high maintenance meters" (too expensive to maintain on the ANSI recommended 8-12 year cycle) to be removed during site visits.

PacifiCorp metermen have been removing and retiring 15-minute mechanical demand meters if the upscale demand test was not accurate.

5 Retirement Reasons

The reasons why the mechanical demand meters should be retired are given in sections 5.1 through 5.2.

5.1 High Maintenance

The mechanical demand meters meet the MOPP 9.3.4 retirement criteria for establishing a high maintenance meter group. It was determined to not be economical for PacifiCorp to maintain mechanical demand meters.

Mechanical demand meters have an increasing failure rate due to lack of maintenance on the demand register.

5.2 Loss in Revenue

Electronic 15-minute demands are set by the peak "sliding" 15-minute demand interval. Mechanical 15-minute demands are set by a fixed 15-minute demand interval. An average three percent increase in demand is normally obtained by replacing mechanical demand with electronic demand meters.

6 Meter Retirement Criteria for Mechanical Demand Meters

6.1 Meter Site Visit

If a mechanical demand meter site is visited for any reason other than for a scheduled test or customer requested test, it is to be removed from service and retired without testing.

6.2 Scheduled Test

If a mechanical demand meter is to be tested as part of the scheduled test program it shall be tested first then retired.

6.3 Customer Requested Meter Test

If a mechanical demand meter is to be tested as a result of a customer request for a meter test, it shall be tested first, and then the retirement procedure contained in MOPP 7.2 is to be followed.

6.4 Potential Hazard

Any meter that may be a potential hazard to personnel or equipment shall be removed from service.

6.5 Stock

All mechanical demand meters in stock shall be removed.

Retirement Plan: D5

1 Scope

This implementation plan documents PacifiCorp's program for retiring all Westinghouse Model D5 meters.

2 General

The Model D5 is 120-volt and 120/240-volt electro-mechanical, single-phase, direct connect meters manufactured by Westinghouse.

As of January 2012, there were 19,000 Westinghouse Model D5 meters.

Unless a small quantity remains in the D5 model group, these meters will continue to be scheduled for testing as part of the annual in-service statistical sampling test program.

3 Historical Information

Testing of the D5 meters has been part of the annual in-service statistical sampling test program.

4 Retirement Reasons

The D5 homogeneous meter group has failed the sample test accuracy limits of ANSI Z1.9 for two consecutive years, 2010 and 2011.

The standard MOPP 9.3.3: Failed Statistical Sampling Test Program Meters defines the policy and method used to determine if a meter group or sub group should be retired based on the analysis of the annual in-service statistical sampling test data for revenue meters.

6 Financial Risk Evaluation

The D5 meters are typically installed on average use residential customer accounts.

The revenue effect on the company is negative since the failing meters are running slow, especially at light load.

The D5 meter homogeneous group failure rate has been evaluated to be of low financial risk to the company and no financial risk to customers.

7 Retirement Program for Westinghouse Meter Model D5:

The company's retirement program for all D5 meters is outlined in 7.1 through 7.4.

7.1 Meters in Stock

Retire all D5 meters found in stock.

7.1 Meter Site Visit

If a Model D5 meter site is visited for any reason other than for a scheduled test or customer requested test, it is to be removed from service and retired without testing.

7.2 Scheduled Test

If a Model D5 meter is to be tested as part of the scheduled statistical sampling test program it shall be tested first and then retired.

7.3 Customer Requested Meter Test

If a Model D5 meter is to be tested as a result of a customer request for a meter test, it shall be tested first, and then the retirement procedure contained in company policy MOPP 7.2 Meter Accuracy Adjustment Limits Retirement Criteria should be followed.

7.4 Potential Hazard

Any meter that may be a potential hazard to personnel or equipment shall be removed from service.

8 Authored by

This document was authored by June Sabbah.