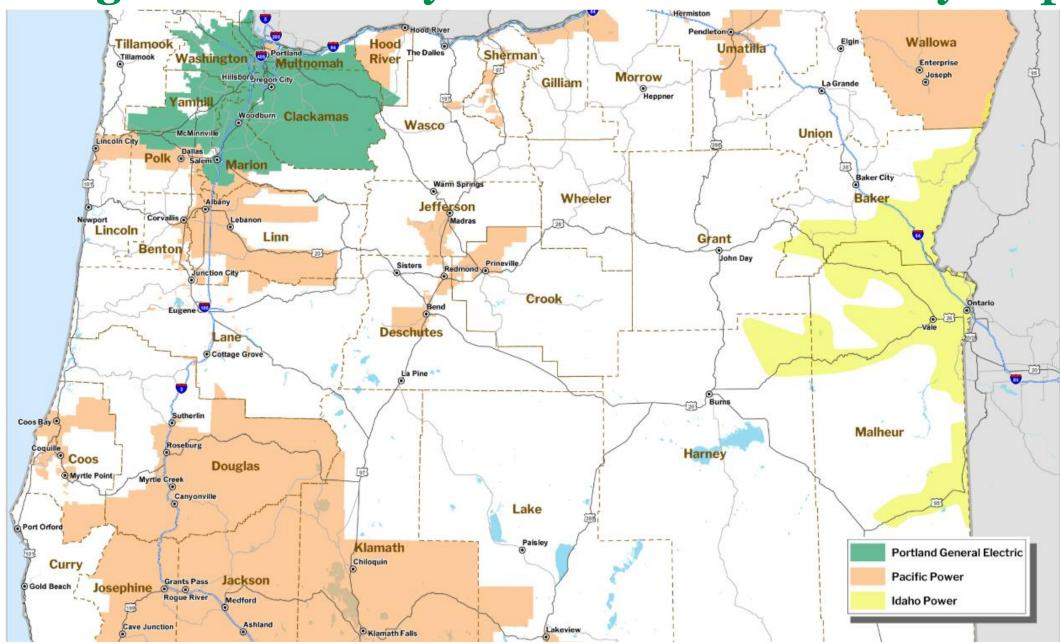
Oregon Community Solar Program

February 25, 2020

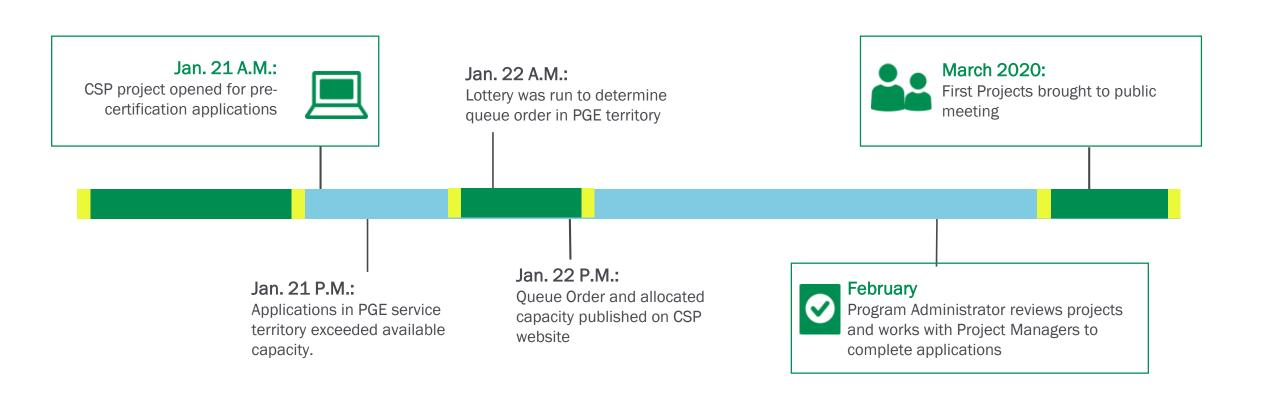





Oregon Community Solar Service Territory Map



Process Timeline





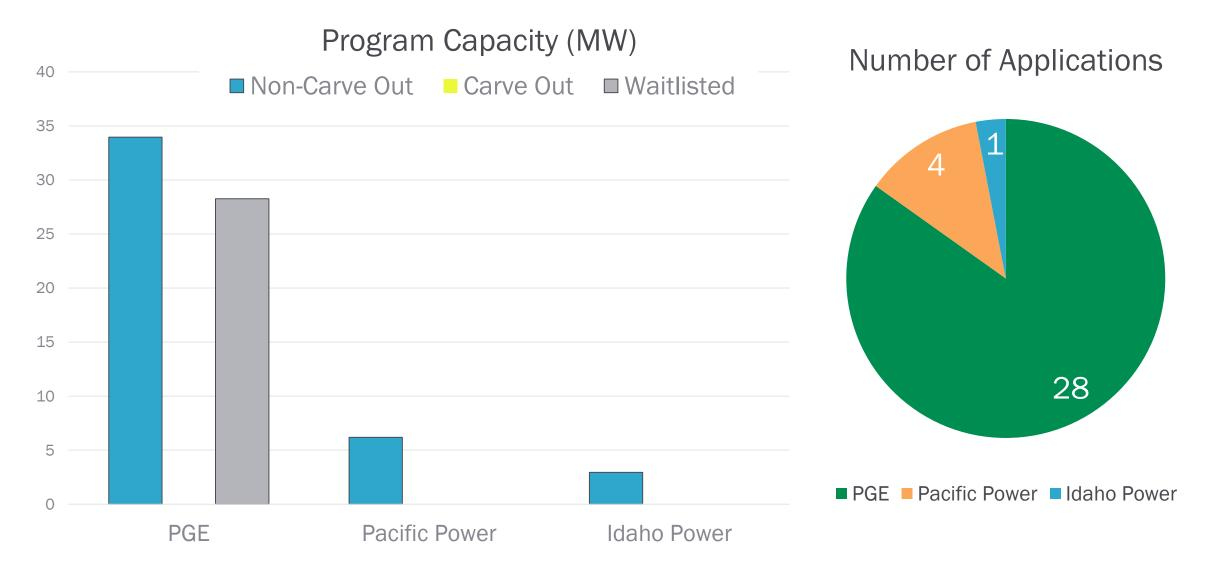
Applications for Pre-Certification

	APPLIED FOR CSP		ALLOTTED CAPACITY		ON WAITLIST	
	Projects	MW	Projects	MW	Projects	MW
PGE	28	62.2	15	34.0	13	28.3
PAC	4	6.2	4	6.2	0	0
IPC	1	2.9	1	2.9	0	0
TOTAL	33	71.3	20	43.1	13	28.3



Project Queue Overview

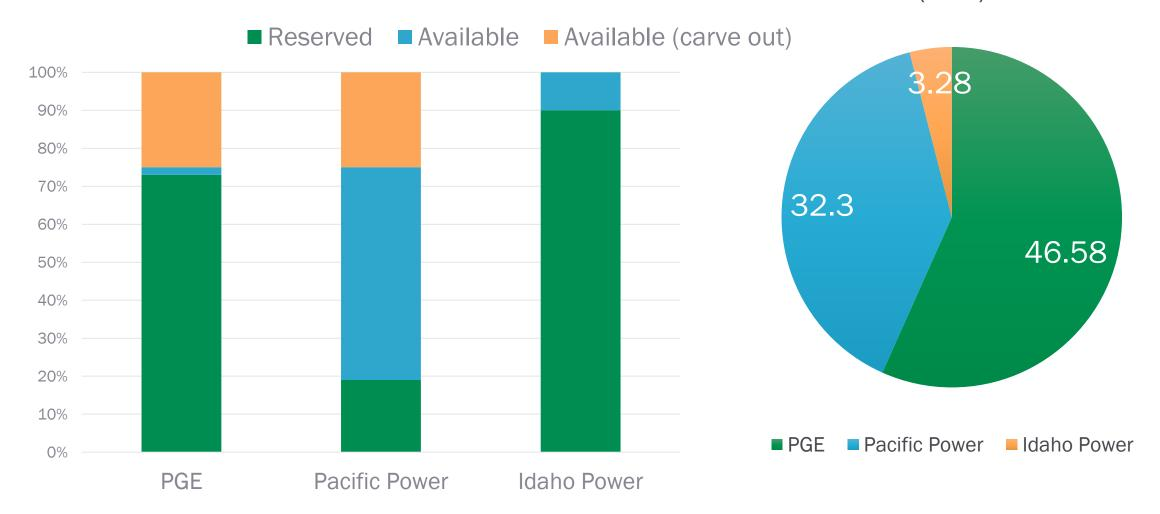
Over 40 MW of capacity received opening day!



Project Statistics

Reserved vs. Available Program Capacity

Total Capacity by Territory (MW)



Initial Subscriber Estimates (PGE)

- 12% of capacity to low-income (LI) residential subscribers
 - ~ 1,900 individual accounts
- 45% to non-LI residential subscribers
 - ~ 3,190 individual accounts
- 43% capacity to commercial, industrial and irrigation subscribers
 - ~ 57 individual accounts





Application Issues to Address





Projects with PURPA PPAs

PA and Staff are evaluating how to address Projects who have submitted applications for CSP pre-certification and have also executed Power Purchase Agreements under PURPA.

- This issue can either be addressed holistically or on a case by case basis.
- This issue may delay projects being presented to the Commission for pre-certification

Individual Project Applications

The PA team has followed up with projects on a number of specific issues related to their applications, and are working with PMs to confirm or resolve issues prior to making recommendations to the Commission

Thank You!



Contact:

Natascha Smith
Oregon Public Utility Commission Staff
503-559-7752
natascha.smith@state.or.us