

CHEYENNE AGUILERA Direct (503) 290-3627 cheyenne@mrg-law.com

February 5, 2021

VIA ELECTRONIC FILING

Attention: Filing Center Public Utility Commission of Oregon 201 High Street SE, Suite 100 P.O. Box 1088 Salem, Oregon 97308-1088

Re: Docket LC 74 – Idaho Power Company's 2019 Integrated Resource Plan ("IRP")

Attention Filing Center:

Attached for filing in the above-captioned docket is Idaho Power Company's Final Comments.

Please contact this office with any questions.

Sincerely,

/s/ Cheyenne Aguilera

Cheyenne Aguilera Office Manager

Attachment

BEFORE THE PUBLIC UTILITY COMMISSION OF OREGON

LC 74

In the Matter of

IDAHO POWER COMPANY'S

Second Amended 2019 Integrated Resource Plan.

IDAHO POWER COMPANY'S FINAL COMMENTS

February 5, 2021

TABLE OF CONTENTS

I.	INT	RODUCTION	1		
II.	STA	TANDARD FOR ACKNOWLEDGMENT			
III.	BOA	RDMAN TO HEMINGWAY	4		
	Α.	Boardman to Hemingway Partnership Risks	4		
		1. Idaho Power's B2H Partners Remain Committed to the Project	5		
		2. Idaho Power Commits to Securing the Best B2H Partnership Arrangement for Idaho Power's Customers	8		
		 Idaho Power's 2021 IRP Will Include Modeling of B2H Partnership Costs and Risks. 	11		
	В.	Modeling B2H Costs	12		
	C.	B2H Capacity Acknowledged in Idaho Power's 2017 IRP	13		
	D.	B2H and Carbon Reduction Goals	17		
	E.	Mid-C Market and Market Purchase Opportunities in the Pacific Northwest	18		
	F.	B2H and Transmission Path Constraints			
IV.	POF	RTFOLIO DESIGN AND ANALYSIS	27		
	Α.	The Company Commits to Improving Portfolio Naming Conventions.	28		
	В.	Risk Analysis	28		
		 Idaho Power Agrees to Incorporate Qualitative Risk Measures in the 2021 IRP. 	28		
		2. Idaho Power Appropriately Conducted Stochastic Risk Analysis			
	C.	Idaho Power's 2021 IRP Modeling Will Be Able to Optimize Portfolios for the Company's System	30		
	D.	Idaho Power Will Expand the Modeling Scenarios in the 2021 IRP	31		
	E.	Idaho Power Manually Adjusted Portfolios to Optimize the Resources for Idaho Power's System.	31		
	F.	Table 9.6 Provides the Relevant Basis for Identifying the Preferred Portfolio.	38		
	G.	The Preferred Portfolio is the Least-Cost Option in the Most Likely Future Scenario, and Across the Average of All Examined Futures.	42		
V.	SUPPLY-SIDE RESOURCES				
	A.	Idaho Power's Action Plan Reasonably Includes a 2022 Exit Date for Valmy Unit 2	43		
	В.	Idaho Power Appropriately Accounted for Jim Bridger Retirement and Fixed Operating Costs.	44		
	C.	Idaho Power Agrees that the Exit from Boardman Cannot Be Acknowledged Because the Action Item Has Already Occurred	46		
	D.	Idaho Power Reasonably Calculated the Capacity Value of Solar Under the Circumstances of This Case.	46		

	E.	Idaho Power Reasonably Modeled Storage Resources Given the Scale of the Company's Service Territory						
	F.		aho Power Agrees to Model Hybrid Resources in Separate Categories the 2021 IRP	50				
	G.	Idaho Power's Use of Placeholder Flexible Resources is Consistent with the Company's 2045 Clean Energy Goal.						
	H.		aho Power Appropriately Modeled Wind Resources' Costs and Capacity ontribution but Agrees to Update These Values in the 2021 IRP	52				
	I.		aho Power Correctly Modified Its Modeling of Natural Gas Peaker ants to Account for Start-Up Costs	54				
VI.	DEN	DEMAND-SIDE RESOURCES						
	Α.	En	ergy Efficiency	55				
		1.	Idaho Power Remains Committed to Pursuing Cost-Effective EE and Will Further Report on Its Response to Action Item 9	55				
		2.	EE Savings Have Grown Steadily Over Time	56				
		3.	Idaho Power's EE Targets Are Consistent with Industry Standards	58				
	В.	De	mand Response					
		1.	The Cost of Future DR Will Be Re-Evaluated in the 2021 IRP					
		2.	Idaho Power is Appropriately Procuring DR to Meet Peak Capacity Need.	60				
		3.	Idaho Power Will Continue to Explore the Potential for Future DR Programs.	62				
	C.	lda or	aho Power Supports Evaluating Time-of-Use Programs in a Rate Case Other Rate-Related Proceeding	64				
VII.	FOF	REC	ASTS	65				
	Α.	lda	aho Power Appropriately Models Qualifying Facility Resources	65				
		1.	Idaho Power Will Provide Additional Detail Related to its QF Modeling Assumptions.	66				
		2.	Idaho Power Appropriately Does Not Assume that Wind QFs Will Renew	66				
		3.	Idaho Power Appropriately Does Not Include Speculative New QF Projects	68				
		4.	Idaho Power has Complied with Commission Directives in Order No. 16-174.	68				
		5.	QF Capacity Payment Concerns Should Be Considered in a Generic Proceeding	68				
	В.	lda	aho Power's Load Forecasts Are Reasonable and Robustly Supported	69				
		1.	Idaho Power Continues to Improve Its Long-Term Models Based on Stakeholder Feedback and Will Conduct a Workshop on the Issue	69				

		2.	Econometric Models Remain Appropriate for Use in Long-Term	
			Planning	70
		3.	Weather-Adjusted Sales Are Increasing	71
VIII.	OT⊦	IER.		72
	Α.	lda	ho Power's Carbon Emissions	72
		1.	The Baseline Year for Idaho Power's Corporate Emissions Reduction Goal Was Appropriately Set.	73
		2.	Idaho Power Appropriately Operates Its Thermal Fleet and Participates in the EIM.	74
			a. Idaho Power Efficiently Operates Langley Gulch and the Company's Broader Thermal Fleet to Serve Customers while Decreasing Overall Carbon Intensity.	74
			b. Idaho Power's EIM Participation Benefits Customers	77
	В.	Ga	teway West	79
IX.	REG	QUE:	ST FOR WAIVER	79
Х.	CON	ICL	JSION	81

I. INTRODUCTION

1	Idaho Power Company ("Idaho Power" or "Company") respectfully submits these Final
2	Comments to the Public Utility Commission of Oregon ("Commission"). These comments
3	respond to the final comments of Commission Staff ("Staff"), the Oregon Citizens' Utility Board
4	("CUB"), the STOP B2H Coalition ("STOP B2H"), Renewable Northwest, and the Renewable
5	Energy Coalition ("REC") concerning Idaho Power's Second Amended 2019 Integrated
6	Resource Plan ("IRP").
7	The Second Amended 2019 IRP continues to demonstrate a clear, cost-effective, and
8	reliable trajectory toward Idaho Power's clean energy future. This commitment is reflected in
9	the Company's three key short-term (2020-2026) action plan ("Action Plan") items: (1) adding
10	120 megawatts ("MW") of new solar generation by 2022; (2) exiting from four coal-fired units
11	by year-end 2022, and from five of the Company's seven coal-fired units by year-end 2026;
12	and (3) completing the Boardman-to-Hemingway ("B2H") transmission line by 2026. B2H, in
13	particular, will be a crucial carbon-free and cost-effective supply-side resource that supports
14	renewables and enables the Company's transition away from coal. As recently detailed in an
15	extensive new report by the Americans for a Clean Energy Grid, ¹ and echoed by multiple
16	former Federal Energy Regulatory Commission ("FERC") chairs and commissioners, ²
17	substantial new regional transmission is essential to achieve a truly clean energy future. ³

¹ Americans for a Clean Energy Grid, *Planning for the Future: FERC's Opportunity to Spur More Cost-Effective Transmission Infrastructure* at 24 (Jan. 2021) (noting that almost 90 percent of the 734 gigawatts of proposed generators waiting in interconnection queues in 2019 were renewable and storage resources).

² Jeff St. John, GreenTech Media, "Report Calls for a Ground-Up Overhaul of Federal Transmission Grid Policy" (Jan. 28, 2021) ("There is no climate plan that is serious if it does not anticipate a significant regional transmission upgrade[.]") (quoting Pat Wood III, FERC chair 2001-2005); *id.* (describing the need for new transmission investments: "Not only yes, but hell yes.") (quoting James Hoecker, FERC chair 1997-2001).

³ See, e.g., Jeff St. John, GreenTech Media, "Transmission Emerging as Major Stumbling Block for State Renewable Targets" (Jan. 15, 2020) ("One of the key takeaways [from the third-party report] is the mismatch between where renewable supply is versus where it's going to be needed to meet the various mandates and renewables goals being made in states and regions[.]") (quoting Larry

Parties to this proceeding largely support the Company's Action Plan, with the exception of STOP B2H's opposition to B2H. With the benefit of Staff and stakeholder feedback, Idaho Power has diligently worked to improve its modeling process in this case, resulting in more efficient, transparent, and replicable resource planning. Throughout this process, the Company's analysis has clearly and consistently supported the development of additional solar generation, the transition away from coal, and the construction of B2H as the least-cost, least-risk means to serve customers.

8 The primary goal of an IRP is to select the least-cost, least-risk portfolio for a utility 9 and its customers.⁴ Idaho Power's *Second Amended 2019 IRP* meets and exceeds this 10 standard. It provides a robust analysis of the long-term planning and resource decisions 11 needed to affordably and reliably serve customers, and clearly supports the Company's near-12 term action items. Idaho Power therefore respectfully requests that the Commission 13 acknowledge this *Second Amended 2019 IRP* and the Company's Action Plan.

II. STANDARD FOR ACKNOWLEDGMENT

Idaho Power's IRP must: (1) evaluate resources on a consistent and comparable basis; (2) consider risk and uncertainty; (3) aim to select a resource portfolio with the best combination of expected costs and associated risks and uncertainties for the utility and its customers; and (4) create a plan that is consistent with the long-run public interest as expressed in Oregon and federal energy policies.⁵ As noted above, the primary goal of an

Gasteiger, former FERC Deputy Director); *see also* Energy Strategies, LLC, *Western Flexibility Assessment: Investigating the West's Changing Resource Mix and the Implications for System Flexibility* at 9 (Dec. 10, 2019) ("As the resource portfolio evolves into the 2030s, the need for transmission becomes more obvious and resources face transmission constraints."). ⁴ In the Matter of Pub. Util. Comm'n of Or. Investigation into Integrated Resource Planning, Docket UM 1056, Order No. 07-002 at 5 (Jan. 8, 2007) (Guideline 1(c): "The primary goal must be the

selection of a portfolio of resources with the best combination of expected costs and associated risks and uncertainties for the utility and its customers.").

⁵ *In the Matter of Idaho Power Company, 2013 Integrated Resource Plan*, Docket LC 58, Order No. 14-253 at 1 (July 8, 2014).

IRP is to select the least-cost, least-risk portfolio for the utility and its customers.⁶ To meet this goal, the Commission requires the IRP to analyze a planning horizon of "at least 20 years."⁷ The Commission's guidelines also require the IRP to include an action plan that identifies the specific resource activities the utility intends to undertake in the next two to four years.⁸ When adopting the IRP guidelines, the Commission noted that, "in an IRP, the Commission looks at the reasonableness of individual actions in the context of the entire plan."⁹

8 When acknowledging an IRP, the Commission acknowledges only the action plan and 9 does not acknowledge action items planned to occur more than four years in the future.¹⁰ 10 Commission acknowledgment confirms that the action plan satisfies the procedural and 11 substantive requirements of the Commission's IRP guidelines and is "reasonable based on 12 the information available at that time."¹¹ 13 Importantly, the Commission has repeatedly "reaffirm[ed] [its] long-standing view that 14 decisions made in IRP proceedings do not constitute ratemaking"¹² and, further, "[d]ecisions

15 whether to allow a utility to recover from its customers the costs associated with new

16 resources may only be made in a rate proceeding."¹³

⁶ Order No. 07-002 at 5 (Guideline 1(c): "The primary goal must be the selection of a portfolio of resources with the best combination of expected costs and associated risks and uncertainties for the utility and its customers.").

⁷ Order No. 07-002 at 5.

⁸ Order No. 07-002 at 12 (Guideline 4(n)).

⁹ Order No. 07-002 at 25.

¹⁰ Order No. 14-253 at 12; *In the Matter of Idaho Power Company, 2011 Integrated Resource Plan*, Docket No. LC 53, Order No. 12-177 at 6 (May 21, 2012) ("We agree with Staff that the desired focus in the IRP is on actions over the next two to four years. We decline to acknowledge the long-term action items . . .").

¹¹ Order No. 14-253 at 1.

¹² Order No. 14-253 at 1.

¹³ Order No. 14-253 at 1.

III. BOARDMAN TO HEMINGWAY

A. Boardman to Hemingway Partnership Risks

1 In the Second Amended 2019 IRP, Idaho Power reported on the status of its 2 negotiations with its B2H project permitting co-participants, PacifiCorp and Bonneville Power 3 Administration ("BPA"). The project permitting co-participants are actively discussing potential arrangements and associated agreements for ownership and cost responsibility for B2H.¹⁴ In 4 letters sent to the Commission on July 1 and July 31, 2020, Idaho Power provided updates 5 6 on the Company's discussions with BPA, in particular.¹⁵ As the Company explained, it is 7 exploring a possible change in ownership structure with BPA, whereby Idaho Power would 8 acquire BPA's 24 percent ownership share of B2H and provide transmission service to BPA's 9 southeast Idaho customers; in return, BPA and/or its customers would, over time, pay for its 10 respective usage of B2H by recompensing Idaho Power for BPA's share in the transmission 11 line.

The primary purpose of these update letters was to inform the Commission and stakeholders that BPA and Idaho Power are considering transitioning BPA's B2H ownership into a transmission service-based stake in the project. To be clear, the Company's description of this potential ownership arrangement was not an announcement of BPA pulling out of negotiations for the project. BPA, PacifiCorp, and Idaho Power each remain committed to permitting the project and continue to actively fund their share of costs associated with the development of B2H.

¹⁴ Docket LC 74, Idaho Power Company's Amended 2019 IRP Application, Attach. 1 at 19 (hereinafter "Second Amended 2019 IRP") (Oct. 2, 2020) ("The company's assumption of BPA's contemplated 24 percent ownership would be offset by the transmission wheeling service to BPA and/or its customers.").

¹⁵ Docket LC 74, Idaho Power's Motion to Suspend Procedural Schedule and Update Regarding Boardman to Hemingway Transmission Line Project at 5-6 (July 1, 2020); Docket LC 74, Idaho Power's Update and Request for Extension of Two Months to Complete Extended Analysis at 3-4 (July 31, 2020).

One option for BPA's participation may involve repayment through transmission service, with BPA and/or its customers paying for transmission wheeling under the provisions of Idaho Power's Open Access Transmission Tariff ("OATT") and entering into a transmission service agreement.¹⁶ Under this possible arrangement, BPA and/or its customers' OATT payments would, over time, provide recovery of Idaho Power's transmission revenue requirement associated with BPA's respective usage of B2H. Any change in ownership arrangements does not change Idaho Power's need for B2H capacity.¹⁷

8 BPA and Idaho Power remain in active dialog over the ownership arrangement, and 9 Idaho Power is also engaged with PacifiCorp in the larger B2H discussions. Beyond the 10 previously provided updates, described above, Idaho Power has no new substantive reports 11 to provide—though this does not mean that no progress is being made. On the contrary, the 12 parties are continuing discussions in earnest. Idaho Power anticipates that the ownership 13 arrangements will be finalized by the time the Company files its 2021 IRP. However, for the 14 reasons stated below, Idaho Power does not believe that the implications of these ownership 15 arrangements materially impact the Preferred Portfolio results or Action Items in the Second 16 Amended 2019 IRP.

1. Idaho Power's B2H Partners Remain Committed to the Project.

While Staff does not directly contest the commitment of other B2H co-participants to the future development of B2H, Staff questions whether there are other entities that may be interested in joining in the B2H project—thus further reducing project costs.¹⁸ While Idaho Power believes that speculation on additional project participants is unnecessary given the ongoing discussions with the current co-participants in the project, the Company observes that the demand for and value of the capacity offered by B2H is increasing over time. Several

¹⁶ Second Amended 2019 IRP, Appendix D at 59.

¹⁷ Second Amended 2019 IRP at 19.

¹⁸ Staff's Final Comments at 36 (asking if a third party may step in for BPA) (Jan. 8, 2021).

utilities have expressed interest in B2H—including Puget Sound Energy, which recently
modeled B2H in its draft IRP.¹⁹ B2H has capacity that is currently unallocated, meaning that
there is potential for another party to step in and participate, which would reduce the costs for
all parties involved. The Company is confident that, in the event it does not reach final terms
with BPA, there is sufficient demand for the project to account for the line's total capacity.

6 Staff has also expressed interest in understanding whether a change in ownership or 7 service arrangements would affect B2H's in-service date.²⁰ It would not. B2H's 2026 in-8 service date is driven by a capacity need that arises for Idaho Power in that year. The 9 Company has shown through robust modeling in this IRP that B2H remains the least-cost 10 resource to meet an identified capacity need beginning in 2026.²¹

11 STOP B2H voices concerns regarding the status of negotiations with the B2H co-12 participants-requesting a detailed analysis of any changes in ownership and financing 13 arrangements, and questioning PacifiCorp's commitment.²² As noted above, because 14 negotiations with BPA are not finalized, it is premature for the Company to incorporate 15 changes to the ownership that, at this stage, remain hypothetical. But regardless of the 16 ultimate ownership stakes, the Company will not agree to arrangements that shift cost risk to its retail customers without a corresponding increase in benefits—and, as such, the Company 17 18 does not expect material changes to its IRP analysis stemming from BPA-related B2H 19 ownership arrangements.

Regarding PacifiCorp's commitment to B2H, STOP B2H misunderstands PacifiCorp's
 recent filings. STOP B2H points to PacifiCorp's discussion of B2H in that company's 2019
 IRP, in which PacifiCorp stated that it remains committed to the permitting of the project and

¹⁹ Wash. Utils. & Transp. Comm'n, Dockets UE-200304 and UG-200305, 2021 Draft PSE Integrated Resource Plan at Ch. 5-36 (Jan. 4, 2021).

²⁰ Staff's Final Comments at 34-36 (Jan. 8, 2021).

²¹ Second Amended 2019 IRP at 6.

²² STOP B2H's Final Comments at 7-12 (Jan. 8, 2021).

1 will continue to evaluate the benefits of the project throughout project development activities, 2 including moving forward with preliminary construction.²³ STOP B2H also points to 3 PacifiCorp's explanation in response to a Staff DR submitted in PacifiCorp's 2019 IRP.²⁴ In 4 that DR response, PacifiCorp explained that it did not include B2H in any of its new 5 transmission options in System Optimizer. While Idaho Power cannot speak to the decision-6 making of another utility in its modeling process. PacifiCorp's own final comments in the 2019 7 IRP make clear that the treatment of transmission in its modeling is a technical question—not an issue of commitment to B2H as a least-cost, least-risk resource.²⁵ 8

9 Similarly, STOP B2H suggests that PacifiCorp is not committed to the B2H project by 10 pointing to an old PacifiCorp Gateway West project called Hemingway-to-Captain Jack ("Captain Jack") as a B2H alternative—one which PacifiCorp is purportedly exploring.²⁶ STOP 11 12 B2H appears to misunderstand the referenced footnote in PacifiCorp's IRP, which states: "The 13 Boardman-to-Hemingway project was pursued as an alternative to PacifiCorp's originally 14 proposed transmission segment from eastern Idaho into southern Oregon (Hemingway to Captain Jack)."²⁷ Idaho Power understands that the Captain Jack project was pursued by 15 16 PacifiCorp over a decade ago; as far as Idaho Power is aware, the Captain Jack project was 17 long since abandoned.

18 Idaho Power believes that PacifiCorp remains committed to its longstanding plan to 19 assume a 55 percent ownership share in B2H. And while the details of the arrangements with 20 all parties have yet to be finalized, the Company anticipates that PacifiCorp will continue to

²³ In the Matter of PacifiCorp, dba Pacific Power, 2019 Integrated Resource Plan, Docket LC 70, PacifiCorp 2019 IRP at 25, 77-79 (Oct. 18, 2019).

²⁴ STOP B2H's Final Comments at 8-9.

²⁵ LC 70, PacifiCorp's Final Comments at 42 (Apr. 1, 2020) (responding to Staff's comments regarding why the B2H transmission line "cannot be modeled endogenously as a simple connector between the Hemingway bubble and the [BPA] bubble in the IRP topology").
²⁶ STOP B2H's Final Comments at 7, 12.

²⁷ LC 70, PacifiCorp's 2019 IRP at 83.

support full participation in B2H going forward. Development of B2H remains part of
 PacifiCorp's Action Plan in its most recent IRP.²⁸

2. <u>Idaho Power Commits to Securing the Best B2H Partnership Arrangement for Idaho</u> <u>Power's Customers.</u>

3 Staff expresses concern that, due to delays in the 2019 IRP process, the Preferred 4 Portfolio may not provide an accurate reflection of current costs and risks to Idaho Power's 5 customers, with respect to B2H.²⁹ Staff asks the Company to address capital cost or 6 increased cost risk as a result of new participant arrangements, and states that the Company 7 must model ownership-related cost risks in the 2021 IRP.³⁰

8 First, Idaho Power recognizes that the timing of the 2019 IRP has been unusual, and 9 appreciates the Commission's, Staff's, and other parties' support for the Company's ongoing 10 efforts to ensure that this IRP is both rigorous and accurate. However, as Staff also 11 recognizes, it would not have been practicable for Idaho Power to refresh only some data in 12 this IRP cycle.³¹ Isolated updates without a comprehensive refresh would merely distort the 13 Company's results—which remain tied to the 2019 long-term planning process.

14 Second, any changes to the ownership structure for B2H are immaterial for this IRP 15 cycle, as the hypothetical arrangements contemplated to date would not increase the net costs 16 associated with the project for Idaho Power's customers relative to amounts already 17 considered in the Second Amended 2019 IRP analysis. Idaho Power has committed that it 18 will not reach any deal with BPA that would harm retail customers or the Company's 19 shareholders, thus eliminating any cost increases due to partnership changes that are not 20 associated with increases in benefits for retail customers. Given that the Company's Preferred 21 Portfolio is designed to reflect the least-cost, least-risk option in the long-term interests of

²⁸ LC 70, PacifiCorp's Reply Comments at 6 (Feb. 5, 2020).

²⁹ Staff's Final Comments at 37.

³⁰ Staff's Final Comments at 37.

³¹ Staff's Final Comments at 36.

customers, Idaho Power appropriately would not include cost factors that are irrelevant to
 customers in the IRP modeling process.

Third, the Company does not expect that a change in ownership arrangements will negatively impact the Company's ability to raise capital to finance its operations. While BPA and Idaho Power are exploring different financing arrangements, the Company is familiar with raising capital to fund major projects and ongoing operations. For example, the Langley Gulch power plant exceeded \$400 million,³² and Idaho Power's 2020 capital budget was forecast to be between \$300-310 million.³³

9 If Idaho Power contributes toward assumption of BPA's originally contemplated 10 24 percent share of B2H, these amounts would be subject to repayment through transmission 11 service. The Company would enter such an arrangement only with comprehensive assurance 12 that any risk associated with the additional investment would be mitigated contractually. 13 Therefore, although the total B2H project investment could be higher, the project cost 14 attributable to Idaho Power's retail customers-and therefore used for modeling least-15 cost/least-risk resources in the IRP—would remain at 21 percent unless or until the changed circumstances and associated analysis justifies a modification to benefit customers.³⁴ This 16 17 21 percent is consistent with the ownership share the Company modeled in the 2019 IRP. 18 STOP B2H argues that, until Idaho Power finalizes all ownership arrangements, the

- 19 Commission should not acknowledge the *Second Amended 2019 IRP*.³⁵ STOP B2H further
- 20 recommends that the Commission direct Idaho Power to complete funding and financing

³² In the Matter of Idaho Power Co. Gen. Rate Revision Application for Authority to include the Langley Power Plant Investment in Rate Base, Docket UE 248, Direct Testimony of Lisa A. Grow, Idaho Power/200, Grow/11 (March 9, 2012).

³³ Idaho Power's 2019 10-K estimate for 2020 Capital Expenditures.

³⁴ For instance, if a future IRP analysis concluded that Idaho Power's customers would benefit from a larger percentage ownership share in B2H and the Company can obtain that percentage, then costs might increase to reflect the capacity actually used to serve customers.
³⁵ STOP B2H's Final Comments at 11.

arrangements before the next IRP begins so that it can develop a new suite of portfolios with
 contractually verifiable costs, thus allowing the analysis to be based on "hard numbers."³⁶
 The Commission should reject these recommendations.

First, STOP B2H's proposal assumes a degree of granularity and certainty in project
costs that is neither reasonable nor feasible for long-term resource planning—and which is
not demanded for other resources in the IRP process. As discussed in more detail below,
Idaho Power has included a substantial 20 percent contingency as a buffer for B2H costs,
thus allowing for considerable leeway in modeling relative portfolio costs and benefits. Any
long-term forecast of project costs will inevitably carry some degree of risk with respect to cost
fluctuations.³⁷

11 Second, making the Company's entire 2021 IRP contingent on the timing of B2H 12 negotiations is unreasonable and impractical. While B2H has been a very important 13 component of each of the Company's past IRPs, it is only one component and it should not 14 hold up an entire process. As with any element in its IRP, the Company will provide updated 15 B2H information as an input into the process as soon as practicable.

Third, and as noted above, there is no need to condition the Company's ability to move forward with prudent resource planning on cementing specific contractual arrangements. Certainly, Idaho Power looks forward to finalizing ownership and cost responsibility arrangements for B2H so that it can provide an updated analysis in its next IRP. That said, the Company has already determined that B2H costs would need to increase significantly beyond the 20 percent contingency before it is no longer least-cost and least-risk. And based

³⁶ STOP B2H's Final Comments at 11.

³⁷ *In the Matter of the Application of Northwest Natural for a General Rate Revision*, Docket UG 132, Order No. 99-697 at 52 (Nov. 12, 1999) (stating that "all construction projects inevitably involve some difficulties").

on the direction of current negotiations, the Company hopes to further increase the benefits
of B2H to customers beyond those contemplated in the current IRP.

Finally, the Company reiterates its commitment that an ownership change to provide transmission service to BPA will not increase the net costs for Idaho Power's retail customers without associated increases in benefits. Therefore, these ownership arrangements should not impact the Commission's ability to reasonably assess the potential economic and operational benefits of B2H in this IRP. As a result, there is plainly enough certainty that B2H is a reasonable part of the Company's Preferred Portfolio for the Commission to acknowledge the B2H Action Items, and the IRP, based on the analysis that has been provided.

3. Idaho Power's 2021 IRP Will Include Modeling of B2H Partnership Costs and Risks.

10 The Company intends to file its 2021 IRP before the end of 2021. As part of this 2021 11 IRP, Staff states that the Company must model cost risk as it relates to a change in ownership 12 in B2H, and suggests that this could be in the form of a series of sensitivities—*i.e.*, identifying 13 additional costs to customers based on a range of capital risks.³⁸

The Company understands Staff's desire to have a better understanding of the potential impacts on Idaho Power's customers of any changes to the ownership and cost responsibility arrangements for B2H, and the Company further agrees that the 2021 IRP will be the appropriate context for that analysis. During the development of the 2021 IRP, the Company anticipates that it will have finalized the details of the ownership and cost responsibility arrangements for B2H. To that end, the Company expects to be able to provide a more detailed analysis of any associated cost and risk impacts in the 2021 IRP.

The Company agrees that any known changes to the B2H co-participant arrangement with BPA and PacifiCorp will be included as an input to the 2021 IRP and intends to make every effort to finalize and release the terms of an arrangement as soon as possible. Once a

³⁸ Staff's Final Comments at 37.

framework of terms is agreed to, the Company looks forward to more detailed discussions
 concerning the agreed-upon arrangement.

B. Modeling B2H Costs

The B2H cost estimate included in the *Second Amended 2019 IRP* was developed in 2018 as a key IRP input, and includes a 20 percent contingency as part of the estimate.³⁹ Other resources evaluated in the IRP had zero contingency included in their estimates. This 20 percent contingency for B2H is unique and provides a significant project buffer.

7 STOP B2H requests that Idaho Power perform a tipping point analysis to determine 8 how much more cost the Company can absorb until another portfolio becomes least-cost and 9 least-risk.⁴⁰ In the 2019 IRP, Idaho Power estimated that the Company's share of the B2H 10 project would total \$313 million, including contingency and allowance for funds used during 11 construction. Once levelized and converted to a present value, the total B2H net present value ("NPV") cost is approximately \$108 million.⁴¹ This \$108 million cost is part of the total 12 13 cost of all portfolios that include the B2H project. Removing the 20 percent contingency would 14 reduce this \$108 million by about 20 percent and reduce the cost of all B2H portfolios by that 15 amount. Conversely, increasing the cost contingency would similarly increase the cost of B2H 16 portfolios.

With this understanding—and focusing on Table 9.7 in the Second Amended 2019 *IRP*, specifically the Planning Gas-Planning Carbon ("PGPC") column—the best portfolio including B2H is PGPC B2H (1) and the best portfolio without B2H is PGPC (2). The difference between these portfolios is approximately \$35 million on an NPV basis. That indicates B2H costs could increase another 30-35 percent above the current 20 percent contingency already

 ³⁹ Idaho Power provided a discussion of B2H costs in the Second Amended 2019 IRP, Appendix D at
 40. The Company also provided a discussion within the IRP Review Report starting on page 37.
 ⁴⁰ STOP B2H's Final Comments at 7.

⁴¹ Second Amended 2019 IRP, Appendix D at 53.

included before a non-B2H portfolio would be more cost-effective. This simple analysis
assumes only cost increases with no corresponding value increases. If additional capacity
were associated with cost increases, additional AURORA modeling would be required.

4 In preparation for the 2021 IRP, the Company is currently working with an engineering 5 consultant to revise the B2H estimate for the 2021 IRP. Idaho Power plans to include a 6 breakdown of the cost estimate, including the contingency component, in the 2021 IRP. 7 Preliminary results suggest that the 2021 cost estimate will be less than the 2018 estimate. 8 The Company has not determined whether it is appropriate to maintain a large contingency 9 for B2H given that no contingency is included for other resources being evaluated in the 2021 10 IRP. Per Staff's recommendation, the Company will incorporate a cost-sensitivity analysis in 11 the 2021 IRP.⁴²

C. B2H Capacity Acknowledged in Idaho Power's 2017 IRP

In the Second Amended 2019 IRP, the Company modeled B2H as 500 MW of summer capacity and 200 MW of winter capacity (on average, such a capacity arrangement results in Idaho Power's 21 percent share).⁴³ This amount is consistent with the B2H Permit Funding Agreement and with the Company's approach in the 2017 IRP. In this proceeding, STOP B2H asks the Commission to retrospectively "clarify what capacity measure" the Commission acknowledged in the 2017 IRP.⁴⁴

In Order No. 18-176, the Commission acknowledged the inclusion of B2H in Idaho
 Power's Short-Term Action Plan.⁴⁵ Specifically, the Commission acknowledged the following
 two Action Items:

⁴² Staff's Final Comments at 37.

⁴³ Second Amended 2019 IRP, Appendix D at 28.

⁴⁴ STOP B2H's Final Comments at 16.

⁴⁵ *In the Matter of Idaho Power Company, 2017 Integrated Resource Plan*, Docket LC 68, Order No. 18-176 at 7 (May 23, 2018).

Action Item 5: Conduct ongoing permitting, planning studies, and regulatory filings
 for the B2H transmission line and conduct preliminary construction activities, acquire
 long lead materials (2017-2020).

4 Action Item 6: Construct the B2H Project (2018-2026).⁴⁶

5 B2H is described throughout the 2017 IRP and the Commission's Order as a 500 kV 6 transmission line,⁴⁷ meaning that the Commission's order must be read as an unequivocal 7 acknowledgment of the Company's plan to permit and construct a transmission line *of that* 8 *size*.

9 As the Commission is aware, Idaho Power has relied on the acknowledgment of its 10 2017 IRP in its Application for Site Certificate with the Energy Facility Siting Council ("EFSC"), 11 which allows Idaho Power to demonstrate a "need" for the facility with an acknowledgement 12 of an IRP with the capacity of the facility in its Short-Term Action Plan.⁴⁸ In the EFSC proceeding, STOP B2H has argued that EFSC cannot rely on the Commission's previous 13 14 acknowledgement of the B2H Action Items because, in its view, the Commission has 15 acknowledged only 21 percent of the capacity of the transmission line. Idaho Power has 16 opposed that argument, pointing out that the Commission's acknowledgement is not for a 17 specific portion of the capacity of the line, but rather of the Company's intended actions 18 necessary to construct the line as a whole.⁴⁹ This dispute over the meaning of the 19 Commission's acknowledgment will be one of the issues addressed in the EFSC contested 20 case.

⁴⁶ Order No. 18-176 at 9.

⁴⁷ Order No. 18-176 at 5.

⁴⁸ Energy Facility Siting Council, Idaho Power Company's Application for Site Certificate, Exhibit N, Attachment N-10 (Sept. 28, 2018).

⁴⁹ Likewise, the Oregon Department of Energy ("ODOE") has confirmed its own view that the Commission's acknowledgement of the 500 kV line satisfies EFSC's "need" standard. ODOE, Boardman to Hemingway Transmission Line Application for Site Certificate, Proposed Order at 595-596 (July 2, 2020).

1 STOP B2H is now asking the Commission to parse and re-interpret its 2 acknowledgement of the 2017 IRP B2H Action Items to "clarify" that the Commission's 3 acknowledgment was limited to Idaho Power's 21 percent share of B2H, not for the line as a 4 whole.⁵⁰ STOP B2H asks the Commission whether its own view is correct or whether the 5 Commission acknowledgement was for a 500 kV transmission line "without partners."⁵¹ In 6 posing this false choice, STOP B2H misunderstands the meaning of the Commission 7 acknowledgment, as well as the realities of constructing a transmission line.

8 As a practical matter, it would be impossible for Idaho Power to utilize a 21 percent 9 share of B2H unless 100 percent of the line is built. This is a matter of logic, not 10 interpretational nuance. Therefore, to the extent that the Commission acknowledged the 11 Company's intent to proceed with "preliminary construction activities" and to "construct the 12 B2H Project," this acknowledgement necessarily understood that a line must be constructed 13 in whole—not in percentage increments. While Idaho Power believes that no clarification of 14 the Commission's 2017 IRP order is necessary, if the Commission is inclined to respond to 15 STOP B2H's contentions, then the Commission should make clear that Order No. 18-176 16 acknowledged Idaho Power's decision to proceed with constructing B2H as a whole, with the 17 understanding that Idaho Power has, on average, a 21 percent interest in the line's ultimate 18 capacity.

Separately, and as noted above, the Commission's acknowledgment of the 2017 IRP B2H Action Items confirmed the reasonableness of the Company's plan to construct a 500 kV transmission line—*with partners*. STOP B2H is correct that Idaho Power has not demonstrated its own need for the entire capacity of the 500 kV line—but that is not what is required to earn acknowledgment of its Action Items. On the contrary, the Company's analysis

⁵⁰ STOP B2H's Final Comments at 16-17. ⁵¹ STOP B2H's Final Comments at 16.

1 has demonstrated that the least-cost, least-risk approach to meeting its capacity needs is to 2 construct a 500 kV line with other parties that will support the project to meet their own capacity 3 needs. In fact, Idaho Power's analysis in support of the 2017 IRP demonstrated that 4 constructing a 500 kV line with partners is considerably less costly than constructing a smaller transmission line to meet its individualized needs,52 and therefore it is not clear that the 5 6 Commission could or would have acknowledged an Action Plan to acquire a transmission 7 resource designed to meet just Idaho Power's own capacity needs. Clearly, the Commission 8 has acknowledged the Company's Action Plan to permit and construct the 500 kV line, with 9 the understanding that Idaho Power would not use the whole line independently.

10 Finally, to be clear, while Idaho Power's anticipated cost responsibility is for 11 21 percent, the Company's practical use of the line will exceed that percentage, particularly 12 during the summer months. During those months of Idaho Power's peak capacity need, B2H 13 is intended to provide the Company with an additional 500 MW of West-to-East capacity— 14 which represents approximately 50 percent of the total capacity of B2H in the West-to-East direction.⁵³ Indeed. Idaho Power's ability to rely on B2H for West-to-East capacity during the 15 16 summer, in partnership with other entities seeking greater East-to-West capacity, highlights 17 the benefits of the proposed co-participant arrangement for B2H. Thus, even if the 18 Commission's 2017 IRP acknowledgement had been limited to Idaho Power's individual need 19 for capacity on B2H to serve its own customers, this need would exceed a 21 percent interest 20 in the 500 kV size of the line.

⁵² LC 68, Idaho Power's 2017 IRP, Appendix D, B2H Supplement at 63 (hereinafter "2017 IRP, Appendix D") (Dec. 8, 2017) (showing different transmission options considered). Idaho Power also provided, in response to Staff Data Request 118 in that docket, a cost comparison relative to the size of the different transmission options that the Company considered. B2H was the most cost-effective solution on a per-MW basis, as compared to upgrading existing 230 kV lines.
⁵³ 2017 IRP, Appendix D at 28.

In discussing its acknowledgment of the 2017 IRP, the Commission emphasized that the acknowledgement of B2H was based on its own requirements—and specifically noted that its order did not interpret standards of any other state or federal agency.⁵⁴ Consistent with this approach, the Commission should resist STOP B2H's invitation to contort the meaning of an IRP acknowledgment to suit STOP B2H's misguided interpretation of EFSC's rules.

D. B2H and Carbon Reduction Goals

6 The Company believes that the B2H project is foundational to a clean energy future 7 for Idaho Power and the Western grid. Increased transmission connectivity is widely viewed 8 as a critical component to meeting future carbon reduction goals.⁵⁵ In addition to Idaho 9 Power's own clean energy goals, the Company understands that the new Presidential 10 Administration intends to focus on clean energy—including prioritizing necessary transmission 11 infrastructure.⁵⁶ Idaho Power is pursuing various options to move toward a clean energy 12 future, but without transmission other clean energy options cannot be fully leveraged.

13 STOP B2H believes that B2H should not be referred to as a carbon-free supply-side 14 resource because the line will enable market purchases of energy that are not necessarily 15 carbon free, especially in the near term.⁵⁷ The Company cannot limit energy transmitted 16 across the line to renewable energy only, but in order to transition to a clean energy future, 17 robust transmission must be available in order to access renewable resources in different 18 geographic areas. The Company would like to encourage STOP B2H-and all 19 stakeholders—to view B2H as a long-term resource, keeping in mind the current direction of 20 the industry. As Renewable Northwest states, "additional transmission builds can 'provid[e] 21 Idaho Power access to clean and low-cost energy in the Pacific Northwest wholesale electric

⁵⁵ See, e.g., National Renewable Energy Laboratory, Renewable Electricity Futures Study at 25 (2012) (<u>https://www.nrel.gov/docs/fy13osti/52409-ES.pdf</u>).

⁵⁴ Order No. 18-176 at 1, 9.

⁵⁶ Executive Order No. 14008, 86 FR 7619 (Jan. 27, 2021).

⁵⁷ STOP B2H's Final Comments at 32-33.

market.³⁷⁵⁸ Indeed, Renewable Northwest recognizes that clean energy resources have "the ability to provide capacity (or reduce or manage demand) without creating the costs and risks associated with stranded assets, especially given the possibility of a future policy scenario where most or all of the region's supply must be generated using clean, non-emitting resources and the policy direction of EO 20-04.⁵⁹

6 The Company's vision of the Pacific Northwest's future energy supplies is similar to 7 that of Renewable Northwest. Clean energy will take the place of fossil fuels, and 8 transmission will be key to moving that carbon-free energy to load. In this way, available 9 energy resources will decarbonize, as will the energy transmitted via B2H. In sum, B2H is not 10 only a least-cost, least-risk resource today, but will also continue to enable the transition to a 11 clean energy future.

E. Mid-C Market and Market Purchase Opportunities in the Pacific Northwest

12 STOP B2H broadly objects to the Company's reliance on western markets in 13 evaluating the potential supply-side benefits of B2H.⁶⁰

First, STOP B2H does not agree with the Company's analysis of the flexibility, liquidity, reliability, and low cost of market purchases at the Mid-Columbia ("Mid-C") trading hub.⁶¹ As Idaho Power explained in its *Second Amended 2019 IRP*, Appendix D, the Mid-C hub is very liquid.⁶² In 2018, on a day-ahead basis, daily average trading volume during heavy-load hours in June and July ranged from nearly 10,000 MWh to over 29,000 MWh. Despite these facts, STOP B2H claims that regional resource adequacy concerns, identified by the Northwest Power Conservation Council's ("NWPCC") Pacific Northwest Power Supply Assessment for

⁵⁸ Renewable Northwest's Final Comments at 2 (quoting Idaho Power's initial 2019 IRP) (Jan. 8, 2021).

⁵⁹ Renewable Northwest's Final Comments at 4 (emphasis added).

⁶⁰ STOP B2H's Final Comments at 30-33.

⁶¹ STOP B2H's Final Comments at 5, 30.

⁶² Second Amended 2019 IRP, Appendix D at 8.

2024, and the prices established for the forthcoming Jackpot Solar generating facility, indicate
 that the Mid-C is an unreliable source of long-term market purchases.⁶³ Idaho Power
 disagrees.

With respect to the reference to NWPCC's Assessment, Idaho Power is a stakeholder in NWPCC processes and studies, which provide the region with useful information to assist in planning decisions. Typically, Idaho Power would have included an analysis of this report Appendix D; however, this Assessment had not yet been released when the Company developed Appendix D in this case. As a result, the Company will briefly summarize its understanding of the implications of the NWPCC Assessment here.

10 By way of background, the focus of the NWPCC Assessment is on electric utilities in the Northwest United States and their resources.⁶⁴ The study makes only limited allowances 11 12 for the transmission connectivity of the region and independent power producers within the 13 region. More critically for Idaho Power, the NWPCC Assessment continues to show that the 14 primary issues faced by the Northwest, on average, are in the winter months. Figure 1, below, 15 shows that the severity of loss of load expectation ("LOLE") in July and August are dwarfed 16 by events in the winter months. The Northwest's primary issue remains in the winter-not 17 during Idaho Power's peak summer season in late June and early July.

⁶³ STOP B2H's Final Comments at 30.

⁶⁴ NWPCC, Pacific Northwest Power Supply Adequacy Assessment for 2024 at 24 (Oct. 31, 2019) <u>https://www.nwcouncil.org/sites/default/files/2024%20RA%20Assessment%20Final-2019-10-31.pdf</u>.

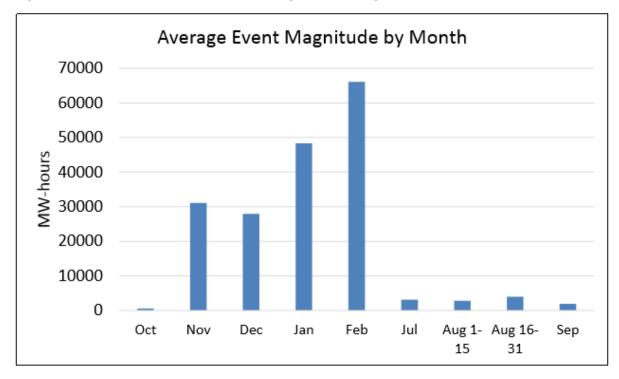


Figure 1: NWPCC Assessment of Average LOLE Magnitude⁶⁵

1 Looking forward strategically, the Northwest region is on a clean-energy trajectory and 2 the Company expects the region will address the winter LOLE risk with renewable energy, 3 such as optimally located renewables, optimized hydro, and storage solutions. These new 4 resources will address regional winter LOLE risk and eliminate the (already much less severe) 5 summer LOLE risk. In fact, solar-plus-storage and solar-plus-wind are even more effective at 6 addressing summer peak than they are at addressing winter peak. In the summer, once the 7 solar ramps down, there are only a few hours remaining until the late evening hours. Storage 8 can come in the form of short-duration batteries (which utilities such as Idaho Power can 9 combine with solar projects) or hydro generation (which has great amounts of capacity but 10 limited energy). B2H fits very well within these opportunities by enabling access via 11 transmission to these supporting resources.

⁶⁵ NWPCC, Pacific Northwest Power Supply Adequacy Assessment for 2024 at 15.

Winter LOLE risk is more challenging due to the dual morning and evening peaks before and after sun-down. Critically, this is the period during which transmission such as B2H is likely to play an even larger role by connecting remote renewable resources to load centers. While STOP B2H interprets the NWPCC Assessment as suggesting a lack of adequate market capacity, Idaho Power understands the report as reinforcing the need to improve access to power when and where there is heightened demand.

7 Next, with respect to Jackpot Solar, STOP B2H claims that this resource was identified as a more cost-effective resource than Mid-C. Idaho Power understands STOP B2H as 8 9 claiming that, by extension, market purchases are over-priced.⁶⁶ Idaho Power agrees the 10 Jackpot Solar resource is very cost-effective, which is why the Company executed a Power 11 Purchase Agreement ("PPA") to purchase the project's output. But the Company believes 12 STOP B2H is misguided in its implication that Mid-C has a static (and high-cost) price relative 13 to Jackpot Solar or other resources. Mid-C is, in point of fact, a market like any other, where 14 prices go up and down based on supply and demand. As such, Mid-C is not a single resource and should not be used to support the incorrect inference that B2H is a more costly resource 15 16 than solar, for example. Rather, B2H provides a different value to the Company's customers 17 in the form of a firm, and diverse, resource—for instance, by providing access to power in 18 those hours after the sun goes down.

Finally, STOP B2H claims that the Company included 1,800 MW of "phantom coal generation" selling into the Mid-C hub by including Boardman and Centralia throughout the 20-year planning period.⁶⁷ This claim is false. The data request referenced by STOP B2H asked for resources and resource retirements selected by AURORA. Retirement dates for

⁶⁶ STOP B2H's Final Comments at 5

⁶⁷ STOP B2H's Final Comments at 33.

1 the three plants mentioned were not selected by AURORA. These retirements were modeled

2 as follows:

- 3 Centralia 1 – December 2020 (1)
- 4 Boardman – End of Year 2020 (2)
- Centralia 2 December 2025 5 (3)

6 Notably, the Transalta natural gas units were retired December 2013 in the AURORA 7 resource table; therefore, they were not included in the analysis as STOP B2H claims. STOP 8 B2H also claims that the Company "zero[ed] out BPA's existing wheeling charges assessed 9 to Idaho imports from the PNW, by incorporating a phantom asset swap with BPA into the B2H cases."⁶⁸ Not only does STOP B2H provide no basis for its claim, the assertion is simply 10 11 not true. The Company modeled BPA's wheeling rate on the B2H segment in the AURORA

model.69 12

F. B2H and Transmission Path Constraints

13 STOP B2H objects to the Company's analysis of the path between the Northwest and 14 Idaho, and Idaho Power's treatment of the capacity across that path.⁷⁰ Specifically, STOP 15 B2H claims that the Company's capacity constraints are manufactured, stating that the 16 Company's actual transmission flows often exceed the existing transmission path's West-to-East commercial rating.⁷¹ Here, STOP B2H fails to understand how transmission capacity is 17 18 contracted for in the West, and the difference between a transmission line's commercial 19 transmission capacity and actual power flows. Contractual capacity defines the amount of 20 firm capacity that can be reserved on a transmission line, while actual power flows are just 21 that-the amount of power that actually flows on the path.

⁶⁸ STOP B2H's Final Comments at 33.

⁶⁹ Idaho Power reviewed its transmission assumptions in the IRP review process, and documented updates in Table 5.1 of the IRP Review Report. Areas of the table without information reflect no update was necessary. Wheeling charges with respect to B2H were modeled at \$2.83/MWh. Second Amended 2019 IRP, Attach. 3, 2019 IRP Review Report at 58.

⁷⁰ STOP B2H's Final Comments at 6.

1 The typical commercial path rating between the Northwest and Idaho (Path 14) in the 2 summer months is 1,200 MW. This means that the transmission provider cannot grant firm 3 transmission requests over and above 1,200 MW. It is true that, over the past few years, the 4 Company has seen actual flows exceeding this amount, and at times flow has exceeded 5 1,200 MW by hundreds of megawatts. This flow over 1,200 MW is called "adverse 6 unscheduled flow," which can be caused by several events, but is typically associated with 7 commercial schedules elsewhere experiencing opposing conditions-*i.e.*, the path is 8 scheduled but the power is not flowing. Controlling real power flow on a single path within an 9 interconnected power system is challenging and requires significant coordination between 10 utility real-time operations centers and the reliability coordinator. To be clear, the fact that 11 actual power flows exceed a commercial path rating does not mean that capacity constraints 12 do not exist. STOP B2H's argument (perhaps understandably) confuses the discrete physical 13 and contractual approaches to transmission planning and operation in the West.

With respect to the specific issue STOP B2H identifies, B2H will add 1,050 MW of West-to-East capability to Path 14 and will provide significant operational flexibility to Idaho Power.⁷² Adverse loop flow (such as the type that can lead to flows well in excess of path ratings) is becoming a significant operational issue and solving this problem by increasing the path rating is an ancillary benefit of B2H that the Company has not quantified in this IRP analysis.

20 Next, STOP B2H asserts that "there has not been a date that we could find, where 21 [Idaho Power] could not purchase the power it wanted from the Mid-C."⁷³ First, it is not clear 22 on what evidentiary basis STOP B2H rests its assertion. To verify STOP B2H's claim, one 23 would need to conduct a detailed examination of real-time grid operations to determine what

 ⁷² Second Amended 2019 IRP, Appendix D at 15.
 ⁷³ STOP B2H's Final Comments at 6.

1 power is procured from where at any given point to meet changing load. STOP B2H provided 2 no evidence of such examination. That said, Idaho Power can certainly attest that the grid 3 experiences significant stress and, in almost all cases, transmission capacity-not 4 generation-is the constraint. The Summer 2020 California rolling outages are prime 5 examples of this transmission constraint. On August 18, 2020, resources were available at 6 the Mid-C market hub; however, deliverability constraints (transmission) limited that market's 7 ability to provide support to the desert Southwest. This was indicated by the major price 8 spread that occurred on August 18, 2020, with the Mid-C price getting to about \$200 per MWh, 9 whereas the Palo Verde market hub (desert Southwest) price exceeded \$1,500 per MWh. 10 Second, Idaho Power would note that STOP B2H's statement concerning the apparent 11 adequacy of the Mid-C market and Idaho Power's ability to readily rely on such market 12 purchases appears to be in tension with STOP B2H's earlier questioning of the liquidity of the 13 Mid-C market hub.

14 STOP B2H raises concerns with Idaho Power's calculation and use of Transmission 15 Reliability Margin ("TRM") and Capacity Benefit Margin ("CBM"). In the mid-1990s, FERC 16 issued a series of orders that required transmission providers to calculate and post for sale 17 their Available Transfer Capacity ("ATC"). As part of that calculation, FERC determined that 18 it was important for the reliability of the system for utilities to create two margins that are 19 deducted from ATC: TRM and CBM. Over the past several decades, FERC and the North 20 American Electric Reliability Corporation ("NERC") issued orders and promulgated rules that 21 require specific calculations of TRM and CBM as inputs to the ATC methodology, the results 22 of which are now contained in Idaho Power's FERC-approved OATT. Regardless of STOP 23 B2H's concerns, Idaho Power follows and must continue to follow FERC-approved rules 24 related to calculation and applicability of TRM and CBM, which requires withholding TRM and 25 CBM amounts from its ATC.

Page 24 - IDAHO POWER COMPANY'S FINAL COMMENTS

1 STOP B2H further suggests that Idaho Power inappropriately holds back transmission capacity in the form of TRM.⁷⁴ As an initial matter, the Company has already addressed these 2 concerns in prior comments.⁷⁵ As stated above, Idaho Power is required by FERC to calculate 3 4 a certain amount of TRM for transmission paths on its system and withhold that amount from 5 its ATC. And to reiterate, TRM allows the Company to maintain adequate transmission 6 capacity to account for unscheduled flow, such as the adverse unscheduled flow mentioned 7 above. As described in its OATT, Idaho Power makes this capacity available for non-firm 8 usage and, when flows reach unmanageable levels, it is curtailed.

9 Next, STOP B2H claims that Idaho Power should eliminate "some or all" of the 10 330 MW of CBM by adding new resources within the Company's Balancing Authority Area ("BAA").⁷⁶ This argument echoes STOP B2H's prior comments, which argued that CBM can 11 and should be used as a resource to offset the need for B2H.⁷⁷ In Idaho Power's prior Reply 12 13 Comments, the Company provided a detailed discussion of the scope and purpose of CBM, 14 explaining that CBM is capacity set aside for system emergencies, but is nonetheless already included in the Company's IRP as part of the Company's Planning Margin.⁷⁸ Nonetheless, 15 16 STOP B2H now states that "Idaho Power misrepresented STOP [B2H]'s comments and invented a new undefined term 'emergency transmission' to belittle STOP [B2H]'s 17 suggestion."79 18

To be clear, Idaho Power did not belittle STOP B2H's suggestion by describing CBM
colloquially as "emergency transmission." Rather, the Company explained the function of

⁷⁴ STOP B2H's Final Comments at 6.

⁷⁵ Idaho Power's Reply Comments at 11-12.

⁷⁶ STOP B2H's Final Comments at 34.

⁷⁷ STOP B2H's Amended and Revised Opening Comments at 19 (April 7, 2020).

⁷⁸ Idaho Power's Reply Comments at 11.

⁷⁹ STOP B2H's Final Comments at 34.

1 CBM in an accessible manner. In contrast, the actual definition of CBM out of the NERC

2 glossary is as follows:

3 The amount of firm transmission transfer capability preserved by the transmission 4 provider for Load-Serving Entities (LSEs), whose loads are located on that Transmission Service Provider's system, to enable access by the LSEs to generation 5 6 from interconnected systems to meet generation reliability requirements. Preservation 7 of CBM for an LSE allows that entity to reduce its installed generating capacity below 8 that which may otherwise have been necessary without interconnections to meet its 9 generation reliability requirements. The transmission transfer capability preserved as 10 CBM is intended to be used by the LSE only in times of emergency generation deficiencies.80 11

12

13 In summary, CBM is, by definition, a transmission margin that is set aside for times of

14 emergency generation deficiencies and removal of the CBM from a transmission provider's

15 ATC is mandated by FERC.

With respect to STOP B2H's claim that adding new resources within Idaho Power's BAA would eliminate the need for a CBM "at no incremental cost," this assumption is incorrect.⁸¹ Whether it is more affordable to add one type of resource (such as B2H) over another (such as new generation within Idaho Power's BAA) is precisely the question that the IRP process is designed to answer. As the Company's portfolio analysis demonstrates, the cost of necessary resources in the absence of B2H would be far greater than the cost of building B2H.

Similarly, if Idaho Power were to replace the emergency reserve provided by CBM with another on-system resource, then the Company would be in precisely the same position for resource planning purposes—in need of generation to meet that same 330 MW—because emergency support not provided by CBM would need to be provided by something else. Thus, reducing or eliminating CBM simply moves the need for capacity from one bucket (serving

 ⁸⁰ NERC Glossary of Terms, available at: <u>https://www.nerc.com/files/glossary_of_terms.pdf</u>.
 ⁸¹ STOP B2H's Final Comments at 34.

load) to another bucket (planning margin), while having zero impact on the Company's overall
system need.

Finally, STOP B2H states that the Company has been selling 200 MW of the CBM to
BPA on a conditional firm basis since 2016.⁸² STOP B2H goes on to imply that such a
conditional firm sale violates the Company's OATT, and that STOP B2H intends to pursue the
issue through FERC's Enforcement Division.⁸³

Section 15.4 of Idaho Power's OATT requires Idaho Power to offer conditional firm
transmission service to its transmission customers when insufficient capacity exists on its
system to grant the customer's full transmission service request. Idaho Power and BPA
entered into these conditional firm service agreements and filed them with FERC in 2016.⁸⁴

11 STOP B2H appears to be confusing *conditional firm* service, which is subject to 12 significant curtailment limitations, with *firm* service, which must be available in all but 13 emergency conditions. Because CBM is designed to serve as emergency support, the 14 Company appropriately allows efficient use of this reserve when not needed for emergency 15 purposes, as required by FERC orders.

IV. PORTFOLIO DESIGN AND ANALYSIS

In its comments, Staff raises a number of concerns regarding the Company's portfolio
construction and risk analysis process, and requests additional clarification in the Company's
Final Comments. Staff also provides additional recommendations to enhance the 2021 IRP.⁸⁵
STOP B2H notes perceived deficiencies in the Company's stochastic risk analysis.⁸⁶ Parties'

- ⁸⁴ Idaho Power's agreements with BPA can be found in Idaho Power's FERC-approved OATT as Service Agreement Numbers 324 and 342.
- ⁸⁵ Staff's Final Comments at 22-31

⁸² STOP B2H's Final Comments at 34.

⁸³ STOP B2H's Final Comments at 34.

⁸⁶ STOP B2H's Final Comments at 24-25.

comments on the various portfolio development and analysis components are addressed in
 turn.

A. The Company Commits to Improving Portfolio Naming Conventions.

3 Staff strongly critiques the Company's naming conventions used in the portfolio 4 construction process, describing the nomenclature as "confusing."⁸⁷ Upon review, Idaho 5 Power recognizes that both the portfolio and table naming conventions in this *Second* 6 *Amended 2019 IRP* can be confusing. The Company commits to developing clearer 7 explanations and nomenclature in the future.

8 As parties have noted, the Second Amended 2019 IRP is the result of a highly 9 intensive review of Idaho Power's entire planning process and methodology, meaning that the 10 Company was heavily immersed in the details of the review process and subsequent analysis 11 over a compressed time period. In the interests of ensuring both transparency and accuracy, 12 the Company placed a greater emphasis on documenting each and every step of review and 13 analysis, and—in the process—overlooked the importance of easily understood naming 14 conventions. With the benefit of time and other parties' comments, the Company has 15 identified improvements that will be made to naming conventions and descriptions in future 16 IRP cycles.

Moving forward, the Company will make a concerted effort to better communicate and present analysis in the 2021 IRP, including through naming conventions, with full recognition that high-quality communication is the key that unlocks the complex and technical IRP process.

B. Risk Analysis

1. Idaho Power Agrees to Incorporate Qualitative Risk Measures in the 2021 IRP.

21 Staff's Final Comments note that the Company did conduct a qualitative evaluation of

⁸⁷ Staff's Final Comments at 22.

risk, but would have expected qualitative measures to be applied across all portfolios to
 yield portfolio-specific results.⁸⁸ Staff recommends that the Company report qualitative
 benefits and risks by portfolio in the 2021 IRP and in all IRPs going forward.⁸⁹

As Staff correctly noted, in Chapter 9 of the *Second Amended 2019 IRP*,⁹⁰ the Company identifies and discusses major qualitative risks as part of the portfolio analysis process, but the Company agrees with Staff that a comparison of these qualitative risks across portfolios would have been beneficial. Idaho Power commits to reporting qualitative benefits and risks by portfolio in the 2021 IRP.

2. Idaho Power Appropriately Conducted Stochastic Risk Analysis.

9 In its final comments, STOP B2H reiterates its claim that Idaho Power failed to 10 consider carbon risk in the stochastic analysis.⁹¹ STOP B2H further claims that, in this *Second* 11 *Amended 2019 IRP*, Idaho Power structured the stochastic analysis to bias the analysis 12 against all portfolios that were optimized under a high carbon cost future.⁹²

13 Contrary to STOP B2H's claims, Idaho Power looked extensively at carbon price 14 futures throughout the portfolio development process. STOP B2H suggests that Idaho Power 15 should have used stochastic risk analysis to evaluate carbon prices. Idaho Power disagrees. 16 The intent of stochastic analysis is to examine the risk associated with unpredictable or 17 uncertain variables, such as weather or water levels. In contrast, there are many real 18 examples of carbon prices curves from proposed or implemented policies. Idaho Power 19 believes that little would be gained from stochastic analysis of carbon pricing while, in contrast, 20 much can be learned from evaluating resource portfolios at various carbon price curves, as 21 the Company has done.

⁸⁸ Staff's Final Comments at 25.

⁸⁹ Staff's Final Comments at 26.

⁹⁰ Second Amended 2019 IRP at 124-126.

⁹¹ STOP B2H's Final Comments at 24.

⁹² STOP B2H's Final Comments at 25.

1 To that end, Idaho Power's Long-Term Capacity Expansion ("LTCE") modeling was performed under three natural gas price forecasts and four carbon price forecasts⁹³ to develop 2 3 optimized resource portfolios for a range of possible future conditions. Various carbon price 4 futures were further analyzed on select portfolios during the manual portfolio development 5 process. In fact, two of the three portfolio groupings selected for manual optimization were developed under a high-carbon price scenario,⁹⁴ precisely to account for a range of possible 6 7 policy futures. As such, the Company adequately evaluated carbon cost risk. Please see 8 Chapter 9 of the Second Amended 2019 IRP for the full discussion of carbon pricing in the 9 portfolio development process and stochastic risk analysis.

C. Idaho Power's 2021 IRP Modeling Will Be Able to Optimize Portfolios for the Company's System.

10 In its final comments, Staff reiterates the need to ensure that resource selections are 11 optimized for Idaho Power in particular and recommends the Company devote resources to 12 improve optimization techniques and address this issue in a 2021 IRP workshop.⁹⁵ The 13 Company agrees with Staff that the 2021 IRP should optimize resource buildouts within Idaho 14 Power's system. The Company, however, wishes to note the importance of a model's ability 15 to concurrently optimize resources for both Idaho Power's system and the broader Western 16 Electricity Coordinating Council ("WECC") to produce market prices and operating conditions 17 that are representative of specific modeled scenarios. This is an important distinction, as 18 resources selected for the WECC influence each portfolio's NPV for Idaho Power's system. 19 The rationale for, and benefits of, including the broader WECC are described below. To 20 conduct the 2021 IRP, Idaho Power will use the latest version of AURORA, which can achieve

⁹³ Second Amended 2019 IRP at 106.

⁹⁴ See Second Amended 2019 IRP, Table 8.5 at 110.

⁹⁵ Staff's Final Comments at 26.

simultaneous optimization of Idaho Power's system and the WECC. The Company will
discuss these updates to AURORA at upcoming meetings of the 2021 IRP Advisory Council.

D. Idaho Power Will Expand the Modeling Scenarios in the 2021 IRP.

3 Staff notes that, in the Company's Second Amended 2019 IRP, the Company included 4 a more diverse set of scenarios for consideration in developing and analyzing portfolios. 5 However, upon review of the data, Staff calculates the correlation of portfolio NPV among the 6 scenarios and concludes that, due to the high correlation between the gas scenarios, the 7 differences in portfolios were largely driven by the carbon cost component. Staff does not 8 object to this approach but recommends that more scenarios be used in the future to more 9 thoroughly evaluate risk. Ultimately, Staff recommends the Company implement a more 10 robust measure of cost risk for evaluating portfolios in the 2021 IRP.96

Idaho Power appreciates Staff's analysis and recommendations. For the 2021 IRP, the Company plans to adopt Staff's recommendation and will supplement its risk evaluation methods. For instance, the Company will plan to conduct more portfolio sensitivity analyses, which will allow Idaho Power to assess risks and scenarios that vary from those used to create the initial portfolios.

E. Idaho Power Manually Adjusted Portfolios to Optimize the Resources for Idaho Power's System.

Staff has asked the Company to clarify the manual portfolio adjustments, and
specifically how the Company applied the guiding principles used in the manual optimization
process.⁹⁷
To review, the LTCE model in AURORA selects the most cost-effective resources to

20 meet growing demand and system needs for the entire WECC region. This modeling was

⁹⁶ Staff's Final Comments at 26-29.

⁹⁷ Staff's Final Comments at 29. Idaho Power system resource selections for Tables 9.5 and 9.6 in the main IRP Report are presented in Technical Appendix C, pages 58-69.

1 designed to produce 24 portfolios under varying carbon cost and natural gas forecasts, and with and without the B2H transmission line.⁹⁸ Each run resulted in a different resource 2 3 selection for Idaho Power's system and a resource selection for the rest of the WECC region 4 (as part of optimizing for WECC as a whole). That is, each run identified resources needed 5 to cost-effectively serve the entire WECC and identified a resource portfolio for Idaho Power 6 as a subset of the WECC. Thus, while the resource additions and retirements developed by 7 AURORA in Portfolios 1-24 represent Idaho Power's system, the resource selections and 8 timing were nevertheless optimized for the entire WECC. The selection of resources and 9 timing of the buildouts for Portfolios 1-24 are shown on pages 47-57 of Technical Appendix C. 10 It is important for AURORA to account for all WECC-wide resources because the cost 11 to serve Idaho Power's system depends on the resources selected for the WECC, including 12 the resources selected within Idaho Power's system. This dependency occurs because 13 different WECC-wide resources impact market prices, which are calculated within the 14 AURORA model. Thus, different WECC resource selections outside of Idaho Power's system 15 result in variations to the NPV of Idaho Power's portfolio.

Notably, Idaho Power's average demand is approximately 2 percent of the WECC's overall average demand.⁹⁹ By optimizing for the WECC as a whole, the resource additions and retirements under these runs may not reflect the lowest cost for Idaho Power's system. To correct for these non-optimal portfolio costs caused by the AURORA LTCE designing for the WECC as a whole, rather than Idaho Power's system individually, Idaho Power performed a series of manual adjustments to identify the least-cost, least-risk portfolio based on Idaho

⁹⁸ Second Amended 2019 IRP at 107.

⁹⁹ While there are some exceptions, optimized portfolios tend to add resources as they are needed and generally only in the required quantities because overbuilding the system with additional resources often results in higher portfolio costs.

- 1 Power's system needs. Fortunately, the limitations in AURORA appear to have since been
- 2 resolved by Energy Exemplar, the model's developer.
- 3 To begin the manual optimization process, Idaho Power grouped the WECC-optimized
- 4 portfolios with similar resource buildouts and timing, both for B2H and non-B2H portfolios:

Table 1: WECC-Optimized Portfolios Selected for Manual Adjustments¹⁰⁰

Category	B2H Portfolios	Non-B2H Portfolios
Planning Gas, Planning Carbon (PGPC)	P(13), P(14)	P(1), P(2)
Planning Gas, High Carbon (PGHC)	P(15), P(16)	P(3), P(4)
High Gas, High Carbon (HGHC)	P(23), P(24)	P(11), P(12)

- 5 As an example, the table below shows the four WECC optimized portfolios that were grouped
- 6 to inform the PGPC manually optimized scenarios. The resource types and quantity are very
- 7 similar between the portfolios.

¹⁰⁰ Second Amended 2019 IRP, Table 8.5 at 110.

	Non	Non-B2H		B2H
Portfolio	Portfolio 1	Portfolio 2	Portfolio 13	Portfolio 14
Thermal	933	933	711	600
Wind	0	0	0	0
Solar	320	320	200	320
Battery	90	80	50	80
Demand Response	50	50	45	45
Transmission (B2H)	n/a	n/a	500	500
Coal Exits	-1,026	-1,026	-1,026	-1,026

Table 2: WECC-Optimized Portfolios grouped to inform PGPC Manually Optimized **Scenarios**

1

The three distinct portfolio groupings—or categories—reflect a wide range of natural 2 gas and carbon price futures and B2H and non-B2H alternatives, allowing Idaho Power the 3 opportunity to evaluate a variety of portfolios for manual optimization, rather than a narrower 4 selection of portfolios that looked somewhat similar in terms of resource selection and timinga critique of Idaho Power's manual adjustment process in the past.¹⁰¹ This selection of a 5 6 broader range of portfolios for manual optimization allowed the Company to determine if 7 further cost reductions were possible for Idaho Power's specific system needs.

8 The Company's manual adjustment process focused on identifying optimal exit 9 scenarios for the Company's Jim Bridger coal units. The first three scenarios evaluated three 10 different sets of Jim Bridger exit dates to apply to the new portfolio groupings (Non-B2H and 11 B2H for Planning Gas-Planning Carbon ("PCPG"), Planning Gas-High Carbon ("PGHC"), and 12 High Gas-High Carbon ("HGHC")). The guiding principles for adjusting portfolios based on 13 these scenarios appear on page 115 of the Second Amended 2019 IRP, also set forth below:

¹⁰¹ Second Amended 2019 IRP at 109-110.

1	Applying the same modeling constraints used within the AURORA model
2	during the WECC optimization (e.g., Bridger unit exits could not be earlier than
3	the dates identified in Scenario 1);
4	Utilizing the same resource types and approximate resource allocations
5	identified in the WECC-optimized LTCE portfolios;
6	• Resources were deferred and reduced where possible while maintaining a
7	planning margin of 15 percent; and
8	 No carbon emitting resources were added to the HGHC portfolios.
9	The following table and highlighted cells show how resources were adjusted in manual
10	optimization (Portfolios PGPC(1) and PGPC B2H (1)) compared to the WECC-optimized
11	portfolios included in the PGPC grouping (Portfolios 1, 2, 13, and 14). For instance, in PGPC
12	B2H (1), below, additional solar-especially when paired with battery storage-allows the
13	Company to significantly reduce selection of thermal resources, reducing overall costs.

Table 3: Resource Adjustments Between WECC-C Portfolios Under PGPC Scenario 1	Optimized and Manually Optimized			
Non-B2H B2H				

	Non-B2H			B2H		
Portfolio	<u>Portfolio</u> <u>1</u>	<u>Portfolio</u> 2	<u>PGPC</u> (1)	<u>Portfolio</u> <u>13</u>	<u>Portfolio</u> <u>14</u>	<u>PGPC B2H</u> (1)
Thermal	933	933	933	711	600	411
Wind	0	0	0	0	0	0
Solar	320	320	320	200	320	400
Battery	90	80	80	50	80	80
Demand Response	50	50	50	45	45	45
Transmission (B2H)	n/a	n/a	n/a	500	500	500
Coal Exits	-1,026	-1,026	-1,026	-1,026	-1,026	-1,026

14 Other examples of adjustments (upward or downward) in the quantity of resources can be

15 found by comparing the WECC-optimized portfolios (p. 46-57) to the manually optimized

portfolios (p. 58-69) in Technical Appendix C. The adjustments identified in the table above were ultimately reflected in the manually optimized portfolios, reducing the cost for Idaho Power's system. This process was utilized to manually adjust the PGPC, PGHC, and HGHC portfolios for three Jim Bridger exit scenarios, yielding 18 new portfolios (three scenarios applied to three different carbon/gas futures, both with and without B2H).

6 Once Idaho Power used manual optimization to identify the optimal (that is, least-cost) 7 exit scenario for Jim Bridger units, the Company performed a fourth manual adjustment in an 8 attempt to further refine the results of the first three scenarios, creating 8 additional portfolios 9 (portfolios developed under this fourth scenario exercise are denoted as "(4)" under each 10 carbon/gas planning future with and without B2H). In addition to the guiding principles applied 11 in the first three scenarios, the guiding principles on page 116 of the *Second Amended 2019* 12 *IRP*, set forth below, provided the sideboards for portfolio adjustments in scenario four:

- Large-scale combined cycle combustion turbine ("CCCT") units can, in some
 cases, be replaced with more scalable reciprocating gas engines, allowing a
 phased approach to adding flexible resources that reduces costs.
- Demand response can be accelerated and/or expanded to defer some types
 of resources.
- Depending on the portfolio builds, accelerating solar and battery resources and
 alternating with flexible resources can result in portfolio savings.
- Solar-plus-battery resources are often selected before solar-only resources
 because they allow a higher contribution to peak.

The table below shows how the Company adjusted Non-B2H and B2H portfolios PGPC(1) under the guiding principles described above. For instance, manual adjustments created Non-B2H PGPC (4) by adding one 300 MW CCCT in 2035 and additional reciprocating engines, as opposed to the two 300 MW CCCTs selected for Non-B2H

- 1 PGPC (1) in years 2029 and 2031. Testing the cost-effective adoption of flexible resources
- 2 at different sizes-smaller reciprocating engines versus one large CCCT-was an attempt to
- 3 decrease portfolio cost while accelerating solar and battery resources and reducing reliance
- 4 on thermal resources.

	Non-B2H		B2H		
Portfolio	PGPC(1)	PGPC (4)	PGPC B2H (1)	PGPC B2H (4)	
Thermal	933	911	411	389	
Wind	0	0	0	0	
Solar	320	360	400	440	
Battery	80	80	80	80	
Demand Response	50	50	45	45	
Transmission (B2H)	n/a	n/a	500	500	
Coal Exits	-1,026	-1,026	-1,026	-1,026	

Table 4: Resource Adjustments Between Manually Optimized PGPC Scenario 1 and Scenario 4

5 However, while the objective of the fourth scenario was to determine if an even lower-6 cost resource portfolio could be developed by testing the introduction and removal of certain 7 technologies, the Company found that this fourth scenario exercise did not produce a lower-8 cost portfolio compared to the prior three manually adjusted scenarios.

9 The Company believes that the process and examples in this section provide the 10 necessary insight into the systematic process the Company followed when making the manual 11 adjustments to the portfolios. In total, the manual adjustment process yielded 24 additional 12 portfolios that were further evaluated in the AURORA model to determine their NPV, the 13 results of which were shown in Tables 9.5 and 9.6 of the *Second Amended 2019 IRP*.¹⁰²

¹⁰² Second Amended 2019 IRP at 117-118.

F. Table 9.6 Provides the Relevant Basis for Identifying the Preferred Portfolio.

1 Staff was unclear what the data in Tables 9.5 and 9.6 in the *Second Amended 2019* 2 *IRP* represent and requests clarification from Idaho Power.¹⁰³ Idaho Power apologizes for the 3 confusion and recognizes that the descriptions do not offer full clarity. In short, and as 4 explained in more detail below, the two tables present the NPV of the different manually 5 adjusted portfolios, but each table offers a different point of comparison.

6 Specifically, Table 9.5 shows how each Idaho Power resource portfolio performs under 7 the four different planning futures, as influenced by the broader WECC-wide resources that 8 were identified during the LTCE model runs. As explained above, different non-Idaho Power, 9 WECC-wide resources impact market prices, which are calculated within the AURORA model. 10 Thus, different WECC resource selections outside of Idaho Power's system result in variations 11 to the NPV of each Idaho Power portfolio. Thus, to determine the NPV for each of Idaho 12 Power's resource portfolios, the Company ran each manually adjusted portfolio through a cost 13 model. This cost model evaluated the costs of the Company's portfolio under a particular 14 planning future, and also accounted for the influence of the non-Idaho Power, WECC-wide 15 resources on Idaho Power's portfolio costs.

Note, Idaho Power's manual adjustment process did not modify the non-Idaho Power WECC resources identified by AURORA in the LTCE resource modeling process. As a result, the non-Idaho Power resources used for each cost run were the same non-Idaho Power resources identified by the LTCE portfolio development process for that scenario. For instance, in the highlighted cell below, the HGHC(1) portfolio, examined in a PCPG future, evaluated the costs of Idaho Power's resource portfolio, as influenced by the non-Idaho Power

¹⁰³ Staff's Final Comments at 29.

- 1 resources identified by AURORA in planning for a HGHC future. That is, the non-Idaho Power
- 2 resources match the portfolio-not the future carbon and natural gas cost scenario.

NPV (\$ x 1000)	Planning Gas— Planning Carbon	High Gas— Planning Carbon	Planning Gas— High Carbon	High Gas— High Carbon
PGPC (1) Cost run of	+-,	\$7,426,379	\$8,233,137	\$9,440,332
PGPC (2) Idaho Powe HGHC(1)	f \$6,273,071	\$7,246,081	\$8,490,274	\$9,625,390
PGPC (3) resources, influenced	\$6,284,277	\$7,277,944	\$8,431,678	\$9,560,285
PGPC (4) by the full WECC	\$6,279,772	\$7,259,024	\$8,558,682	\$9,716,348
PGHC (1) (including	\$6,390,311	\$7,319,067	\$8,032,346	\$9,067,148
PGHC (2) non-Idaho PGHC (2) Power	\$6,442,048	\$7,144,213	\$8,264,118	\$9,181,798
PGHC (3) resources), all of which	00 452 444	\$7,181,508	\$8,242,129	\$9,151,410
PGHC (4) were	\$6,294,814	\$7,359,094	\$8,091,963	\$9,277,557
HGHC (1) identified under high	\$7,469,519	\$7,934,725	\$8,635,143	\$9,153,185
HGHC (2) gas, high	\$6,987,986	\$7,521,331	\$8,665,974	\$9,374,281
HGHC (3) no B2H	, \$7,043,235	\$7,575,393	\$8,654,276	\$9,326,503
HGHC (4)	\$6,855,447	\$7,783,286	\$8,595,740	\$9,639,967
PGPC B2H (1)	\$6,239,229	\$7,436,314	\$8,389,315	\$9,634,337
PGPC B2H (2)	\$6,267,445	\$7,285,695	\$8,662,735	\$9,863,352
PGPC B2H (3)	\$6,267,257	\$7,327,131	\$8,650,207	\$9,858,607
PGPC B2H (4)	\$6,247,768	\$7,457,533	\$8,453,137	\$9,705,863
PGHC B2H (1)	\$6,342,373	\$7,377,938	\$8,113,174	\$9,290,421
PGHC B2H (2)	\$6,326,907	\$7,223,445	\$8,356,141	\$9,518,984
PGHC B2H (3)	\$6,325,327	\$7,260,956	\$8,336,880	\$9,508,616
PGHC B2H (4)	\$6,231,882	\$7,378,575	\$8,244,490	\$9,576,761
HGHC B2H (1)	\$6,627,133	\$7,560,819	\$8,321,638	\$9,377,658
HGHC B2H (2)	\$6,551,203	\$7,370,092	\$8,519,476	\$9,591,880
HGHC B2H (3)	\$6,549,962	\$7,402,601	\$8,507,236	\$9,581,960
HGHC B2H (4)	\$6,505,943	\$7,500,370	\$8,259,364	\$9,394,863

Table 5: Table 9.5 in Second Amended 2019 IRP manually built portfolios, NPV years 2019–2038 (\$ x 1,000)

3

In examining the results of this cost modeling, the Company noted that very similar

4 Idaho Power resource portfolios occasionally yielded cost differences under the same

planning future. Thus, it appeared that the non-Idaho Power resources—rather than the cost of the Company's resource portfolios themselves—impacted the relative portfolio costs. As a result, Table 9.5 is of limited utility in understanding how the cost of Idaho Power's different resource portfolios compare in a given planning future because the costs reflect, in part, differences in the broader WECC rather than the direct comparison of resources selected in each of the portfolios of Idaho Power's resources. This finding led the Company to develop Table 9.6, to control for the impacts of the non-Idaho Power resources in the broader WECC.

8 Table 9.6 shows how each of Idaho Power's resource portfolios performs under the 9 four different planning futures but allows for comparisons across the portfolios by holding the 10 non-Idaho Power resources within the WECC constant across portfolios and within different 11 futures. That is, when examining how each Idaho Power resource portfolio performed in a 12 particular natural gas and carbon cost future, with and without B2H, the Company used the 13 non-Idaho Power resources that were identified by AURORA in the LTCE runs for the future 14 being examined. This approach allowed Idaho Power to understand how the Company's 15 resource portfolios would be impacted by the development of non-Idaho Power buildouts, 16 where those buildouts aligned with the planning future under consideration. To perform this 17 analysis, the Company used the non-Idaho Power, broader WECC resources developed by 18 AURORA in the initial LTCE runs that corresponded to each of the eight futures being 19 examined (four combinations of planning/high gas and planning/high carbon, each analyzed 20 with and without B2H). This use of consistent non-Idaho Power buildouts from the broader 21 WECC to analyze the impacts on Idaho Power's manually adjusted portfolios is depicted in 22 the chart below, with each block of color using a single non-Idaho Power resource buildout in 23 the cost run.

Page 40 - IDAHO POWER COMPANY'S FINAL COMMENTS

NPV (\$ x 1000)		Planning Gas— Planning Carbon	High Gas— Planning Carbon	Planning Gas— High Carbon		gh Gas—High arbon
Portfolio PGPC (1)	<i>•</i> –	\$6,279,509	\$7,411,931	\$8,114,621		\$9,345,007
Portfolio PGPC (2)	resources e, no B2H	\$6,273,071	\$7,236,437	\$8,331,134		\$9,504,866
Portfolio PGPC (3)	wer resou case, no	\$6,284,277	\$7,269,646	\$8,292,583		\$9,443,642
Portfolio PGPC (4)	Power I	\$6,279,772	\$7,238,655	\$8,378,158		\$9,552,907
Portfolio PGHC (1)	o fi	\$6,400,413	\$7,334,372	\$8,032,346		\$9,083,275
Portfolio PGHC (2)	cost run w/ impacts of non-Idano Po from planning gas, planning carbon	\$6,451,515	\$7,164,818	\$8,264,118		\$9,205,845
Portfolio PGHC (3)	anni	\$6,462,698	\$7,201,220	\$8,242,129		\$9,176,938
Portfolio PGHC (4)	cts of is, pla	\$6,310,357	\$7,363,283	\$8,091,963		\$9,237,188
Portfolio HGHC (1)	mpacts ng gas, I	\$7,465,092	\$7,907,690	\$8,603,701		\$9,153,185
Portfolio HGHC (2)	n w r annir	\$7,000,131	\$7,508,566	\$8,642,228		\$9,374,281
Portfolio HGHC (3)	m pla	\$7,052,572	\$7,564,816	\$8,632,474		\$9,326,503
Portfolio HGHC (4)	from	\$6,918,876	\$7,819,991	\$8,652,244		\$9,639,967
Portfolio PGPC B2H (1)	\$6,239,229	\$7,392,339	\$8,091,379	es	\$9,349,587
Portfolio PGPC B2H (2)	\$6,267,445	\$7,248,819	\$8,357,392	sourc 2H	\$9,563,648
Portfolio PGPC B2H (3)	\$6,267,257	\$7,287,162	\$8,339,846	er res vith E	\$9,557,784
Portfolio PGPC B2H (4	4)	\$6,247,768	\$7,401,560	\$8,133,197	s of non-Idaho Power resources high carbon case, with B2H	\$9,386,236
Portfolio PGHC B2H ((1)	\$6,384,339	\$7,386,701	\$8,113,174	aho f n ca	\$9,238,667
Portfolio PGHC B2H (2)	\$6,360,212	\$7,232,682	\$8,356,141	on-Id: arbo	\$9,460,037
Portfolio PGHC B2H (3)	\$6,358,018	\$7,270,472	\$8,336,880	of nc igh c	\$9,452,539
Portfolio PGHC B2H ((4)	\$6,276,172	\$7,379,348	\$8,244,490	acts as, h	\$9,478,369
Portfolio HGHC B2H ((1)	\$6,688,060	\$7,603,598	\$8,339,690	/ imp igh g	\$9,377,658
Portfolio HGHC B2H ((2)	\$6,604,353	\$7,410,535	\$8,546,168	cost run w/ impacts from high gas, h	\$9,591,880
Portfolio HGHC B2H ((3)	\$6,603,227	\$7,447,855	\$8,528,960	ost ri frc	\$9,581,960
Portfolio HGHC B2H ((4)	\$6,582,646	\$7,563,134	\$8,295,569	ō	\$9,394,863

Table 6: Table 9.6 in Second Amended 2019 IRP manually built portfolios, NPV years 2019–2038 (\$ x 1,000)

As shown above, the Company modeled the costs of each portfolio under each planning future using the non-Idaho Power, broader WECC buildout corresponding to that planning future (and presence of B2H), allowing the Company to see how the different portfolios performed on a head-to-head basis under each future condition. By examining each of the Company's various resource portfolios with the non-Idaho Power resources created under the same natural gas and carbon forecasts as the planning future being examined, the Company was able to perform a consistent analysis of the relative cost of each portfolio, distinct from the costs associated with non-Idaho Power resources. This table therefore
 formed the basis of the Company's Preferred Portfolio selection.

G. The Preferred Portfolio is the Least-Cost Option in the Most Likely Future Scenario, and Across the Average of All Examined Futures.

3 In evaluating the Company's Preferred Portfolio selection, Staff asked for a robust account of how the Company selected PGPC B2H(1) as the Preferred Portfolio.¹⁰⁴ Due to the 4 5 confusion between Tables 9.5 and 9.6, Staff relied on Table 9.5 for portfolio cost comparison, 6 which led Staff to conclude that the Company's Preferred Portfolio performed more poorly. 7 However, as explained above, Table 9.6 is the appropriate table to evaluate resource 8 additions needed to meet Company-specific resource needs because this table allows for 9 isolated comparison of portfolio costs under different planning futures (gas, carbon, and B2H) 10 by holding the non-Idaho Power resources constant within those futures, and by using the 11 non-Idaho Power resources associated with those futures for the cost runs. For this reason, 12 Idaho Power relied on Table 9.6 as the basis for identifying the Preferred Portfolio.

Using Table 9.6, the Preferred Portfolio, PGPC B2H(1), was the lowest-cost portfolio in a PGPC future. It also performed well (second lowest cost) in a PGHC future. Not all futures have equal probability of occurrence and the Company considers the results of the planning forecasts to be more significant.

While there were other portfolios that performed better than the Preferred Portfolio in high gas futures, these portfolios (such as PGHC(1)) performed poorly in the more probable planning future. PGHC B2H(4) performed worse than the selected Preferred Portfolio in all but the HGPC future. Notably, no other portfolio outranked the selected Preferred Portfolio when averaging the rank across all four futures. Thus, the Preferred Portfolio was both the

¹⁰⁴ Staff's Final Comments at 30-31.

first-ranked option in the planning case, as well as the best overall rank across the fourpotential futures.

V. SUPPLY-SIDE RESOURCES

A. Idaho Power's Action Plan Reasonably Includes a 2022 Exit Date for Valmy Unit 2.

3 Several parties comment on the exit timing of Valmy Unit 2 ("Valmy"). While Staff does 4 not directly oppose early retirement of Valmy, Staff asks the Company to change its Action 5 Item to reflect a Valmy exit in 2025 until further analysis has been performed. Staff also asks the Company to study a 2022 Valmy retirement date in the 2021 IRP.¹⁰⁵ CUB notes its 6 7 appreciation for the analytical adjustments that led to the accelerated retirement date (2022) 8 for this coal plant and recommends that the Commission acknowledge this action item.¹⁰⁶ 9 Lastly, Renewable Northwest requests that Idaho Power conduct a transparent stakeholder process to provide input and feedback for the Valmy study.¹⁰⁷ 10

11 The Company appreciates Staff's perspective and recommendation to reflect a 2025 12 exit date for Valmy, given that more analysis will be performed. While Idaho Power's analysis 13 in the Second Amended 2019 IRP supports the 2022 Valmy exit date for purposes of the IRP, 14 the Company shares Staff's concern that more analysis is needed to support a final decision 15 on the appropriate exit date. Crucially, Idaho Power selected the 2022 exit date in this case 16 based on the results of the cost modeling utilized to evaluate all resource selections in the 17 Second Amended 2019 IRP. In the 20-year look of the IRP, the earlier exit for Valmy shows 18 cost savings over the 2025 exit date. Idaho Power felt it would be inappropriate to ignore this 19 finding and, instead, use a more costly date for long-term planning purposes. As a result, 20 Idaho Power chose to reflect the optimal exit date revealed in the IRP process, while also

¹⁰⁵ Staff's Final Comments at 31.

¹⁰⁶ CUB's Final Comments at 3 (Jan. 8, 2021).

¹⁰⁷ Renewable Northwest's Final Comments at 4-5.

recognizing the need to verify the cost-optimal and risk-minimizing exit date for Valmy through
 additional near-term analysis, including an analysis on potential system reliability impacts.

.

3 In the alternative, Idaho Power could, per the Commission's approval of Staff's 4 recommendation, change the Action Plan to reflect a 2025 exit date for Valmy. It should also 5 be noted that Idaho Power is required to provide 15 months' notice to its ownership partner, 6 NV Energy, prior to exiting Valmy. Therefore, this gives the Company until September 2021 7 to provide NV Energy with notice of a year-end 2022 exit date. This timing will allow for the 8 supplemental Valmy-specific analysis and the 2021 IRP to be complete prior to any action 9 being taken regardless of whether the Commission determines a 2022 or 2025 exit date is 10 appropriate within the Second Amended 2019 IRP.

Moving forward, the feasibility of a 2022 Valmy exit date is being further analyzed to determine near-term impacts to reliability and economics, to confirm that the timing decision will minimize costs and risks for customers. In response to Renewable Northwest's request for a transparent stakeholder process, the outline of the Valmy study scope will be presented at the 2021 Integrated Resource Plan Advisory Council ("IRPAC") meeting on February 9th, during which time Idaho Power will seek comment.

B. Idaho Power Appropriately Accounted for Jim Bridger Retirement and Fixed Operating Costs.

17 CUB's opening comments stated that the Company has not explained the connection 18 between a second Jim Bridger unit retirement and the anticipated 2026 in-service date for 19 B2H.¹⁰⁸ In its final comments, Staff agrees with CUB's assessment and requests further 20 justification for this claim.¹⁰⁹ To clarify, exiting the second Jim Bridger unit results in a resource 21 deficiency and, therefore, is not possible without the addition of other resources to Idaho 22 Power's system. The Preferred Portfolio shows that this deficiency is addressed in the most

¹⁰⁸ CUB's Opening Comments at 8 (Apr. 2, 2020).¹⁰⁹ Staff's Final Comments at 31-32.

cost-effective way by B2H. Other portfolios allowed for the exit from the second Jim Bridger
unit in 2026 with the addition of resources other than B2H, but these portfolios were not leastcost.¹¹⁰

Staff asks the Company to assess the fixed O&M cost inputs to AURORA to clarify
which costs are associated with Idaho Power's versus PacifiCorp's share of the Jim Bridger
plant. Staff further asks the Company to explain why these costs differ, and to what extent.
Staff also asked the Company to weigh in on whether these two values should be the same
in future IRPs, or whether there is a reason they should be allowed to differ.¹¹¹

9 Regarding fixed costs in AURORA, Idaho Power developed the fixed costs for Idaho 10 Power's one-third share of the plant, whereas the AURORA model vendor developed the fixed costs for PacifiCorp's two-thirds share. The Company typically does not adjust model vendor 11 12 inputs for other companies' units because other companies may have different O&M versus 13 capital upgrade methodologies or different regulatory approaches. Idaho Power remains 14 responsible for ensuring that it is calculating its best estimate of the costs that the Company 15 will incur. While Idaho Power appropriately relied on actual fixed O&M costs as the basis for 16 the Company's modeling, the Company does not necessarily believe that there is only one 17 correct method to estimate different companies' future fixed costs.

Lastly, Staff requests an update from the Company on any planned or actual negotiations with PacifiCorp regarding exit dates for Jim Bridger.¹¹² Idaho Power has participated in discussions with PacifiCorp on different exit dates in both companies' respective IRPs for the units at the Jim Bridger plant, but the parties have not come to terms on exit dates. The Company commits to updating the Commission with material developments as negotiations progress.

¹¹⁰ Idaho Power's Reply Comments at 38.

¹¹¹ Staff's Final Comments at 32.

¹¹² Staff's Final Comments at 32.

C. Idaho Power Agrees that the Exit from Boardman Cannot Be Acknowledged Because the Action Item Has Already Occurred.

1 CUB fully supports the Company's decision to exit from the Boardman coal plant. 2 However, CUB believes that, since this is a completed action, it should not be acknowledged 3 by the Commission as a part of this IRP.¹¹³ Idaho Power agrees that the Action Item related 4 to Boardman does not need acknowledgement as it has since passed. Idaho Power included 5 this Action Item when the Company filed the *Second Amended 2019 IRP* in October 2020, as 6 the December 2020 exit from Boardman had not yet occurred.

D. Idaho Power Reasonably Calculated the Capacity Value of Solar Under the Circumstances of This Case.

Staff remains concerned that Idaho Power is not in compliance with Order No. 16-326,
which addressed how different companies would model the capacity value of solar in IRP

9 proceedings.¹¹⁴ As a result, Staff recommends that the Company either extrapolate from

10 available data in order to implement the Effective Load Carrying Capability ("ELCC") method,

11 or revert to the Company's former capacity factor ("CF") approximation method.¹¹⁵

12 In Idaho Power's Reply Comments, the Company provided a detailed response to 13 Staff's concerns regarding the Company's compliance with Order No. 16-326, and explained 14 how the Company arrived at the current approach to determining the capacity value of solar.¹¹⁶

15 To briefly reprise, Idaho Power's previous CF approximation method was used because, at

16 the time, the Company had no actual on-system solar data on which to base more detailed

17 capacity calculations.¹¹⁷ However, the Commission specifically noted that there was no

¹¹³ CUB's Final Comments at 4-5.

¹¹⁴ Staff's Final Comments at 16-17.

¹¹⁵ Staff's Final Comments at 17.

¹¹⁶ Idaho Power's Reply Comments at 40-43.

¹¹⁷ In the Matter of Pub. Util. Comm'n of Or., Investigation to Explore Issues Related to a Renewable Generator's Contribution to Capacity, Docket UM 1719, Idaho Power's Opening Testimony of Rick Haener, Idaho Power/100, Haener/5 (Dec. 14, 2015) ("[C]urrently, there are no utility-scale solar PV projects connected to Idaho Power's system; consequently, no actual PV generation data is available[.]"); see also Idaho Power's Reply Comments at 41.

evidence that the CF approximation method would continue be a reasonable approach at
higher solar penetration levels.¹¹⁸ Indeed, the Commission anticipated that, as renewable
penetration levels increased, utilities would eventually move to the ELCC calculation.

4 In this case, Idaho Power was faced with a situation where neither approach was 5 tenable to serve long-term resource planning needs. As the Company went from zero solar 6 capacity to 289 MW of capacity in a single year, and as modeled portfolios included over 7 1,000 MW of new solar generation, the CF approximation method was demonstrably inadequate for modeling solar's capacity value at this scale.¹¹⁹ At the same time, the rapidity 8 9 of the solar penetration spike meant that there was inadequate longitudinal data to perform the ELCC calculation, which requires 3-5 years of operational data.¹²⁰ As a result, Idaho 10 11 Power made a good faith effort to bridge the gap between these methods, using a highly 12 reputable variation of the ELCC calculation developed by the National Renewable Energy 13 Laboratory ("NREL"). Again, Idaho Power presented this approach to the Company's IRPAC 14 in December of 2018 and highlighted the transition when the Company filed the IRP Update report in January of 2019.¹²¹ 15

16 Idaho Power recognizes Staff's concern that, regardless of the superiority of the 17 NREL's modified ELCC approach and the transparency with which the Company adopted this 18 new method, the solar capacity valuation method applied in this case does not squarely align 19 with the two methods identified by Commission Order No. 16-326. However, given the

¹¹⁸ In the Matter of Pub. Util. Comm'n of Or. Investigation to Explore Issues Related to a Renewable Generator's Contribution to Capacity, Docket UM 1719, Order No. 16-326 at 6 (Aug. 26, 2016) ("No evidence was presented as to the reasonableness of the CF approximation method at higher penetration levels.").

¹¹⁹ See Idaho Power's Reply Comments at 41.

¹²⁰ Extrapolating solar data to model more years for the analysis would be detrimental to the calculation because the outage rates of these plants and the necessary relationship between load and generation would be lost. While using such methodologies can be valuable in predicting the energy generated from a solar plant on a yearly basis, they should not be used for studies pertaining to reliability, or in this case, capacity contribution.

¹²¹ See Idaho Power's Reply Comments at 42.

1 Commission's own concern about the use of the CF approximation method in high solar 2 penetration contexts, and further given the unique circumstances preventing Idaho Power 3 from applying the traditional ELCC method, the Company complied with the intent of the 4 Commission's order to accurately model solar's capacity value and to apply a more rigorous, 5 nuanced approach as solar penetration increased.

6 To the extent that the Commission believes Idaho Power's approach to modeling 7 solar's capacity value in this case deviated from the Commission's prior order, Idaho Power 8 respectfully requests an exception from application of that order in this case. To be clear, 9 Idaho Power believes that continuing to use the previous CF approximation method in this 10 IRP, given the tremendous increase in solar penetration, would have yielded inaccurate 11 results. Thus, the Company's approach represented a good faith effort to reconcile the need 12 for more accurate modeling with the available data in order to adequately meet customers' 13 long-term planning needs.

Moving forward, the dilemma that Idaho Power faced in this case will be moot. Because of the time that has now passed since the first solar plant came online in late 2016, the Company will have collected sufficient data in advance of the 2021 IRP in order to implement the full ELCC method.

E. Idaho Power Reasonably Modeled Storage Resources Given the Scale of the Company's Service Territory.

18 Staff asserts that the Company limited the amount of standalone storage available for 19 selection in AURORA to 80 MW per year and limited the amount of storage that could be 20 paired with solar to 80 MW over the entire planning timeframe. Staff concludes that these 21 assumptions do not appear to be based on realistic technology limitations, citing an example

- 1 of a 250 MW battery project in California, and asks the Company to explain the reason behind
- 2 the limitations or remove these limits in future analyses.¹²²
- With respect to standalone storage, the Company believes there was a misinterpretation of the data in Staff's review of the AURORA database. The Company did not limit the battery storage amounts to 80 MW in the 2019 IRP. The table below shows the
- 6 storage solutions and total potential for each option modeled in the 2019 IRP.

Table 7: Storage Solutions Modeled in 2019 IRP

Category	Adoptable Resource Blocks (MW)	Total Potential (MW)
Lithium Ion Battery	5	180
Lithium Ion Battery Paired with Solar	10	30
Lithium Ion Battery Paired with Solar	20	20
Lithium Ion Battery Paired with Solar	30	30
Hydro Pumped Storage	500	500
Total Lithium Ion Battery		260
Total Hydro Pumped Storage		500
Total Storage Solutions		760

7 Further, Staff's example of the 250 MW LS Gateway project in California is not a 8 realistic example of a battery storage project for Idaho Power's modeling. Notably, the LS 9 Gateway project is, as of August 2020, the largest battery storage project in the world, and does not represent the typical scale of battery storage projects.¹²³ The project's size appears 10 11 to reflect the unique demands of its environment, where the 4-hours of energy storage 12 capacity at that scale can be used to meet California's scale of demand. To be clear, 13 California's demand exceeds that of Idaho Power's many times over. Operational battery 14 projects used by other utilities are more commonly in the range of 5-15 MW increments¹²⁴,

¹²² Staff's Final Comments at 18.

¹²³ PR Newswire, "LS Power Energizes Largest Battery Storage Project in the World, the 250 MW Gateway Project in California" (Aug. 19, 2020) <u>https://www.prnewswire.com/news-releases/ls-power-energizes-largest-battery-storage-project-in-the-world-the-250-mw-gateway-project-in-california-301114983.html.</u>

¹²⁴ Edison Electric Institute, *Leading the Way: U.S. Electric Company Investment and Innovation in Energy* Storage (Oct. 2018), available at https://www.eei.org/issuesandpolicy/Energy%20Storage/Energy Storage Case Studies.pdf.

showing that the LS Gateway project is far in excess of the norm for battery installations used
by a single utility.

With respect to solar-plus-storage, Idaho Power set a threshold of 80 MW in this case. Again, given the typical size of battery storage projects, as well as the lack of any current battery storage on Idaho Power's system, the Company believed that 80 MW was a reasonable threshold in this case. However, Idaho Power agrees to evaluate higher thresholds for solar-plus-storage in the 2021 IRP.

8 In sum, Idaho Power views storage solutions as an important part of the Company's

9 future and will continue to evaluate cost-effective storage solutions in the 2021 IRP.

F. Idaho Power Agrees to Model Hybrid Resources in Separate Categories in the 2021 IRP.

10 Renewable Northwest urges the Company to study emerging flexible capacity 11 resources, including hybrid resources such as wind-plus-battery and solar-plus-battery 12 options.¹²⁵ Idaho Power appreciates Renewable Northwest's recommendations and agrees 13 that it is important to evaluate hybrid resources in separate resource classes with multiple 14 defined dispatch characteristics. Indeed, during the manual adjustment process, Idaho Power 15 included solar-plus-battery in a separate category from standalone solar (though separate 16 categories were not used in the AURORA modeling process). For the 2021 IRP, Idaho Power 17 will model separate resource classes to address these concerns.

G. Idaho Power's Use of Placeholder Flexible Resources is Consistent with the Company's 2045 Clean Energy Goal.

18 Staff and Renewable Northwest note that the Company's Preferred Portfolio currently 19 includes acquisition of a new gas-fired plant in 2031, which would be inconsistent with Idaho 20 Power's goal to serve customers with 100 percent clean energy by 2045.¹²⁶ Staff asks the

¹²⁵ Renewable Northwest's Final Comments at 3.

¹²⁶ Staff's Final Comments at 19-20 and Renewable Northwest's Final Comments at 4.

Company to clarify if Idaho Power intends to build a gas plant in 2031, or intends to meet its
 2045 clean-energy goals—and, if the latter is true, asserts that the Company must modify its
 Preferred Portfolio so it "accurately reflects the Company's intentions."¹²⁷

4 As an initial matter, Idaho Power remains focused on its goal of 100 percent clean 5 energy by 2045. As Idaho Power has previously explained, the new natural gas generation 6 identified in the Preferred Portfolio is intended as a placeholder for flexible resources that can 7 meet system needs. This "surrogate resource" approach has also been taken by Portland 8 General Electric ("PGE") in that company's IRP, with the understanding that ongoing 9 technology development and cost changes will ultimately determine what the flexible resource 10 will be.¹²⁸ Thus, while there is a superficial incongruity between the Company's 2045 clean 11 energy goal and the current least-cost/least-risk Preferred Portfolio, the Company fully 12 anticipates technology advancements and associated cost declines will facilitate the 13 replacement of natural gas with clean, flexible resources.¹²⁹

14 Idaho Power's use of natural gas facilities as placeholder resources is also consistent 15 with the IRP's least-cost/least-risk planning requirements. On a levelized basis, natural gas 16 generation is currently the least-cost and most reliable form of dispatchable generation. While 17 Idaho Power is fully committed to achieving its 2045 goal, the Company is equally committed to least-cost planning-and, today, the resource that allows Idaho Power to balance 18 19 intermittent renewable energy resources in a reliable and cost-effective manner is natural gas. 20 Idaho Power would be remiss if it artificially selected more costly alternatives as part of its 21 least-cost Preferred Portfolio. Fortunately, as the solar and wind markets have demonstrated, 22 today's technology prices will not reflect those a decade from now. Idaho Power is motivated

¹²⁷ Staff's Final Comments at 20.

¹²⁸ In the Matter of Portland Gen. Elec. Co., 2019 Integrated Resource Plan, Docket LC 73, PGE's 2019 IRP at 70 (July 19, 2019).

¹²⁹ Staff's Final Comments at 19-20 and Renewable Northwest's Final Comments at 4.

to find a carbon-free solution, and will continue to thoroughly evaluate clean, flexible resource
options in all future IRPs.

To be clear, Idaho Power does not seek acknowledgment of a specific decision to build a natural gas plant in 2031; the Company seeks acknowledgment of its Action Plan, which was developed with the understanding that future flexible generation capacity will be necessary in 2031, and near the tail-end of the Company's 20-year planning period. The specific generation technology of these flexible resources does not impact the Company's Action Items.

9 As noted above, the challenge of balancing least-cost planning with a rapidly evolving 10 technology landscape, coupled with firm commitments to pursue clean energy, is not unique 11 to Idaho Power. While some companies, such as PGE, have explicitly designated resources 12 in their preferred portfolios as "flexible resources"—with the understanding that the specific 13 generation source will be identified closer to the development date—Idaho Power used the 14 current low-cost option of natural gas generation as the placeholder resource, as natural gas generation represents the type of capacity and renewable energy integration capability 15 16 needed at that time. As an alternative to modeling a natural gas plant, the Company is also amenable to designing a placeholder resource with the same flexibility as a natural gas plant, 17 18 but without the emissions, and clearly labeling it as a "placeholder flexible resource."

H. Idaho Power Appropriately Modeled Wind Resources' Costs and Capacity Contribution but Agrees to Update These Values in the 2021 IRP.

19 Staff expresses concern about the price of wind resources in the Company's *Second* 20 *Amended 2019 IRP*. Specifically, Staff recommends that, in the 2021 IRP, the Company 21 model the Production Tax Credit ("PTC") for wind to the extent it is technically achievable by 22 the Company to revise its Wyoming wind cost inputs.¹³⁰

¹³⁰ Staff's Final Comments at 21.

1 Staff's comments appear to assume that the reason wind resources were not selected 2 in the Second Amended 2019 IRP Preferred Portfolio was largely due to cost assumptions that could be mitigated through offsetting PTC benefits. However, a larger factor was wind's 3 4 limited contribution to meeting the Company's summer peak. Additionally, at the time Idaho 5 Power modeled the 2019 IRP, the PTC was assumed to expire in 2020, though the PTC has 6 since been reauthorized to extend through 2021.¹³¹ To address Staff's recommendations, 7 Idaho Power's 2021 IRP will update wind resources' capacity contribution to peak (in addition 8 to similar updates for solar), and will model the PTC for wind to the extent it is technically 9 achievable.

10 More generally, while Idaho Power appreciates Staff's support for using offsetting 11 customer benefits as a factor in resource planning, the Company notes that Staff's comments 12 in this case are inconsistent with Staff's position-and the Commission's recent 13 commentary—in the context of cost recovery. For example, when PGE timed the development of a new wind project to take advantage of PTCs, Staff advocated to limit associated power 14 cost recovery *precisely because* the project was timed to maximize PTC benefits.¹³² While 15 16 the Commission did not impose specific cost recovery limitations in that case, the Commission 17 suggested that it might reopen and condition recovery of such prudently incurred costs in a future proceeding.¹³³ 18

19 More recently, the Commission took a similar approach in PacifiCorp's general rate 20 case, docket UE 374, expressing the intent to limit future power cost recovery for wind projects

¹³¹ See Further Consolidated Appropriations Act, 2020, Pub. L. No. 116–94, 133 Stat. 2534, 3226 (Dec. 20, 2019) (Division Q includes the Taxpayer Certainty and Disaster Tax Relief Act of 2019).
¹³² In the Matter of Portland General Electric Company, Renewable Resource Automatic Adjustment Clause (Schedule 122) (Wheatridge Renewable Energy Farm), Docket UE 370, Staff's Reply Brief at 3 (July 15, 2020) (stating that the wind project "was largely driven[,] not by a near-term resource need, but rather, long-term economic benefits due to time-limited tax credits").
¹³³ Docket UE 370, Order No. 20-321 at 5 (Sept. 29, 2020) ("Though we find that the selection of the Wheatridge project was prudent, . . . this does not preclude further ratemaking adjustments related to the recovery of project costs for Wheatridge to appropriately allocate performance risks.").

1 timed to take advantage of PTCs.¹³⁴ Given the Commission's and Staff's prior regulatory

2 treatment of wind projects timed to maximize PTC benefits, Idaho Power would hope for

3 clarification that the Company would not be penalized for complying with Staff's request by,

4 for instance, limiting Idaho Power's future ability to recover prudently incurred costs.

I. Idaho Power Correctly Modified Its Modeling of Natural Gas Peaker Plants to Account for Start-Up Costs.

- 5 STOP B2H raises concerns over Idaho Power's decision to incorporate start-up costs
- 6 in the modeling for natural gas peaker plants—a change identified in the IRP review process
- 7 and applied in modeling the Second Amended 2019 IRP.¹³⁵ In support of the change, the
- 8 Company provided the following explanation in the 2019 IRP Review Report, which was
- 9 submitted alongside the Second Amended 2019 IRP:

10 Natural Gas Peaker Plant Start-Up Costs: The maintenance costs associated with 11 natural gas peaker plants were captured only as a variable cost applied directly to the 12 run time of the unit. Startup costs were not included, which resulted in more frequent 13 dispatch of the peaker plants and for shorter durations than expected. After identifying 14 the issue, startup costs were entered, resulting in a reduction in peaker dispatch and 15 more accurately reflecting a logical and expected outcome.¹³⁶

- 16 17 STOP B2H claims that including plant start-up costs means that Idaho Power
 - 18 deliberately adjusted the AURORA model to justify future gas replacements, as alternatives
 - 19 to the more expensive peaking plants.¹³⁷ STOP B2H further states that this modification goes
 - 20 against Executive Order 20-04, and that the Commission should therefore refuse to
 - 21 acknowledge this IRP.¹³⁸
 - 22 STOP B2H is mistaken. Modeling for natural gas peaker plants was adjusted to more
 - 23 accurately reflect the real costs incurred when dispatching a peaker plant. This change was

¹³⁷ STOP B2H's Final Comments at 29.

¹³⁴ In the Matter of PacifiCorp, dba Pacific Power, Request for a General Rate Revision, Docket UE 374, Order No. 20-473 at 54 (Dec. 18, 2020) ("[W]e will continue to look at [the wind projects'] performance and value in future power cost proceedings.").

¹³⁵ STOP B2H's Final Comments at 26-29.

¹³⁶ Second Amended 2019 IRP, Review Report at 6.

¹³⁸ STOP B2H's Final Comments at 29.

prompted by the Company's review process, during which time the Company discovered that gas peaker plants were not dispatching as expected. Faced with this anomaly, the Company's subject matter experts carefully reviewed natural gas peaker plant O&M costs—specifically start-up costs—then updated, tested, and documented the adjustment to the model. Rather than modifying the Company's AURORA model to justify new gas facilities, the Company's more nuanced analysis *disfavors* natural gas peaking plants by accounting for the more costly start-up process associated with peaking dispatch.

VI. DEMAND-SIDE RESOURCES

8 Demand-side resources, or demand-side management ("DSM") resources, including 9 energy efficiency ("EE") and demand response ("DR"), are important aspects of Idaho Power's 10 resource planning process and were included in the 2019 IRP. Idaho Power has a mature 11 portfolio of both EE and DR programs available to all customer sectors, and the Company has 12 achieved steady gains in DSM penetration over time. Staff and STOP B2H address the 13 Company's efforts around EE, DR, and Time-of-Use ("TOU") rate offerings, which the 14 Company addresses in turn.

A. Energy Efficiency

1. <u>Idaho Power Remains Committed to Pursuing Cost-Effective EE and Will Further</u> <u>Report on Its Response to Action Item 9.</u>

15 Staff's final comments indicate that the Company's response to Action Item 9,¹³⁹ in the

- 16 Company's Reply Comments, was not as direct nor as thorough as Staff had hoped. To
- 17 remedy this, Staff requests that, as part of the Company's 2019 IRP Update, the Company
- 18 review all piloted measures that the Energy Trust of Oregon ("ETO") has undertaken in the

¹³⁹ Action Item 9 is a reference to the Action Plan of the Company's 2017 IRP, which stated "continue the pursuit of cost-effective energy efficiency." The Commission acknowledged the Action Item with the following modification: "In its 2019 IRP Idaho Power will report on future expanded energy efficiency opportunities and improvements to its avoided cost methodology." (Order No. 18-176 at 16.)

last three years and report on whether the Company has considered them, what research was
 conducted to look into these measures, whether there has been a decision on the inclusion
 of these measures, and what the determination is to date.¹⁴⁰

4 Idaho Power periodically reviews ETO's and other utilities' activities to identify new 5 cost-effective measures or programs that might benefit customers in the Company's service 6 area and is amenable to providing a review of how ETO's piloted measures compare to the 7 Company's existing programs. The Company recognizes that sharing the specific results of 8 the analysis recommended by Staff may help inform potential program changes in the 9 Company's EE portfolio. Therefore, the Company commits to a review of ETO's piloted 10 measures from 2018-2020, and to share the results of the review with its Energy Efficiency 11 Advisory Group ("EEAG") during a 2021 EEAG meeting. With respect to the timing of 12 reporting to the Commission, because Idaho Power is seeking a waiver from the need to file 13 an IRP Update in this case (see below) the Company commits to report on this review and 14 the feedback from the EEAG in the 2021 IRP.

Idaho Power is committed to the pursuit of cost-effective EE, and that commitment has been demonstrated by the Company's sustained efforts and program activity. Idaho Power has also expanded the IRP process to include an EE subcommittee as part of the 2021 IRP, which includes a variety of stakeholders, including Staff and STOP B2H, with the purpose of helping to guide the Company's approach to including EE potential in the 2021 IRP.

2. EE Savings Have Grown Steadily Over Time.

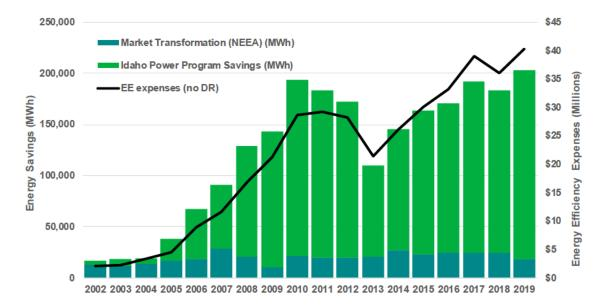
21 STOP B2H claims Idaho Power's energy savings have remained relatively static 22 since 2015 and actually have declined since 2010.¹⁴¹ STOP B2H is incorrect. In 2019,

¹⁴⁰ Staff's Final Comments at 9-10.

¹⁴¹ STOP B2H'S Final Comments at 45.

1 Idaho Power achieved its highest EE savings since the Idaho Energy Efficiency Rider was 2 established in 2002.¹⁴² Idaho Power has seen steady growth, with energy savings growing 3 from 162,533 MWh in 2015 to 203,041 MWh in 2019—a 25 percent increase since 2015. 4 These savings were achieved over a period with significantly declining DSM alternate 5 costs, which decreased by more than one-half between the 2011 IRP and 2019 IRP. This 6 data point proves that the Company has continued to support cost-effective EE even when 7 energy savings assumptions for a variety of measures reduced over time. Figure 2 is from 8 the Company's 2019 DSM Annual Report, highlighting savings achievement from 2002 9 through 2019 and, in particular, showing the steady growth in savings achievement since 10 2013.

Figure 2: Annual energy savings and energy efficiency program expenses, 2002–2019 (MWh and millions [\$])¹⁴³



11 Further, the following chart from the NWPCC illustrates regional trends in EE from

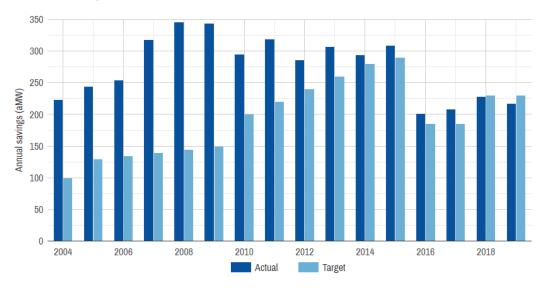
12 2004 to 2019 and shows that, not only has regional EE savings potential decreased since

¹⁴² In the Matter of Idaho Power Company's Request for Cost-effectiveness Exceptions for Specific Demand-Side Management Electric Measures and Programs, Docket UM 1710, Idaho Power Company's 2019 Demand-Side Management Report at 1 (Apr. 1, 2020).
 ¹⁴³ Docket UM 1710, Idaho Power Company's 2019 Demand-Side Management Report at 5.

- 1 2016, but the regional savings achieved by utilities have remained the same or declined
- 2 since 2010. In contrast, Idaho Power's savings have re-bounded since 2013, with savings
- 3 steadily increasing in recent years, unlike the rest of the region.

Figure 3: Northwest Power Council's Regional Energy Efficiency Targets¹⁴⁴

The region's utility-funded savings have exceeded the Council's annual efficiency targets from 2004-2017, with 2018-2019 the only shortfalls.



3. Idaho Power's EE Targets Are Consistent with Industry Standards.

4 STOP B2H further asserts that the Company's EE targets are set too low, thereby 5 impacting resource forecasting needs.¹⁴⁵ In response to stakeholder feedback and the 6 Company's commitment to pursue all cost-effective EE, Idaho Power modified its EE 7 potential as part of the 2019 IRP to include utilization of the AURORA model. The model 8 could then screen and potentially select additional EE bundles, above the EE amounts already 9 identified as achievable economic potential in the third-party Potential Study (described above 10 and in more detail below). The AURORA model did not select any of the higher-cost EE 11 bundles.

 ¹⁴⁴ NWPCC, *What have the region and Council achieved*? (2021), available at: https://www.nwcouncil.org/energy/energy-topics/energy-efficiency.
 ¹⁴⁵ STOP B2H's Final Comments at 46.

1 The Company's historical approach to EE savings potential in the IRP is consistent 2 with industry standards. The achievable economic potential is based on a rigorous 3 assessment of the available EE potential in Idaho Power's service area, conducted by an 4 experienced third-party consultant using industry-standard methods. For the 2019 IRP and 5 the forthcoming 2021 IRP, Idaho Power has contracted with Applied Energy Group ("AEG"), 6 which has significant experience and expertise in developing EE potential studies. AEG has 7 done this precise work for many utilities and also has prior experience developing potential 8 studies for Idaho Power.

9 To perform the Potential Study analysis for the 2019 IRP, AEG used the following 10 approach:

(1) Performed a market characterization to describe sector-level energy use for the
 residential, commercial, industrial, and irrigation sectors for the base year of the
 study. This included using Idaho Power data and other secondary data sources,
 such as data from the U.S. Energy Information Administration ("EIA").

(2) Developed a baseline projection of energy consumption and peak demand by
 sector, segment, and end use for the time period of the study.¹⁴⁶

- 17 (3) Defined and characterized several hundred EE measures to be applied to all
 18 sectors, segments, and end uses.
- 19 (4) Estimated technically achievable potential of EE measures in terms of energy and
- 20 peak demand impacts from those measures for the time period of the study.
- 21 (5) Determined the achievable cost-effective EE using avoided cost information from
- 22 Idaho Power as the threshold value of EE.

¹⁴⁶ Sector refers to the customer type (*i.e.*, residential, commercial, industrial, irrigation), while segment refers to the customer electricity type (*e.g.*, home type, school, retail or industrial Standard Industrial Classification code).

1 The Company is expanding on its experience with EE bundling and EE selection 2 through AURORA as part of the 2021 IRP. Initial discussion with stakeholders through the 3 EE subcommittee indicates a preferred approach of including achievable economic 4 potential from the Potential Study with additional, selectable-by-AURORA bundles. Idaho 5 Power looks forward to working closely with the IRPAC to further refine how EE potential 6 is modeled in the 2021 IRP.

B. Demand Response

1. The Cost of Future DR Will Be Re-Evaluated in the 2021 IRP.

7 Staff asks for further explanation on the Company's levelized cost of capacity ("LCOC") 8 for DR resources in the 2019 IRP. Staff suggests modeling expanded DR based on real 9 programmatic approximations or, alternatively, using LCOC estimates to represent 10 incremental increases of DR.¹⁴⁷ Idaho Power appreciates Staff's concurrence that it may 11 be unreasonable to assume expanded DR could be added at the same LCOC as existing 12 resources. The Company detailed its assumptions for the LCOC of DR in response to 13 Staff's Data Request 41 and again in the Company's Reply Comments. The Company 14 explained that DR, as a customer-based program, is difficult to simulate with respect to future costs, particularly more than a decade into the future.¹⁴⁸ The Company understands 15 16 Staff's perspective and commits to providing a detailed explanation of any cost estimates 17 used in the LCOC for DR in the 2021 IRP.

2. Idaho Power is Appropriately Procuring DR to Meet Peak Capacity Need.

18

STOP B2H continues to note that Idaho Power's DR capacity has decreased since 19 2012 and claims that this decrease demonstrates that the Company's DR efforts are "half-20 hearted" and that the Company seeks to avoid clean-energy commitments.¹⁴⁹

¹⁴⁷ Staff's Final Comments at 14.

¹⁴⁸ Idaho Power's Reply Comments at 59. ¹⁴⁹ STOP B2H's Final Comments at 48.

1 While STOP B2H is correct that DR capacity decreased since 2012, STOP B2H 2 overlooks the reason for the decrease. To be clear, Idaho Power's DR programs were 3 designed specifically to avoid or delay the need to build new supply-side peaking 4 resources within very limited peak hours and days. In 2012, the Company's analysis 5 showed that there would be no capacity deficit in peak hours over the next several 6 vears.¹⁵⁰ Idaho Power therefore temporarily suspended its DR programs to avoid 7 spending customer money on a resource that was not needed. In a subsequent 8 proceeding opened to examine the Company's DR programs, the parties and the 9 Commission agreed that the Company would not add new DR programs in years when the 10 Company does not anticipate peak-hour capacity deficits.¹⁵¹ While STOP B2H criticizes 11 the Company for relying on the 2013 settlement agreement, the Company believes that its compliance is appropriate.¹⁵² Idaho Power's would like to point out that its 2019 DR 12 13 capacity as a percent of system peak remains significantly higher than most utilities in 14 spite of a decrease. Figure 4 below compares Idaho Power's DR capability compared to 15 other investor-owned electric utilities.

¹⁵⁰ In the Matter of Idaho Power Company, Staff Evaluation of the Demand Response Programs, Docket UM 1653, Order No. 13-482, Appendix A at 1 (Dec. 19, 2013).
¹⁵¹ Order No. 13-482 at 3.
¹⁵² STOP B2H's Final Comments at 45; Order No. 13-482 at 3.

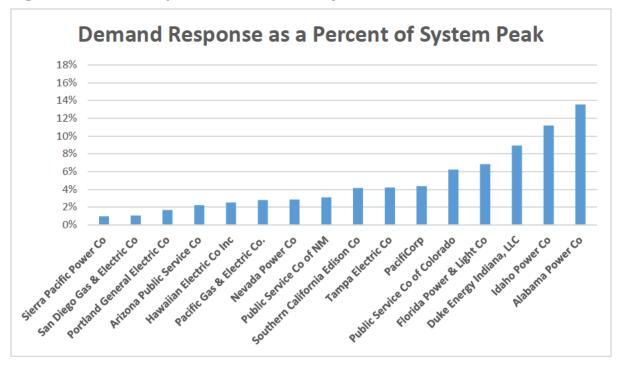


Figure 4: Demand Response as a Percent of System Peak¹⁵³

Finally, STOP B2H protests the lack of new DR for 10 years based on the Preferred Portfolio.¹⁵⁴ In the *Second Amended 2019 IRP*, a capacity deficit is not identified until 2026, and that deficit is met through a resource with broader availability than DR. The Company's IRP analysis indicated that, with the current level of DR on the system (11 percent of Idaho Power's all-time system peak), additional DR capacity does not serve as the lowest-cost resource until 2030.¹⁵⁵

3. Idaho Power Will Continue to Explore the Potential for Future DR Programs.

7

8

CUB generally supports the Company's change in DR modeling, which modified the treatment of DR from being the "lender of last resort once the Company's reserves

¹⁵³ U.S. Energy Information Administration, Annual Electric Power Industry Report, Form EIA-861 detailed data files (Oct. 6, 2020), available at: <u>https://www.eia.gov/electricity/data/eia861/</u>. Please note that the figure includes data from investor-owned electric utilities only.
 ¹⁵⁴ STOP B2H's Final Comments at 45-46.
 ¹⁵⁵ Second Amended 2019 IRP at 15.

were in deficit," to being modeled as "a resource to offset peak load[.]"¹⁵⁶ However, CUB
 recommends that the Company explore winter DR programs to meet winter peak loads.¹⁵⁷

While the Company appreciates CUB's recommendation in principle, on Idaho Power's system, meeting summer capacity deficits generally means that winter capacity deficits do not exist. That said, if a capacity deficit develops with respect to the Company's winter peaks, Idaho Power is open to future modifications of its DR analysis and balancing assumptions to reflect these changing needs.

8 CUB also notes that DR has the potential to provide ancillary services that may be 9 worth evaluating in the future, particularly as Idaho Power exits thermal generation and integrates more variable energy resources.¹⁵⁸ Idaho Power has previously reviewed the 10 11 potential for its existing DR programs to provide ancillary services, and filed a report with the Commission as part of evaluating the Company's DR programs in 2014.¹⁵⁹ This review 12 13 determined that current DR programs could be used only for the non-spinning portion of 14 the Company's Contingency Reserve Obligations ("CRO"). The report concluded that the 15 operational and compliance risks outweigh the benefits of using DR as CRO for the 16 following reasons:

- 17 (1) the economic benefit of using DR as CRO is too small to provide incentives
 18 at a level that would attract participation and cover program costs;
- (2) the risks for failure to meet NERC standards is far greater than the economic
 benefit that might be achieved;
- (3) the period of testing that would be required to provide operational certainty of
 compliance with NERC and WECC requirements would necessitate carrying

¹⁵⁶ CUB's Final Comments at 3.

¹⁵⁷ CUB's Final Comments at 4.

¹⁵⁸ CUB's Final Comments at 4.

¹⁵⁹ Docket UM 1653, Idaho Power's Demand Response as Operating Feasibility Report (Sept. 30, 2014).

1

2

substantially more than the reserves actually needed for contingency, at an additional cost to all customers; and

3

4

(4) the number of CRO events would put too heavy a strain on the DR participants, thus risking participation in the Company's DR Programs.¹⁶⁰

Given that the central reliability and cost concerns in this report remain true today, the
report's conclusions are likely still valid. However, DR programs under extreme peak times
can reduce system load, which allows other resources to meet reserve obligations. Thus,
Idaho Power is not opposed to investigating the use of DR for certain ancillary services in
the future.

10 Lastly, CUB recommends that the Company develop a draft plan for potential DR 11 programs and include the plan in its future DSM report or as part of its VER Integration Study.¹⁶¹ Idaho Power believes the appropriate place to discuss potential DR programs is in 12 13 the IRP. The Company's annual DSM report is a tool for reporting on Idaho Power's 14 current accomplishments and near-term activities, and the purpose of the VER Integration 15 Study is to analyze the cost to integrate resources, not identify specific resources 16 solutions. Thus, as part of the 2021 IRP, the Company will analyze the capability of DR to meet possible capacity needs and commits to report on that analysis in the IRP. 17

C. Idaho Power Supports Evaluating Time-of-Use Programs in a Rate Case or Other Rate-Related Proceeding.

18 Staff requests an update on the Company's Oregon Residential Time-of-Day ("TOD") 19 Pilot Plan. Specifically, Staff asks Idaho Power to include an update on the number of 20 participants, costs, peak capacity reduction by season, and a proposal for an alternate venue 21 to report pilot results.¹⁶²

 ¹⁶⁰ Docket UM 1653, Idaho Power's Demand Response as Operating Feasibility Report at 1.
 ¹⁶¹ CUB's Final Comments at 4.
 ¹⁶² Staff's Final Comments at 15.

1 By way of background, the Company implemented an optional, voluntary TOD pilot 2 pricing plan in June 2019 that is available to residential customers residing in the Company's 3 Oregon service area. The intent of the TOD Pilot Plan was to introduce an optional pricing 4 offering for Oregon residential customers that includes a seasonal and time-differentiated rate 5 design reflective of the cost to serve. Following Commission approval to implement the plan, 6 Idaho Power marketed the program with postcard mailers and also created a rate comparison 7 tool that is available on My Account. To date, there are three customers participating in the 8 TOD Pilot Plan and there have not been any material costs associated with implementation 9 or management of the offering. Due to the relatively low level of participation, the Company 10 has not studied the impact of peak capacity reduction by season or time period, as the 11 reported results would not be statistically valid.

While the Commission suspended the Company's requirement to file a 2021 Smart Grid Report,¹⁶³ Idaho Power believes it is reasonable to leverage the work that will be done in the Distribution System Planning docket (UM 2005) as an avenue to report on its TOD pilot. The Company also believes it is reasonable to evaluate the structure of TOD rates in a future general rate case, or other proceeding where customer rates will be evaluated, to determine if other structures may be feasible.

VII. FORECASTS

A. Idaho Power Appropriately Models Qualifying Facility Resources.

18 REC's final comments covered several key themes, including clearing up assumptions 19 related to the Company's Cogeneration and Small Power Production ("CSPP") forecast, which 20 includes estimated generation from Public Utilities Regulatory Policies Act ("PURPA") 21 Qualifying Facilities ("QF"); requests for additional detail on the CSPP forecast assumptions

¹⁶³ *In the Matter of Pub. Util. Comm'n of Or., Investigation into Distribution System Planning*, Docket UM 2005, Order No. 20-485, Appendix A at 1 (Dec. 23, 2020).

for the next IRP; and a request for resolution on providing capacity payments for QFs renewing
 their Energy Sales Agreement ("ESA").¹⁶⁴

In response to REC's concerns, Staff recommends that the Company describe what specific wind repowering developments would cause the Company to change its wind QF renewal assumptions. Staff notes that there is risk inherent in assuming that none of the wind contracts will renew.¹⁶⁵ For the 2021 IRP, Staff requests the Company incorporate sensitives related to wind QF renewals.¹⁶⁶

1. Idaho Power Will Provide Additional Detail Related to its QF Modeling Assumptions.

Idaho Power has been consistent across multiple IRPs regarding the development and
application of the Company's Cogeneration and Small-Power Producers ("CSPP") forecast.
The CSPP forecast includes all QF generation facilities under ESAs and non-PURPA projects
delivering generation to the Company pursuant to utility PPAs. Within the CSPP forecast,
Idaho Power assumes that when QF ESAs expire they will be replaced with new ESAs. This
assumption applies to all resource types except for wind. That said, the Company will include
more detail around its assumptions in the 2021 IRP.

2. Idaho Power Appropriately Does Not Assume that Wind QFs Will Renew.

Both Staff¹⁶⁷ and REC¹⁶⁸ express concern over the Company's assumptions for wind QFs, specifically that wind QFs will not renew their ESAs. Specifically, REC asks the Company to provide a clearer analysis and narrative explanation regarding the basis for its QF renewal assumptions in future IRPs.¹⁶⁹

¹⁶⁴ REC's Final Comments (Jan. 8, 2021).

¹⁶⁵ Staff's Final Comments at 6.

¹⁶⁶ Staff's Final Comments at 8.

¹⁶⁷ Staff's Final Comments at 6-7.

¹⁶⁸ REC's Final Comments at 6-7.

¹⁶⁹ REC's Final Comments at 5.

1 Idaho Power considered a range of factors before establishing, for long-term modeling 2 purposes, that wind QFs could not be assumed to renew their contracts upon expiration. 3 These factors include the high cost of repowering wind facilities, reductions (and the potential 4 elimination) of wind project tax credits, and the relatively high wind integration costs. At this 5 time, Idaho Power has also not experienced a wind QF expiration, and so does not have 6 experience available to suggest that wind QFs will seek to renew their contracts. In contrast, 7 Idaho Power has entered into more than 35 new replacement ESAs for existing hydro, 8 biomass, and cogeneration QFs that had been delivering generation to Idaho Power under 9 previous ESAs.

10 To support the likelihood of repowering, Staff notes that PacifiCorp has been pursuing 11 repowering at certain wind facilities.¹⁷⁰ While this is true, Idaho Power does not have inside 12 knowledge of PacifiCorp's reasoning and the Company has no reason to believe that 13 PacifiCorp's actions will extrapolate squarely onto QFs.

14 Idaho Power continues to believe its assumptions regarding replacement contracts in 15 the CSPP forecast are reasonable. The Company understands and recognizes that 16 repowering of wind facilities occurs in the industry. However, until Idaho Power has evidence to support intent to or interest in repowering wind QFs, the Company does not consider it 17 18 appropriate to assume wind QF replacement ESAs in its CSPP forecast. However, as wind 19 replacement ESA information becomes available, Idaho Power is open to revising its 20 assumption for QF wind replacement ESAs in future IRPs. And, in response to Staff's 21 suggestion, Idaho Power will perform sensitivity analysis in its next IRP pertaining to wind 22 replacement assumptions to evaluate the impacts on resource planning.

¹⁷⁰ Staff's Final Comments at 6.

3. Idaho Power Appropriately Does Not Include Speculative New QF Projects.

1 REC also questions if new QFs should be included in the Company's CSPP 2 forecast.¹⁷¹ New QF development is not appropriate to include in the IRP, as development of 3 QF resources is highly speculative. Not only is QF development outside of Idaho Power's 4 control, but there is no reliable means of forecasting future QF development.

4. Idaho Power has Complied with Commission Directives in Order No. 16-174.

Next, REC states that Idaho Power has not complied with the Commission's directives
in Order No. 16-174.¹⁷² Specifically, REC claims that "Idaho Power did not comply with the
Commission's order to address the value of deferred capacity that occurs when QFs renew
their contracts."¹⁷³

9 REC is plainly incorrect because Idaho Power does, in fact, account for QF contract 10 renewals to determine the Company's deferred capacity. As REC recognizes elsewhere in 11 its comments, Idaho Power includes QF generation in its CSPP forecast.¹⁷⁴ This forecast is 12 then used as an input to the IRP. Generation from QFs is included in the Company's 13 generation resource estimates, and capacity and energy contributions from QFs are included 14 in the determination of capacity sufficiency/deficiency.

5. <u>QF Capacity Payment Concerns Should Be Considered in a Generic Proceeding.</u>

Lastly, REC appears to claim that Idaho Power's implementation of Oregon's avoided cost methodology fails to adequately compensate QF's for their capacity contribution.¹⁷⁵ As Staff correctly notes,¹⁷⁶ the compensation due to QFs is not within the scope of an IRP

¹⁷¹ REC's Final Comments at 4-5.

¹⁷² REC's Final Comments at 4.

¹⁷³ REC's Final Comments at 2.

¹⁷⁴ REC's Final Comments at 3 ("By assuming that these contracts will renew, Idaho Power is deferring other resources that it would otherwise need to acquire.").

¹⁷⁵ REC's Final Comments at 3-4.

¹⁷⁶ Staff's Final Comments at 7 ("Staff agrees with the Company's Reply Comments that this issue should instead be addressed in UM 2000.").

1 proceeding, as it is a component of PURPA avoided costs. Rather, REC's concerns should

2 be addressed in a generic PURPA proceeding, such as docket UM 2000.

B. Idaho Power's Load Forecasts Are Reasonable and Robustly Supported.

Both Staff and STOP B2H present closing comments regarding the Company's load forecasting. Generally, Staff supports the Company's approach to modeling weather-related load impacts, EV forecasting, and the use of long historical time series for input data.¹⁷⁷ However, Staff expresses concern regarding some of the details of the Company's modeling, and particularly how the Company accounts for forecasting error.

8 Staff also encourages the Company to present the impacts of the pandemic-related 9 recession on long-term load growth as part of the 2021 IRP. Idaho Power agrees to this 10 proposal.

1. <u>Idaho Power Continues to Improve Its Long-Term Models Based on Stakeholder</u> <u>Feedback and Will Conduct a Workshop on the Issue.</u>

11 Staff questions how the Company addresses potential non-stationarity in long-term 12 load forecasting.¹⁷⁸ Previously, Staff suggested that the Company's forecasts could be 13 improved by using the Auto Regressive Integrated Moving Average ("ARIMA") models, which 14 function very similarly to the Company's current Ordinary Least Squares ("OLS") approach, 15 but include three additional terms.¹⁷⁹ Idaho Power's Reply Comments committed to using 16 ARIMA error testing to test for after-the-fact stationarity, and to explore other statistical methods as well.¹⁸⁰ However, the Company also noted that ARIMA models can introduce 17 18 additional risk of inaccuracy and interpretability of moving averages throughout the forecast 19 period without thorough testing. In response, Staff asks Idaho Power to identify in Final 20 Comments what statistical method the Company will use to evaluate whether ARIMA models

¹⁷⁷ Staff's Final Comments at 5-7.

¹⁷⁸ Staff's Final Comments at 5.

¹⁷⁹ Staff's Opening Comments at 19 (Apr. 1, 2020).

¹⁸⁰ Idaho Power's Reply Comments at 62.

can reduce forecast error. Staff also urges the Company to conduct a workshop to present a
 statistical method addressing this issue for the 2021 IRP.

3 Since the Company filed Reply Comments, Idaho Power has continued to assess 4 possible improvements to its load forecasting analysis. The Company remains committed to 5 using ARIMA error testing and to explore other statistical models and looks forward to hosting 6 a forthcoming workshop to convey these improvements.

7 Finally, Staff notes that the Company's load forecasting models include indicator 8 variables, and recommends that Idaho Power "explore using a metric like the Akaike 9 Information Criterion (AIC) because it penalizes model complexity and helps select a model 10 that is flexible for future data."¹⁸¹ As discussed previously with Staff, prospective 11 improvements with respect to indicator variables within the Company's residential models and 12 out-of-sample testing results are slated to be included in future IRPs, as well as the 13 relationship of the included stochastic runs and load forecast sensitivities due to economic 14 variability.

2. Econometric Models Remain Appropriate for Use in Long-Term Planning.

15 STOP B2H urges the Company to abandon econometric modeling for a simpler, more 16 accessible approach. STOP B2H suggests alternate methodologies, such as spline 17 interpolation and non-linear regression that, according to STOP B2H, would reduce the error 18 in the Company's forecasts.¹⁸² While Staff does not support STOP B2H's request, Staff 19 recommends that the Company improve its explanation for why previous load forecast models 20 were inaccurate, and how the new models are improving.¹⁸³

¹⁸¹ Staff's Final Comments at 8.
¹⁸² STOP B2H's Final Comments at 39-43.
¹⁸³ Staff's Final Comments at 5.

1 The Company has taken strides to incorporate considerations and feedback with respect to its modeling processes, as noted by Staff.¹⁸⁴ An important consideration for any 2 3 modeling effort is accounting for the long-term analytical nature of the IRP. For example, a 4 linear regression model minimizes the potential to inaccurately extrapolate near term-trends-5 such as short-term variability associated with irrigation demand, for example, or unforeseen 6 changes in economic conditions-into the long-term future. Additionally, models such as 7 linear regressions are effective at considering longer-term rates of change. The Company's 8 present forecast methodology provides a long-term planning framework that aligns 9 retrospective comparisons to weather-adjusted growth, while accounting for the specific 10 factors that impact Idaho Power's future load.

Thus, while Idaho Power appreciates STOP B2H's comments and suggestions, the Company continues to believe that the inferred econometric models are the best available means for long-term load growth forecasting, with their ability to factor in both a rich history of data and to account for a range of factors impacting load growth. These models are the industry standard for long-term load forecasting in the IRP context.

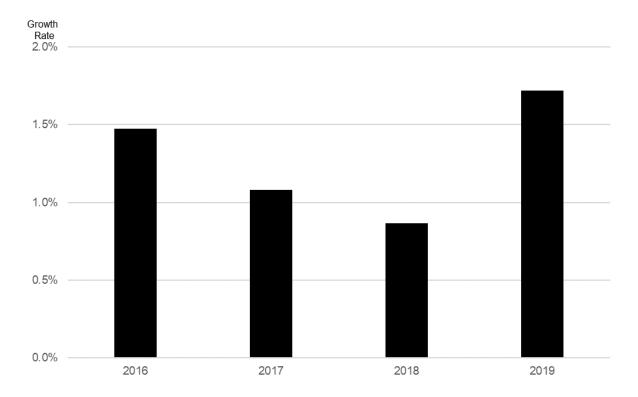
3. Weather-Adjusted Sales Are Increasing.

STOP B2H asserts that the increase in residential population has been perfectly matched by a decrease in average residential use, resulting in "flat sales for thirteen years."¹⁸⁵ STOP B2H is incorrect, as demonstrated by clear data. Idaho has been the fastest growing state for three consecutive years, as determined by the U.S. Census Bureau.¹⁸⁶ Evidence of this trend can be found in the Company's weather-adjusted sales to the residential class, which has grown in the range of approximately 1 to 2 percent per year in recent years (see

¹⁸⁴ Staff's Final Comments at 4.

 ¹⁸⁵ STOP B2H's Final Comments at 35-36.
 ¹⁸⁶ See U.S. News, "America's Fastest-Growing States" (Dec. 22, 2020), available at: https://www.usnews.com/news/best-states/slideshows/these-are-the-10-fastest-growing-states-in-america.

- 1 Figure 5 below). Beyond the net residential-related growth in Idaho Power's service area, the
- 2 foundational agricultural base of the Company's service area continues to grow.



3 Figure 5: Residential Annual Weather-Adjusted Sales Growth

VIII. OTHER

A. Idaho Power's Carbon Emissions

In its final comments, STOP B2H claims that Idaho Power is distorting its carbon
dioxide ("CO₂ ") emissions history while hiding recent large increases in the carbon intensity
of existing gas-fired resources. STOP B2H questions the baseline date for the Company's
voluntary emissions reduction goal and claims that the Company has quietly embarked on a
high-carbon operating strategy for its gas-fired resources as a result of trading in the Energy
Imbalance Market ("EIM").¹⁸⁷ These claims are quite simply incorrect.

¹⁸⁷ STOP B2H's Final Comments at 22.

1. <u>The Baseline Year for Idaho Power's Corporate Emissions Reduction Goal Was</u> <u>Appropriately Set.</u>

By way of background, in September 2009, IDACORP's and Idaho Power's boards of directors voluntarily approved guidelines that established a goal to reduce the CO₂ emissions intensity of Idaho Power's utility operations. The initial goal was to reduce emissions 10 to 15 percent from 2005 levels.

5 STOP B2H states that "Idaho Power's choice of calendar year 2005 as the base year against which progress toward carbon reduction is measured is duplicitous."¹⁸⁸ Idaho Power 6 7 strongly disagrees. On the contrary, the date was selected consistent with multiple GHG-8 reduction frameworks and pieces of legislation. Perhaps the most notable was the American 9 Climate and Energy Security Act of 2009 (more commonly known as the Waxman-Markey 10 Bill), which would have been implemented nationally and required, among other things, a 17 11 percent reduction by 2020 from 2005 levels.¹⁸⁹ At the time Waxman-Markey was written, and 12 in subsequent national and state-level efforts to select a baseline target for GHG reductions, 13 the 2005 date was selected not arbitrarily but because that year was a generational peak for national GHG emissions.¹⁹⁰ It was then, and remains, a logical basis by which to set 14 15 meaningful emissions reduction targets. Considering the historical context, Idaho Power's 16 initial emissions reduction goal of 15 percent below 2005 levels mirrors other nationally 17 debated targets.

18 STOP B2H also states that the biggest indicator of emissions for Idaho Power "is the 19 amount and shape of the hydro runoff."¹⁹¹ Idaho Power has always stated that because Idaho 20 Power's CO₂ emissions intensity fluctuates with stream flows and production levels of

¹⁸⁸ STOP B2H's Final Comments at 21.

 ¹⁸⁹ American Climate and Energy Security Act of 2009, H.R. 2454, 111th Cong. § 702 (2009).
 ¹⁹⁰ See U.S. EIA, *EIA projects total U.S. energy-related CO2 emissions to be relatively flat through 2050* (Feb. 10, 2020) <u>https://www.eia.gov/todayinenergy/detail.php?id=42775</u>.
 ¹⁹¹ STOP B2H's Final Comments at 21.

anticipated renewable resource additions, an average intensity reduction goal to be achieved
 over several years is appropriate.¹⁹²

Finally, it is worth noting that the Company has consistently demonstrated its commitment to reduce GHG emissions—its voluntary emissions reduction target has been extended and increased **twice** since its inception in 2009. And, in March 2019, Idaho Power publicly set forth a goal to providing its customers with 100 percent clean energy by 2045.¹⁹³

2. Idaho Power Appropriately Operates Its Thermal Fleet and Participates in the EIM.

7 Next, STOP B2H claims that Idaho Power has "quietly embarked on a high-carbon 8 operating strategy for its gas-fired resources," and that "unfettered trading" in the EIM appears to be the motive.¹⁹⁴ Specifically, STOP B2H asserts that the 2018 and 2019 operations of 9 10 Langley Gulch profoundly changed, resulting in "gross inefficiencies" and an increase in the carbon intensity of the plant.¹⁹⁵ STOP B2H claims that the Company has operated Langley 11 12 Gulch in this way to maximize EIM participation, under the false belief that EIM benefits accrue 13 to stockholders while excess fuel costs are paid by ratepayers.¹⁹⁶ Based on these arguments, STOP B2H urges the Commission to investigate utility abuses in the EIM. ¹⁹⁷ STOP B2H's 14 15 conclusions and recommendations are not supported by the facts. a. Idaho Power Efficiently Operates Langley Gulch and the Company's Broader Thermal Fleet to Serve Customers while Decreasing Overall Carbon Intensity.

16 STOP B2H presents the emissions intensity of Langley Gulch from 2013 to 2019, 17 calculated with data contained in Idaho Power's FERC Form 1 report, to support its claims 18 that "Idaho Power is quietly embarking on a high-carbon operating strategy," and that

¹⁹³ Idaho Power, "Clean Today. Cleaner Tomorrow.®", available at:

https://www.idahopower.com/energy-environment/energy/clean-today-cleaner-tomorrow/.

¹⁹² IDACORP 2009 Annual Report at 54.

¹⁹⁴ STOP B2H's Final Comments at 22.

¹⁹⁵ STOP B2H's Final Comments at 23.

¹⁹⁶ STOP B2H's Final Comments at 23.

¹⁹⁷ STOP B2H's Final Comments at 24.

operations of Langley Gulch in 2018 and 2019 resulted in "gross inefficiencies" and an
increase in carbon intensity of the plant. Upon further review of STOP B2H's calculations,¹⁹⁸
the Company discovered differences between the 2018 and 2019 FERC Form 1 data and
actual data collected through the Company's continuous emissions monitoring system
("CEMS") and detailed gas billing records.¹⁹⁹

6 When reporting actual emissions to various state and federal agencies, Idaho Power 7 uses data from the CEMS, not calculations performed on FERC Form 1 data. In review of the 8 FERC Form 1 data points for Langley Gulch in 2018 and 2019, the Company identified an 9 error in the Quantity (Units) of Fuel Burned,²⁰⁰ a value used in STOP B2H's analysis. The 10 values for Langley Gulch in 2018 and 2019 were inadvertently overstated because of manual-11 entry error for the two months of August 2018 and July 2019 in the FERC Form 1.

12 Idaho Power appreciates STOP B2H's careful attention to Langley, which allowed 13 Idaho Power to discover this unintentional reporting error. As a result of this error, the 14 Company filed corrected FERC Form 1 pages on January 29, 2021. However, this minor 15 manual-entry discrepancy is a far cry from validating STOP B2H's faulty claim that Idaho 16 Power has embarked on a "high-carbon operating strategy."²⁰¹ There simply is no data or 17 evidence to support such a claim.

Table 8, below, shows reported emissions for Langley Gulch for 2013 to 2019²⁰² and the carbon intensity measured in lbs/MWh. As can be seen from the data, the plant's emissions in 2018 and 2019 are, more or less, in line with the 2013 to 2017 timeframe, with

¹⁹⁸ The Company validated that STOP B2H's calculations were performed correctly.

¹⁹⁹ The Company was able to validate that the emissions intensity calculated for the years 2013-2017 using FERC Form 1 data was reasonable and verified the CEMS values for 2018 and 2019 match the independent detailed billing records within 1 percent.

²⁰⁰ Line 38 of page 402.1 of Idaho Power's FERC Form 1.

²⁰¹ STOP B2H's Final Comments at 22.

²⁰² Emissions data are publicly available on the EPA FLIGHT website at <u>https://ghgdata.epa.gov/ghgp/main.do.</u>

- 1 variation from year-to-year driven by underlying factors such as customer demand and
- 2 weather.

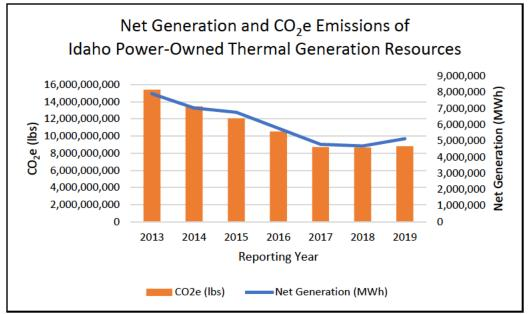
Table 8: La	angley Gulcł	n Emissions	2013-2019

Langley Gulch	2013	2014	2015	2016	2017	2018	2019
Net Generation (MWh)	1,295,859	1,049,182	1,662,770	1,420,178	1,350,692	1,131,020	1,501,436
CO2e (metric tons) ²⁰³	483,257	389,632	619,276	537,861	505,743	423,711	563,878
CO2e (lbs)	1,065,398, 047	858,990,5 00	1,365,268, 255	1,185,779, 118	1,114,971, 133	934,121,7 45	1,243,136, 716
Carbon Intensity (lb/MWh)	822	819	821	835	825	826	828

Moreover, the Company believes a better reflection of its operating strategy around carbon emissions would be to examine all Idaho Power-owned thermal generation over this same timeframe (2013-2019). From 2013 to 2019, generation from thermal resources has declined and total CO₂ emissions from those resources decreased by almost 50 percent, as shown in Figure 6 below. This data clearly demonstrates that the Company is not operating its thermal resources irresponsibly, contrary to STOP B2H's claims.

²⁰³ EPA, Langley Gulch Power Plant, <u>https://ghgdata.epa.gov/ghgp/service/facilityDetail/2019?id=1007379&ds=E&et=&popup=true.</u>





b. Idaho Power's EIM Participation Benefits Customers.

1 STOP B2H claims that Idaho Power's dispatch of Langley Gulch has allowed the 2 Company's shareholders to accrue EIM benefits, while excess fuel costs are paid by 3 customers.²⁰⁴ While Idaho Power acknowledges that participation in the EIM has an impact 4 on the dispatch of Langley Gulch, STOP B2H is incorrect that the benefits of EIM participation 5 accrue to shareholders instead of customers. The quantification of total estimated EIM 6 benefits is the cost savings of the EIM dispatch compared to the counterfactual without EIM 7 dispatch. Contrary to STOP B2H's claim, benefits of participation in the EIM are not retained 8 by shareholders.²⁰⁵ Rather, both the costs and benefits flow back to customers and are 9 realized as reduced net power supply expenses ("NPSE") reviewed by the Commission 10 annually in the Company's power cost filings.

²⁰⁴ STOP B2H's Final Comments at 23. ²⁰⁵ STOP B2H's Final Comments at 23.

1 To better understand how the EIM has impacted Langley Gulch dispatch, it is helpful 2 to understand generally how the EIM works. The following is a basic summary of the way in 3 which resources are scheduled into the EIM. First, Idaho Power creates a load forecast for 4 the next clock hour. Second, the Company creates a generation plan to serve the forecasted 5 load. Third, the costs for all Idaho Power generation resources are calculated. Fourth, these 6 plans are submitted to the EIM for review and are required to pass all necessary checks. 7 Finally, the EIM reviews all plans submitted by all participants and adjusts the dispatches of 8 participating generation resources to minimize the total generation cost needed to serve the 9 actual load of the participants.

10 Langley Gulch is a participating EIM resource and can be moved up or moved down 11 from the planned dispatch by the EIM. Langley may be instructed to move *down* from planned 12 dispatch by the EIM under the following conditions: (1) the EIM found generation available at 13 another participating resource that was less expensive; (2) the Company's actual load was 14 lower than projected; (3) Idaho Power's other resources (i.e., wind and solar) generated more 15 power than was projected; or (4) any combination of the above. If Langley is instructed to 16 move up for planned dispatch, then (1) the EIM has found a participant that could utilize the 17 remaining generation capacity; (2) the Company's actual load was higher than expected; 18 (3) Idaho Power's other generation (wind, hydro) was lower than expected; or (4) any 19 combination of the above. The EIM makes economic dispatch decisions for each of the 20 market's participants and will not instruct resources to move unless it will result in cost savings. 21 After the fact, each market participant pays other market participants for the power it received 22 as a result of the EIM's dispatch instructions and subsequent changes.

Thus, while operation of Langley Gulch has changed over time as Idaho Power
 continues its path away from baseload coal-fired generation and through participation in the

EIM, the Company has continued to responsibly and efficiently operate its system in the best
interest of its customers.

3 For the reasons stated above, STOP B2H's claim that the Commission should 4 investigate abuses in the EIM is unfounded. The Company's NPSE are reviewed in detail 5 annually by both the Idaho and Oregon commissions.

B. Gateway West

In its final comments, Staff reiterates its concern regarding the lack of consideration
for the Gateway West project in the Company's IRP, relative to the efforts devoted to B2H.
Staff recommends that the Company apply more resources to examine the value of this
project in the 2021 IRP.²⁰⁶

Idaho Power agrees that both projects are important. Gateway West will provide
significant long-term benefits, such as relieving transmission constraints, providing greater
options for future generation resources, and helping to meet future transmission needs.
Gateway West, however, will not provide direct access to a liquid market like B2H. As a result,
Gateway West is not, as of yet, a viable replacement for Idaho Power's supply-side resources.
As such, the Company believes that its analysis of Gateway West in this proceeding was
appropriate given the attributes of the resource.

IX. REQUEST FOR WAIVER

As the collective review of the *Second Amended 2019 IRP* comes to conclusion, Idaho Power reiterates its appreciation of the Commission's and parties' patience in this docket. Although this extended process has taken more time and resources than anticipated, Idaho Power is confident that this investment has resulted in an accurate and more technically sophisticated resource plan.

²⁰⁶ Staff's Final Comments at 38.

Even as it seeks the Commission's acknowledgment of its *Second Amended 2019 IRP*, the Company has begun meeting with resource planning stakeholders to develop its 2021 IRP and intends to file it with the Commission by year end. To allow the Company to maintain the timing of a biennial resource plan, Idaho Power requests a waiver from IRP Guideline 3(f)'s annual update requirement:

6 Each utility must submit an annual update on its most recently 7 acknowledged plan. The update is due on or before the 8 acknowledgment order anniversary date. Once a utility 9 anticipates a significant deviation from its acknowledged IRP, it 10 must file an update with the Commission, unless the utility is within six months of filing its next IRP. The utility must 11 12 summarize the update at a Commission public meeting. The 13 utility may request acknowledgment of changes in proposed 14 actions identified in an update.207

15 Idaho Power requests the Commission waive the annual update requirement because

16 the Company anticipates filing the 2021 IRP before the annual update deadline, which will be

17 one year after the Second Amended 2019 IRP acknowledgment. The Commission has

18 previously granted waivers of Guideline 3(f) where the deadline for filing an update would

19 occur just before the next IRP would be filed.²⁰⁸

In advance of the 2021 IRP, the Company is conducting an economic and reliability analysis to determine the optimal exit date from Valmy Unit 2. This study will be complete in the first half of 2021. Given the imminence of this potential exit, Idaho Power also asks to provide the results of such analyses and, if warranted, any associated rate-making recommendations to the Commission in a separate stand-alone docket prior to filing the 2021 IRP later this year.

²⁰⁷ Order No. 07-002, Appendix A at 3.

²⁰⁸ Order No. 18-176 at 14-15; Order No. 14-253 at 17-18.

X. CONCLUSION

- 1 Idaho Power appreciates the opportunity to file these comments and supports the
- 2 robust public process and participation in this case.

Respectfully submitted this 5th day of February 2021.

McDowell RACKNER GIBSON PC

Lisa F. Rackner Shoshana Baird

IDAHO POWER COMPANY

Lisa Nordstrom 1221 West Idaho Street P.O. Box 70 Boise, Idaho 83707

Attorneys for Idaho Power Company