

# ANNUAL RESULTS OF OPERATIONS REPORT

SELECT COMPANY SIZE (based on Annual Revenue)

Class C Water Utility (Annual Gross Revenue less than \$199,999)

FOR THE CALENDAR YEAR

2014

COMPANY NAME

Pelican Bay Heights Water System, LLC

OREGON PUBLIC UTILITY COMMISSION PO BOX 2148 SALEM OR 97308-2148

The Annual Results of Operations Report, required by the Public Utility Commission (PUC or Commission) under the authority of the Oregon Revised Statutes (ORS) 757.125 and 757.135, is based on the utility's operations for a calendar or fiscal year and is a convenient method for the Commission's staff to monitor the utility's results of operations. It must be filed electronically with the PUC on or before April 1<sup>st</sup> of the year following that for which the report is made. Attach the completed report and any supplementary pages to an email addressed to the following address: puc.filingcenter@state.or.us.

• Interpret all accounting words and phrases in accordance with the USOA.

• Special or unusual entries and all discrepancies should be fully explained. If necessary, describe fully any unusual entries and discrepancies in a narrative explanation in the tab titled "Notes."

• If the utility has filed, or intends to file, a separate rate schedule in its tariff for non-contiguous portions of its water system, separate accounting for Operating Revenues, Operating Expense, Plant Investments, and related Reserve for Depreciation must be maintained by the utility for each portion of the water system relating to each separate rate schedule. This annual report, however, should include the combined financial data for the utility.

• Each incorporated utility is requested to file with this report a copy of its most recent annual report to stockholders, if one is prepared.

• All schedules that call for the balance at the beginning of the year should reflect the same end of year balance **exactly** as shown in the prior year's annual report. Any adjustments to the ending balances shown in the report for the previous year should be reflected in the current year's activity and reported along with an explanation in the annual report.

FOR QUESTIONS ON EXCEL PROGRAM, ACCOUNTS, OR REPORTING, CONTACT BRIAN BAHR AT 503-378-4362.

## <u>Oath</u>

Pelican Bay Heights Water System, LLC

## **Complete Address of Reporting Utility**

| Line 1:  | PO Box 2767      |
|----------|------------------|
| Line 2:  |                  |
| City:    | Harbor           |
| State:   | OR               |
| Zip:     | 97415            |
| phone:   | 541-412-7566     |
| email:   | hw3@frontier.com |
| fax:     | 541-412-7646     |
| website: |                  |

#### Name and title of person responsible for report

| Name:  | Jan Amlin           |
|--------|---------------------|
| Title: | Operator            |
| Phone: | 541-412-7566        |
| Email: | jamlin@frontier.com |

#### **Oath & Signature**

THIS REPORT, INCLUDING ANY ACCOMPANYING SCHEDULES AND STATEMENTS, HAS BEEN EXAMINED BY ME, AND TO THE BEST OF MY KNOWLEDGE AND BELIEF, IS TRUE, CORRECT AND COMPLETE.

| $\checkmark$ | B | y clicking | this box | I affirm | the above | statement. |
|--------------|---|------------|----------|----------|-----------|------------|

## **Information**

Pelican Bay Heights Water System, LLC

#### Provide the following information for the contact person regarding this report

| Name:    | Jan Amlin                     |
|----------|-------------------------------|
| Address: | PO Box 2767, Harbor, OR 97415 |
| Phone:   | 541-412-7566                  |
| Email:   | jamlin@frontier.com           |


#### Provide the following information for where the utility's books and records are located

| Name:    | Jan Amlin                     |
|----------|-------------------------------|
| Address: | po Box 2767, Harbor, OR 97415 |
| Phone:   | 541-412-7566                  |
| Email:   | jamlin@frontier.com           |

#### Provide the following information of any audit group reviewing records and/or operations

| Name:    |  |
|----------|--|
| Address: |  |
| Phone:   |  |
| Email:   |  |

Date of original organization of the utility (month, day, year):



#### Provide the following information for all utility officers and directors

| Name                                       | Title   | Phone #      | Email            |
|--|---------|--------------|------------------|
| Henry Westbrook III, Trust - Hal Westbrook | Trustee | 541-412-7566 | hw3@frontier.com |
|  |         |              |                  |
|  |         |              |                  |
|  |         |              |                  |
|  |         |              |                  |
|  |         |              |                  |

#### Provide the following information for legal counsel, accountants, and others not on utility's general payroll

| Name | Title | Phone # | Email |
|------|-------|---------|-------|
|      |       |         |       |
|      |       |         |       |
|      |       |         |       |
|      |       |         |       |
|      |       |         |       |
|      |       |         |       |
|      |       |         |       |

Select business type Private/Investor Owned Sole Proprietorship

Select accounting method cash

INSTRUCTIONS: IF THE UTILITY IS A SOLE PROPRIETORSHIP OR PARTNERSHIP, COMPLETE PART A AND PROVIDE THE NAMES AND ADDRESSES OF ALL PERSONS HAVING ANY INTEREST OR EQUITY IN THE UTILITY AND THE AMOUNT OF SUCH EQUITY. IF THE UTILITY IS A CORPORATION, COMPLETE PARTS B AND C, AND PROVIDE THE NAMES AND ADDRESSES OF THE THREE LARGEST STOCKHOLDERS AND ALL OFFICERS AND DIRECTORS. STATE THE NUMBER OF SHARES HELD BY EACH.

## Part A: Sole Proprietorship or Partnership

|   | Name of o                               | wner or par   | tner           | Henry West | brook III, Trust |
|---|---|---------------|----------------|------------|------------------|
| 1 | Address                                 | PO Box 276    | 57, Harbor, OR | 97415      |                  |
| T | % interest                              | or equity     | 100%           |            |                  |
|   | Principal d                             | uty (if emplo | oyed by comp   | any)       |                  |
|   | Name of o                               | wner or par   | tner           |            |                  |
| 2 | Address                                 |               |                |            |                  |
| 2 | % interest                              | or equity     |                |            |                  |
|   | Principal duty (if employed by company) |               |                |            |                  |
|   | Name of a                               |               | thor           |            |                  |
|   | Name of owner or partner                |               |                |            |                  |
| 3 | Address                                 |               |                |            |                  |
| 5 | % interest                              | or equity     |                |            |                  |
|   | Principal d                             | uty (if emplo | oyed by comp   | any)       |                  |
|   | -<br>                                   |               |                |            |                  |
|   | Name of owner or partner                |               |                |            |                  |
| 4 | Address                                 |               |                |            |                  |
| - | % interest                              | or equity     |                |            |                  |
|   | Principal duty (if employed by company) |               | any)           |            |                  |

#### Part B: Corporation

|   | Name of st                           | o club o l d o r / / | director/officer |  |
|---|--------------------------------------|----------------------|------------------|--|
|   |                                      | ocknoider/           |                  |  |
| 1 | Title                                |                      |                  |  |
| 1 | Address                              |                      |                  |  |
|   | # shares ov                          | vned                 |                  |  |
|   | Name of st                           | ockholder/           | director/officer |  |
|   | Title                                |                      |                  |  |
| 2 | Address                              |                      |                  |  |
|   | # shares ov                          | vned                 |                  |  |
|   |                                      |                      |                  |  |
|   | Name of stockholder/director/officer |                      |                  |  |
| 3 | Title                                |                      |                  |  |
| 5 | Address                              |                      |                  |  |
|   | # shares ov                          | vned                 |                  |  |
|   |                                      |                      |                  |  |
|   | Name of st                           | ockholder/           | director/officer |  |
| 4 | Title                                |                      |                  |  |
| 4 | Address                              |                      |                  |  |
|   | # shares owned                       |                      |                  |  |

Part C: Corporation - Shares Outstanding

| <u>Ca</u>                                     | ommon Sto | <u>ck Pr</u> | eferred Stock |
|---|-----------|--------------|---------------|
| # shares authorized                           |           |              |               |
| # shares issued at year end                   |           |              |               |
| Par or stated value per share:                |           |              |               |
| Dividends declared per share during the year: |           |              |               |

## **Affiliates**

## Pelican Bay Heights Water System, LLC

List each contract, agreement, or other business transaction exceeding a cumulative amount of \$500 in any one year, entered into between the company and an affiliated business or financial organization, firm, partnership, or individual. For a definition of affiliated, see ORS 757.015.

## **Products or Services SOLD to Affiliated Interests**

| Name of Affiliate | Description of product or service | Contract or Agreement effective date | Revenue |
|-------------------|-----------------------------------|--------------------------------------|---------|
|                   |                                   |                                      |         |
|                   |                                   |                                      |         |
|                   |                                   |                                      |         |
|                   |                                   |                                      |         |
|                   |                                   |                                      |         |
|                   |                                   |                                      | \$-     |

#### Products or Services PURCHASED from Affiliated Interests

| Name of Affiliate | Description of product or service | Contract or Agreement effective date | Cost |
|-------------------|-----------------------------------|--------------------------------------|------|
|                   |                                   |                                      |      |
|                   |                                   |                                      |      |
|                   |                                   |                                      |      |
|                   |                                   |                                      |      |
|                   |                                   |                                      |      |
|                   |                                   |                                      | \$ - |

TOTAL \$ -

**Explanations or Notes** 

## **Consumption and Revenue**

|   |       | # customers at | # customers at year | <b>Total Quantity water</b> |           |
|---|-------|----------------|---------------------|-----------------------------|-----------|
|   | Act # | year beginning | end                 | sold                        | revenues  |
| Unmetered (flat rate) water sales             | 460   |                |                     |                             |           |
| Metered sales to RESIDENTIAL customers        | 461.1 | 22             | 22                  | 1,097,240                   | \$ 17,800 |
| Metered sales to COMMERCIAL customers         | 461.2 |                |                     |                             |           |
| Metered sales to INDUSTRIAL customers         | 461.3 |                |                     |                             |           |
| Other metered sales to public authorities     | 461.4 |                |                     |                             |           |
| Metered sales to multiple family dwellings    | 461.5 |                |                     |                             |           |
| Public fire protection revenue                | 462.1 |                |                     |                             |           |
| Private fire protection revenue               | 462.2 |                |                     |                             |           |
| Other Sales to public authorities             | 464   |                |                     |                             |           |
| Sales to irrigation customers                 | 465   |                |                     |                             |           |
| Sales for resale                              | 466   |                |                     |                             |           |
| Water Sales to golf course/recreation revenue | 467   |                |                     |                             |           |
| Special contract/agreement revenue            | 468   |                |                     |                             |           |
| TOTAL   |       | 22             | 22                  | 1,097,240                   | \$ 17,800 |

## Revenue other than water sales

|  |       | Act # | revenues |
|--|-------|-------|----------|
| Forfeited discounts                        |       | 470   |          |
| Miscellaneous service revenues             |       | 471   |          |
| Rents from water property                  |       | 472   |          |
| Interdepartmental rents                    |       | 473   |          |
| Other                                      |       | 474   |          |
| Cross Connection sales & services revenues |       | 475   |          |
|  | Total |       | \$-      |

Total Operating Revenue \$ 17,800

gal or cf **gal** 

# Average Monthly Consumption and Bill

|   |       | Average Monthly | Average Monthly |
|---|-------|-----------------|-----------------|
|   |       | Consumption per | Revenue per     |
|   | Act # | customer        | customer        |
| Unmetered (flat rate) water sales             | 460   |                 |                 |
| Metered sales to RESIDENTIAL customers        | 461.1 | 4156.212121     | 67.42450758     |
| Metered sales to COMMERCIAL customers         | 461.2 |                 |                 |
| Metered sales to INDUSTRIAL customers         | 461.3 |                 |                 |
| Other metered sales to public authorities     | 461.4 |                 |                 |
| Metered sales to multiple family dwellings    | 461.5 |                 |                 |
| Public fire protection revenue                | 462.1 |                 |                 |
| Private fire protection revenue               | 462.2 |                 |                 |
| Other Sales to public authorities             | 464   |                 |                 |
| Sales to irrigation customers                 | 465   |                 |                 |
| Sales for resale                              | 466   |                 |                 |
| Water Sales to golf course/recreation revenue | 467   |                 |                 |
| Special contract/agreement revenue            | 468   |                 |                 |

#### Act # TAXES OTHER THAN INCOME TAX

| 408.11 | Property Tax                           | \$<br>176 |
|--------|--|-----------|
| 408.12 | Payroll Tax                            | \$<br>216 |
| 408.13 | Other Tax Other Than Income Tax        |           |
| 408.2  | Nonutility Taxes Other Than Income Tax |           |
|        | TOTAL                                  | \$<br>392 |

## Act # INCOME TAXES

| 409.1  | Federal Income Tax    |      |
|--------|-----------------------|------|
| 409.11 | State Income Tax      |      |
| 409.13 | Other Income Tax      |      |
| 409.2  | Nonutility Income Tax |      |
|        | TOTAL                 | \$ - |

#### Act # DEFERRED AND PROVISION FOR DEFERRED INCOME TAXES

| 410.1  | Deferred Federal Income Taxes – Utility Operations                       |     |
|--------|--|-----|
| 410.11 | Deferred State Income Taxes – Utility Operations                         |     |
| 410.2  | Provision for Deferred Income Taxes – Other Income and Deductions        |     |
| 411.1  | Provision for Deferred Income Taxes – Credit – Utility Operations        |     |
| 411.2  | Provision for Deferred Income Taxes – Credit – Other income & Deductions |     |
|        | TOTAL  | \$- |

## GAINS AND LOSSES FROM UTILITY PROPERTY SALE - ACCOUNT 414 (enter losses as negative amounts)

| Description | Amount |
|-------------|--------|
|             |        |
|             |        |
|             |        |
|             |        |
|             |        |
|             |        |
|             |        |
| Total       | \$-    |

| Act # |   | Expens | e amount |
|-------|---|--------|----------|
| 601   | Salaries and Wages - employees                                      | \$     | 2,820    |
| 603   | Salaries and Wages – officers, directors, and majority stockholders |        |          |
| 604   | Employee Pensions & Benefits  |        |          |
| 610   | Purchased Water   | \$     | 4,333    |
| 611   | Telephone/Communications  | \$     | 376      |
| 615   | Purchased Power   | \$     | 870      |
| 616   | Fuel for Power Production   |        |          |
| 617   | Utilities - Other (garbage, natural gas)                            |        |          |
| 618   | Chemicals & testing   | \$     | 1,785    |
| 619   | Office Supplies (excluding postage)                                 | \$     | 110      |
| 619.1 | Postage   | \$     | 53       |
| 620   | Materials & Supplies (O&M)  | \$     | 35       |
| 621   | Repairs of Water Plant  | \$     | 19       |
| 631   | Contractual Services - engineering                                  |        |          |
| 632   | Contractual Services - accounting                                   | \$     | 150      |
| 633   | Contractual Services - legal  |        |          |
| 634   | Contractual Services - management                                   |        |          |
| 635   | Contractual Services – testing / sampling                           |        |          |
| 636   | Contractual Services – labor  |        |          |
| 637   | Contractual Services - billing/collections                          |        |          |
| 638   | Contractual Services - meter reading                                | \$     | 300      |
| 639   | Contractual Services - other  |        |          |
| 641   | Rental of Building / Real Property                                  |        |          |
| 642   | Rental of Equipment   | \$     | 640      |
| 643   | Small Tools   |        |          |
| 648   | Computer and electronic Expenses                                    |        |          |
| 650   | Transportation Expenses   |        |          |
| 656   | Insurance - Vehicle   | \$     | 149      |
| 657   | Insurance – General Liability                                       | \$     | 361      |
| 658   | Insurance – Workman's Compensation                                  |        |          |
| 659   | Insurance – Other   |        |          |
| 660   | Public Relation / Advertising Expense                               |        |          |
| 666   | Amortization of Rate Case Expense                                   |        |          |
| 667   | Regulatory Commission Fee (Gross Rev Fee)                           | \$     | 130      |
| 668   | Conservation Expense  |        |          |
| 670   | Bad Debt Expense  |        |          |
| 671.1 | Cross Connection Control Program Expense                            |        |          |
| 671.2 | Cross Connection Testing & Maintenance Services                     |        |          |
| 673   | Training & Certification Expense                                    |        |          |
| 674   | Consumer Confidence Report  | \$     | 100      |
| 675   | Miscellaneous Expense   | \$     | 158      |
|       | TOTAL   |        | 12,389   |

<u>Plant</u>

Pelican Bay Heights Water System, LLC

NOTE: Do **NOT** include any donated capital or contributions in aid of construction (CIAC) on this page.

| <u>Act #</u>                                    | Beg Year Balance | Added during year | <b>Retired during year</b> | <u>Adjustments</u> | End of year balance |
|---|------------------|-------------------|----------------------------|--------------------|---------------------|
| 301 Organization                                |                  |                   |                            |                    | \$-                 |
| 302 Franchises                                  |                  |                   |                            |                    | \$-                 |
| 303 Land & land rights                          |                  |                   |                            |                    | \$-                 |
| 304 Structures & improvements                   |                  |                   |                            |                    | \$-                 |
| 305 Collecting & impounding reservoirs          |                  |                   |                            |                    | \$-                 |
| 306 Lake, river & other intakes                 |                  |                   |                            |                    | \$-                 |
| 307 Wells & springs                             |                  |                   |                            |                    | \$-                 |
| 308 Infiltration galleries & tunnels            |                  |                   |                            |                    | \$-                 |
| 309 Supply mains                                |                  |                   |                            |                    | \$-                 |
| 310 Power generation equipment                  |                  |                   |                            |                    | \$-                 |
| 311 Pumping equipment                           | \$ 5,454         |                   |                            |                    | \$ 5,454            |
| 320 Water treatment equipment                   |                  |                   |                            |                    | \$-                 |
| 330 Distribution reservoirs & standpipes        |                  |                   |                            |                    | \$-                 |
| 331 Transmission & distribution mains           | \$ 2,469         |                   |                            |                    | \$ 2,469            |
| 333 Services                                    |                  |                   |                            |                    | \$-                 |
| 334 Meters & meter installations                |                  |                   |                            |                    | \$-                 |
| 335 Hydrants                                    |                  |                   |                            |                    | \$-                 |
| 336 Backflow prevention devices (utility owned) |                  |                   |                            |                    | \$-                 |
| 339 Other plant & miscellaneous equipment       |                  |                   |                            |                    | \$-                 |
| 340 Office furniture & equipment                |                  |                   |                            |                    | \$-                 |
| 341 Transportation equipment                    |                  |                   |                            |                    | \$-                 |
| 343 Tools, shop & garage equipment              |                  |                   |                            |                    | \$-                 |
| 344 Laboratory equipment                        |                  |                   |                            |                    | \$-                 |
| 345 Power operated equipment                    |                  |                   |                            |                    | \$-                 |
| 346 Communication equipment                     |                  |                   |                            |                    | \$-                 |
| 347 Electronic & computer equipment             |                  |                   |                            |                    | \$-                 |
| 348 Miscellaneous equipment                     |                  |                   |                            |                    | \$-                 |
| TOTAL   | \$ 7,923         | \$-               | \$-                        | \$-                | \$ 7,923            |

Explanation of unusual changes in utility plant during the year:


#### Advances for Construction

Beg of year balance Additions during year Subtractions during year End of year balance

#### **Contributions in Aid of Construction**

Beg of year balance Added during the year: Capacity charge Main line extension charges Customer connection charges Developer's property Other Retired during the year

| \$ | - |  |
|----|---|--|



\_

\$

End of year balance

## **Accumulated Amortization of CIAC**

Beg of year balance Add CIAC amortized during year Subtract effects of CIAC disposals

+/- other adjustments\*

Change in Accumulated Amortization during the year

End of year balance

\* Explain any adjustments:

| \$<br>- |
|---------|

| Ş - | \$ | - |
|-----|----|---|
|-----|----|---|

# **Depreciation**

Pelican Bay Heights Water System, LLC

NOTE: Do **NOT** include any contributions in aid of construction (CIAC) on this page.

|   | annual depreciation | acc dep balance beg | accruals booked to | plant retired charged |                     | acc dep balance |
|---|---------------------|---------------------|--------------------|-----------------------|---------------------|-----------------|
| Act #   | expense             | <u>of year</u>      | acc dep            | to acc dep            | <u>Adjustments*</u> | end of year     |
| 301 Organization                                |                     |                     |                    |                       |                     |                 |
| 302 Franchises                                  |                     |                     |                    |                       |                     |                 |
| 303 Land & land rights                          |                     |                     |                    |                       |                     |                 |
| 304 Structures & improvements                   |                     |                     | \$ -               |                       |                     | \$ -            |
| 305 Collecting & impounding reservoirs          |                     |                     | \$-                |                       |                     | \$ -            |
| 306 Lake, river & other intakes                 |                     |                     | \$-                |                       |                     | \$ -            |
| 307 Wells & springs                             |                     |                     | \$-                |                       |                     | \$-             |
| 308 Infiltration galleries & tunnels            |                     |                     | \$-                |                       |                     | \$ -            |
| 309 Supply mains                                |                     |                     | \$-                |                       |                     | \$-             |
| 310 Power generation equipment                  |                     |                     | \$-                |                       |                     | \$-             |
| 311 Pumping equipment                           | \$ 764              |                     | \$ 764             |                       |                     | \$ 764          |
| 320 Water treatment equipment                   |                     |                     | \$-                |                       |                     | \$ -            |
| 330 Distribution reservoirs & standpipes        |                     |                     | \$-                |                       |                     | \$-             |
| 331 Transmission & distribution mains           | \$ 346              |                     | \$ 346             |                       |                     | \$ 346          |
| 333 Services                                    |                     |                     | \$-                |                       |                     | \$ -            |
| 334 Meters & meter installations                |                     |                     | \$-                |                       |                     | \$-             |
| 335 Hydrants                                    |                     |                     | \$-                |                       |                     | \$-             |
| 336 Backflow prevention devices (utility owned) |                     |                     | \$-                |                       |                     | \$ -            |
| 339 Other plant & miscellaneous equipment       |                     |                     | \$-                |                       |                     | \$ -            |
| 340 Office furniture & equipment                |                     |                     | \$-                |                       |                     | \$-             |
| 341 Transportation equipment                    |                     |                     | \$-                |                       |                     | \$-             |
| 343 Tools, shop & garage equipment              |                     |                     | \$-                |                       |                     | \$-             |
| 344 Laboratory equipment                        |                     |                     | \$-                |                       |                     | \$-             |
| 345 Power operated equipment                    |                     |                     | \$-                |                       |                     | \$ -            |
| 346 Communication equip                         |                     |                     | \$-                |                       |                     | \$-             |
| 347 Electronic & computer Equipment             |                     |                     | \$-                |                       |                     | \$-             |
| 348 Miscellaneous Equipment                     |                     |                     | \$-                |                       |                     | \$ -            |
| TOTAL   | \$ 1,110            | \$-                 | \$ 1,110           | \$-                   | \$-                 | \$ 1,110        |

# \*Explanation of any adjustments made:

### **Retained Earnings**

Pelican Bay Heights Water System, LLC

| 215 Unappropriated Retained Earnings (beginning of year balance) |  |
|--|--|
|--|--|

| 435 | Balance transferred from income     | \$<br>(3,909) |
|-----|-------------------------------------|---------------|
| 436 | Appropriations of Retained Earnings | \$<br>-       |
| 437 | Preferred Stock dividends declared  | \$<br>-       |
| 438 | Common Stock dividends declared     | \$<br>-       |
| 439 | Adjustments to Retained Earnings*   |               |

|   | <br>          |
|---|---------------|
| 215 Unappropriated Retained Earnings (as of year end) | \$<br>(3,909) |
|   |               |

## Explanation of any adjustments made to Retained Earnings

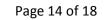
| <br> | sements made ( | 0 |  |  |
|------|----------------|---|--|--|
|      |                |   |  |  |
|      |                |   |  |  |
|      |                |   |  |  |
|      |                |   |  |  |
|      |                |   |  |  |
|      |                |   |  |  |
|      |                |   |  |  |
|      |                |   |  |  |
|      |                |   |  |  |
|      |                |   |  |  |
|      |                |   |  |  |
|      |                |   |  |  |
|      |                |   |  |  |
|      |                |   |  |  |
|      |                |   |  |  |
|      |                |   |  |  |
|      |                |   |  |  |
|      |                |   |  |  |
|      |                |   |  |  |
|      |                |   |  |  |
|      |                |   |  |  |
|      |                |   |  |  |
|      |                |   |  |  |
|      |                |   |  |  |
|      |                |   |  |  |
|      |                |   |  |  |

For account information not already entered, please enter amounts below, if applicable.

Category Act # Act Name

ASSETS AND OTHER DEBITS (101-190)

| 101 Utility Plant in Service<br>102 Utility Plant Leased to Others  | \$   | 7,923                              | 345 Power Operated Equipment<br>346 Communication Equipment  | \$   |     |
|---|--|------------------------------------|--|--|-----|
| 103 Property Held for Future Use  |  |                                    | 346 Computer & electronic Equipment  | \$   |     |
| 104 Utility Plant Purchased or Sold   |  |                                    | 348 Miscellaneous Equipment  | \$   |     |
| 105 Construction Work in Progress - Commission Approved108 Accumulated Depreciation of Utility Plant in Service   | ¢  | 1,110                              | INCOME ACCOUNTS (404-434)<br>Utility Operating Income  |  |     |
| 110 Accumulated Amortization of Utility Plant in Service  | Ş  | 1,110                              | 400 Operating Revenue  | \$   | 17, |
| 114 Utility Plant Acquisition Adjustments   |  |                                    | 401 Operating Expenses   | \$   | 12, |
| 115 Accumulated Amortization of Utility Plant Acquisition Adjustments roperty & Investments   |  |                                    | 403 Depreciation Expense<br>406 Amortization of Utility Plant Acquisition Adjustment   | \$   | 1,  |
| 121 Nonutility Property   |  |                                    | 406 Amortization of Othity Plant Acquisition Adjustment<br>407 Amortization Expense (no CIAC)  |  |     |
| 122 Accumulated Depreciation and Amortization of Nonutility Property  |  |                                    | 408 Taxes Other than Income  | \$   |     |
| 123 Investment in Associated Companies  |  |                                    | 409 Income Taxes   | \$   |     |
| 124 Utility Investments<br>125 Other Investments  |  |                                    | <ul><li>410 Provision for Deferred Income Taxes - Debit</li><li>411 Provision for Deferred Income Taxes - Credit</li></ul>   | Ş<br>¢   |     |
| 127 Other Special Funds   |  |                                    | 412 Investment Tax Credit  | ې<br>ب   |     |
| & Accrued Assets  |  |                                    | 413 Income from Utility Plant Leased to Others   |  |     |
| 131 Cash  | \$   | 6,905                              | 414 Gain/Loss from Utility Property Sales  | \$   |     |
| 132 Special Deposits134 Working Funds   |  |                                    | <ul><li>415 Revenues from Merchandising, Jobbing, and Contract Work</li><li>416 Cost and Expenses of Merchandising, Jobbing, and Contract Work</li></ul>   |  |     |
| 135 Temporary Cash Investments  |  |                                    | 419 Interest and Dividend Income   |  |     |
| 141 Customer Accounts Receivable  | \$   | 620                                | 421 Nonutility Income  |  |     |
| 142 Other Accounts Receivable143 Allowance for Uncollectible Accounts (Enter positive)  |  |                                    | 426 Nonutility Expenses<br>433 Extraordinary Income  |  |     |
| 144 Notes Receivable  |  |                                    | 434 Extraordinary Deductions   |  |     |
| 145 Accounts Receivable from Associated Companies   |  |                                    | Taxes Applicable to Nonutility Income and Deductions   |  |     |
| 146 Notes Receivable from Associated Companies  |  |                                    | 408.2 Taxes Other than Income - Nonutility   | \$   |     |
| 151 Plant Materials and Supplies<br>162 Prepayments   |  |                                    | 409.2 Income Taxes - Nonutility<br>410.2 Provision for Deferred Income Taxes - Debit - Nonutility  | \$   |     |
| 171 Accrued Interest Receivable   |  |                                    | 410.2 Provision for Deferred Income Taxes - Credit - Nonutility  | \$<br>\$   |     |
| 174 Miscellaneous Current and Accrued Assets  |  |                                    | Interest Expense   | , t  |     |
| d Debits  |  |                                    | 427 Interest Expense   |  |     |
| 181 Unamortized Debt Discount and Expense<br>182 Extraordinary Property Losses  |  |                                    | 428 Amortization of Debt Discount and Expense<br>429 Amortization of Premium on Debt   |  |     |
| 182 Extraordinary Property Losses<br>186 Miscellaneous Deferred Debits  |  |                                    | Retained Earnings Account (435-439)  |  |     |
| 190 Accumulated Deferred Income Taxes   |  |                                    | 435 Balance Transferred from Income  | \$   | 3   |
| LIABILITIES, AND OTHER CREDITS (201-283)  |  |                                    | 436 Appropriations of Retained Earnings  | A  |     |
| 201 Common Stock Issued   | ć  |                                    | 437 Preferred Stock Dividends Declared<br>438 Common Stock Dividends Declared  | \$   |     |
| 201 Common Stock Issued<br>204 Preferred Stock Issued   | \$   | -                                  | 438 Common Stock Dividends Declared<br>439 Adjustment to Retained Earnings   | \$   |     |
| 207 Premium on Capital Stock  |  |                                    | OPERATING REVENUE ACCOUNTS (460-475)   |  |     |
| 211 Paid in Capital   |  |                                    | 460 Unmetered Water Revenue  | \$   |     |
| 212 Discount on Capital Stock<br>213 Capital Stock Expense  |  |                                    | <ul><li>461 1 Metered Sales to Residential Customers</li><li>461 2 Metered Sales to Commercial Customers</li></ul>   | Ş  | 17  |
| 214 Appropriated Retained Earnings  |  |                                    | 461 3 Metered Sales to Industrial Customers  | \$   |     |
| 215 Unappropriated Retained Earnings  | \$   | (3,909)                            | 461 4 Metered Sales to Public Authorities  | \$   |     |
| 216 Reacquired Capital Stock  |  |                                    | 461 5 Metered Sales to Multiple Family Dwellings   | \$   |     |
| 218 Proprietary Capital rm Debt   |  |                                    | 462.1 1 Public Fire Protection<br>462.2 2 Private Fire Protection  | Ş<br>¢   |     |
| 221 Bonds   |  |                                    | 462.2 2 Private File Protection<br>464 Other Sales to Public Authorities   | \$<br>\$   |     |
| 223 Advances from Associated Companies  | \$   | 51,318                             | 465 Sales to Irrigation Customers  | \$   |     |
| 224 Other Long-Term Debt  |  |                                    | 466 Sales for Resale   | \$   |     |
| and Accrued Liabilities 231 Accounts Payable  | ć  | 144                                | 467 Interdepartmental Sales<br>468 Special Contract/Agreement Revenue  | \$   |     |
| 232 Notes Payable   | ې  | 144                                | 400 Forfeited Discounts  | \$   |     |
| 233 Accounts Payable to Associated Companies  |  |                                    | 471 Miscellaneous Service Revenues   | \$   |     |
| 234 Notes Payable to Associated Companies<br>235 Customer Deposits  |  |                                    | 472 Rents From Water Property<br>473 Interdepartmental Rents   | \$   |     |
| 236 Accrued Taxes   |  |                                    | 474 Other Water Revenues   | \$<br>\$   |     |
| 237 Accrued Interest  |  |                                    | 475 Cross Connection Sales & Services Revenues   | \$   |     |
| 238 Accrued Dividends   |  |                                    | OPERATION AND MAINTENANCE EXPENSE ACCOUNTS (601-675)   |  |     |
| 239 Matured Long-Term Debt<br>240 Matured Interest  |  |                                    | Source of Supply and Expenses  | ć  |     |
| 240 Matured Interest<br>241 Miscellaneous Current and Accrued Liabilities   |  |                                    | 601 Salaries and Wages - Employees<br>603 Salaries and Wages - Officers, Directors and Majority Stockholders   | \$   | 2   |
| d Credits   |  |                                    | 604 Employee Pensions and Benefits   | \$   |     |
| 251 Unamortized Premium on Debt   |  |                                    | 610 Purchased Water  | \$   | 2   |
| 252 Advances for Construction<br>253 Other Deferred Credits   | \$   | -                                  | 611 Telephone/Communications   | \$   |     |
| ng Reserves   |  |                                    | 615 Purchased Power<br>616 Fuel for Power Production   | \$   |     |
| 261 Property Insurance Reserve  |  |                                    | 617 Utilities - Other  | \$   |     |
| 262 Injuries and Damages Reserve  |  |                                    | 618 Chemicals & testing  | \$   | -   |
| 263 Pensions and Benefits Reserve<br>265 Miscellaneous Operating Reserves   |  |                                    | 619 Office Supplies (excluding postage)  | \$<br>¢  |     |
| ations in Aid of Construction   |  |                                    | 619.1 Postage<br>620 Materials and Supplies  | ې<br>\$  |     |
| 271 Contributions in Aid of Construction  | \$   |                                    | 621 Repairs to Water Plant   | \$   |     |
| 272 Accumulated Amortization of CIAC  | \$   | -                                  | 631 Contractual Services - Engineering   | \$   |     |
| lated Deferred Income Taxes 281 Accumulated Deferred Income Taxes - Accelerated Depreciation  |  |                                    | 632 Contractual Services - Accounting<br>633 Contractual Services - Legal  | \$<br>¢  |     |
| 281 Accumulated Deferred Income Taxes - Accelerated Depreciation<br>282 Accumulated Deferred Income Taxes - Liberalized Depreciation  |  |                                    | 633 Contractual Services - Legal<br>634 Contractual Services - Management Fees   | \$   |     |
| 283 Accumulated Deferred Income Taxes - Other   |  |                                    | 635 Contractual Services - Testing/Sampling  | \$   |     |
| UTILITY PLANT ACCOUNTS (301-348)  |  |                                    | 636 Contractual Services - Other   | \$   |     |
| 301 Organization<br>302 Franchises  | \$   |                                    | 637 Contractual Services - Billing/Collections<br>638 Contractual Services - Meter Reading   | \$<br>¢  |     |
| 302 Franchises<br>303 Land and Land Rights  | ><br>\$  |                                    | 638 Contractual Services - Meter Reading<br>639 Contractual Services - Other   | <del>ې</del><br>\$   |     |
| 304 Structures and Improvements   | \$   |                                    | 641 Rental of Building/Real Property   | \$   |     |
| 20E Collecting and Improveding Descent in   | \$   |                                    | 642 Rental of Equipment  | \$   |     |
| 305 Collecting and Impounding Reservoirs  | \$   |                                    | 643 Small Tools<br>648 Computer & Electronic Expenses  | \$<br>¢  |     |
| 306 Lakes, River and Other Intakes  | ć  | -                                  | 650 Transportation Expenses  | \$   |     |
|   | \$   | -                                  | 656 Insurance - Vehicle  | \$   |     |
| <ul> <li>306 Lakes, River and Other Intakes</li> <li>307 Wells and Springs</li> <li>308 Infiltration Galleries and Tunnels</li> <li>309 Supply Mains</li> </ul>   | \$<br>\$<br>\$   |                                    |  | Ś  |     |
| 306Lakes, River and Other Intakes307Wells and Springs308Infiltration Galleries and Tunnels309Supply Mains310Power Generation Equipment  | \$<br>\$<br>\$<br>\$<br>\$   | -                                  | 657 Insurance - General Liability  | ¥<br>-   |     |
| 306Lakes, River and Other Intakes307Wells and Springs308Infiltration Galleries and Tunnels309Supply Mains310Power Generation Equipment311Pumping Equipment  | \$<br>\$<br>\$<br>\$<br>\$<br>\$<br>\$<br>\$<br>\$<br>\$<br>\$<br>\$<br>\$<br>\$<br>\$<br>\$<br>\$<br>\$<br>\$ | -<br>-<br>-<br>5,454<br>-          | 657 Insurance - General Liability<br>658 Insurance - Workman's Compensation  | \$   |     |
| 306Lakes, River and Other Intakes307Wells and Springs308Infiltration Galleries and Tunnels309Supply Mains310Power Generation Equipment  | \$<br>\$<br>\$<br>\$<br>\$<br>\$<br>\$<br>\$<br>\$<br>\$<br>\$<br>\$<br>\$<br>\$<br>\$                         | -<br>-<br>-<br>5,454<br>-<br>-     | 657 Insurance - General Liability  | \$<br>\$<br>\$   |     |
| 306 Lakes, River and Other Intakes307 Wells and Springs308 Infiltration Galleries and Tunnels309 Supply Mains310 Power Generation Equipment311 Pumping Equipment320 Water Treatment Equipment330 Distribution Reservoirs and Standpipes331 Transmission and Distribution Mains  | \$<br>\$<br>\$<br>\$<br>\$<br>\$<br>\$<br>\$<br>\$<br>\$<br>\$<br>\$<br>\$<br>\$<br>\$<br>\$<br>\$<br>\$<br>\$ | -<br>-<br>5,454<br>-<br>-<br>2,469 | <ul> <li>657 Insurance - General Liability</li> <li>658 Insurance - Workman's Compensation</li> <li>659 Insurance - Other</li> <li>660 Public Relations / Advertising Expense</li> <li>666 Regulatory Commission Expense - Amortization of Rate Case Expense</li> </ul>  | \$<br>\$<br>\$<br>\$   |     |
| 306 Lakes, River and Other Intakes307 Wells and Springs308 Infiltration Galleries and Tunnels309 Supply Mains310 Power Generation Equipment311 Pumping Equipment320 Water Treatment Equipment330 Distribution Reservoirs and Standpipes331 Transmission and Distribution Mains333 Services  | \$<br>\$<br>\$<br>\$<br>\$<br>\$<br>\$<br>\$<br>\$<br>\$<br>\$<br>\$<br>\$<br>\$<br>\$<br>\$<br>\$<br>\$<br>\$ | -                                  | <ul> <li>657 Insurance - General Liability</li> <li>658 Insurance - Workman's Compensation</li> <li>659 Insurance - Other</li> <li>660 Public Relations / Advertising Expense</li> <li>666 Regulatory Commission Expense - Amortization of Rate Case Expense</li> <li>667 Regulatory Commission Expense - Other</li> </ul>   | \$<br>\$<br>\$<br>\$<br>\$   |     |
| 306Lakes, River and Other Intakes307Wells and Springs308Infiltration Galleries and Tunnels309Supply Mains310Power Generation Equipment311Pumping Equipment320Water Treatment Equipment330Distribution Reservoirs and Standpipes331Transmission and Distribution Mains333Services334Meters and Meter Installations   | \$<br>\$<br>\$<br>\$<br>\$<br>\$<br>\$<br>\$<br>\$<br>\$<br>\$<br>\$<br>\$<br>\$<br>\$<br>\$<br>\$<br>\$<br>\$ | -                                  | <ul> <li>657 Insurance - General Liability</li> <li>658 Insurance - Workman's Compensation</li> <li>659 Insurance - Other</li> <li>660 Public Relations / Advertising Expense</li> <li>666 Regulatory Commission Expense - Amortization of Rate Case Expense</li> <li>667 Regulatory Commission Expense - Other</li> <li>668 Water Resource Conservation Expense</li> </ul>  | \$<br>\$<br>\$<br>\$<br>\$<br>\$<br>\$<br>\$<br>\$   |     |
| 306 Lakes, River and Other Intakes307 Wells and Springs308 Infiltration Galleries and Tunnels309 Supply Mains310 Power Generation Equipment311 Pumping Equipment320 Water Treatment Equipment330 Distribution Reservoirs and Standpipes331 Transmission and Distribution Mains333 Services  | \$<br>\$<br>\$<br>\$<br>\$<br>\$<br>\$<br>\$<br>\$<br>\$<br>\$<br>\$<br>\$<br>\$<br>\$<br>\$<br>\$<br>\$<br>\$ | -                                  | <ul> <li>657 Insurance - General Liability</li> <li>658 Insurance - Workman's Compensation</li> <li>659 Insurance - Other</li> <li>660 Public Relations / Advertising Expense</li> <li>666 Regulatory Commission Expense - Amortization of Rate Case Expense</li> <li>667 Regulatory Commission Expense - Other</li> </ul>   | \$<br>\$<br>\$<br>\$<br>\$<br>\$<br>\$<br>\$<br>\$<br>\$<br>\$<br>\$<br>\$<br>\$<br>\$<br>\$<br>\$<br>\$<br>\$ |     |
| 306Lakes, River and Other Intakes307Wells and Springs308Infiltration Galleries and Tunnels309Supply Mains310Power Generation Equipment311Pumping Equipment320Water Treatment Equipment330Distribution Reservoirs and Standpipes331Transmission and Distribution Mains333Services334Meters and Meter Installations335Hydrants336Backflow Prevention Devices339Other Plant and Miscellaneous Equipment                                  | \$<br>\$<br>\$<br>\$<br>\$<br>\$<br>\$<br>\$<br>\$<br>\$<br>\$<br>\$<br>\$<br>\$<br>\$<br>\$<br>\$<br>\$<br>\$ | -                                  | <ul> <li>657 Insurance - General Liability</li> <li>658 Insurance - Workman's Compensation</li> <li>659 Insurance - Other</li> <li>660 Public Relations / Advertising Expense</li> <li>666 Regulatory Commission Expense - Amortization of Rate Case Expense</li> <li>667 Regulatory Commission Expense - Other</li> <li>668 Water Resource Conservation Expense</li> <li>670 Bad Debt Expense</li> <li>671.1 Cross Connection Control Program Expense</li> <li>671.2 Cross Connection Testin &amp; Maintenance Services</li> </ul>  | \$<br>\$<br>\$<br>\$<br>\$<br>\$<br>\$<br>\$<br>\$<br>\$<br>\$<br>\$<br>\$<br>\$<br>\$<br>\$<br>\$<br>\$<br>\$ |     |
| 306Lakes, River and Other Intakes307Wells and Springs308Infiltration Galleries and Tunnels309Supply Mains310Power Generation Equipment311Pumping Equipment320Water Treatment Equipment330Distribution Reservoirs and Standpipes331Transmission and Distribution Mains333Services334Meters and Meter Installations335Hydrants336Backflow Prevention Devices339Other Plant and Miscellaneous Equipment340Office Furniture and Equipment | \$<br>\$<br>\$<br>\$<br>\$<br>\$<br>\$<br>\$<br>\$<br>\$<br>\$<br>\$<br>\$<br>\$<br>\$<br>\$<br>\$<br>\$<br>\$ | -                                  | <ul> <li>657 Insurance - General Liability</li> <li>658 Insurance - Workman's Compensation</li> <li>659 Insurance - Other</li> <li>660 Public Relations / Advertising Expense</li> <li>666 Regulatory Commission Expense - Amortization of Rate Case Expense</li> <li>667 Regulatory Commission Expense - Other</li> <li>668 Water Resource Conservation Expense</li> <li>670 Bad Debt Expense</li> <li>671.1 Cross Connection Control Program Expense</li> <li>671.2 Cross Connection Testin &amp; Maintenance Services</li> <li>672 System Capactiy Development Program Expense</li> </ul> | \$<br>\$<br>\$<br>\$<br>\$<br>\$<br>\$<br>\$<br>\$<br>\$<br>\$<br>\$<br>\$<br>\$<br>\$<br>\$<br>\$<br>\$<br>\$ |     |
| 306Lakes, River and Other Intakes307Wells and Springs308Infiltration Galleries and Tunnels309Supply Mains310Power Generation Equipment311Pumping Equipment320Water Treatment Equipment330Distribution Reservoirs and Standpipes331Transmission and Distribution Mains333Services334Meters and Meter Installations335Hydrants336Backflow Prevention Devices339Other Plant and Miscellaneous Equipment                                  | \$<br>\$<br>\$<br>\$<br>\$<br>\$<br>\$<br>\$<br>\$<br>\$<br>\$<br>\$<br>\$<br>\$<br>\$<br>\$<br>\$<br>\$<br>\$ | -                                  | <ul> <li>657 Insurance - General Liability</li> <li>658 Insurance - Workman's Compensation</li> <li>659 Insurance - Other</li> <li>660 Public Relations / Advertising Expense</li> <li>666 Regulatory Commission Expense - Amortization of Rate Case Expense</li> <li>667 Regulatory Commission Expense - Other</li> <li>668 Water Resource Conservation Expense</li> <li>670 Bad Debt Expense</li> <li>671.1 Cross Connection Control Program Expense</li> <li>671.2 Cross Connection Testin &amp; Maintenance Services</li> </ul>  | \$<br>\$<br>\$<br>\$<br>\$<br>\$<br>\$<br>\$<br>\$<br>\$<br>\$<br>\$<br>\$<br>\$<br>\$<br>\$<br>\$<br>\$<br>\$ |     |



Notes and explanations:

The owner, Henry Westbrook III, passed away in October 2013. The company is being overseen by Hank's executor and trustee (his son) Hal Westbrook, with daily operations by Jan Amlin (operator). The company is in the process of trying to find an entity to take over the operations and control of the utility.

#### **Income Statement**

Pelican Bay Heights Water System, LLC

| 400 Operating Revenue                                       | \$         | 17,800 |
|---|------------|--------|
| 401 Operating Expenses                                      | \$         | 12,389 |
| 401 Operating Expenses                                      | Ļ          | 12,389 |
| 403 Depreciation Expense                                    | \$         | 1,110  |
| 406 Amortization of Utility Plant Acquisition Adjustment    | \$         | -      |
| 407 Amortization Expense                                    | \$         | -      |
| 408 Taxes Other Than Income Taxes (total)                   | \$         | 392    |
| 409 Income Taxes  | \$         | -      |
| 410.1 Provision for Deferred Income Taxes - debit           | \$         | -      |
| 411.1 Provision for Deferred Income Taxes - credit          | \$<br>\$   | -      |
| 412 Investment Tax Credit                                   | \$         | -      |
| 413 Income From Utility Plant Leased to Others              | \$         |        |
| 419 Interest & Dividend Income                              | \$         | -      |
| 419 Interest & Dividend Income                              | Ş          | -      |
| 427 Interest Expense  | \$         | -      |
| 428-429 Amortization of Premium/Discount on Debt            | \$         | -      |
| 414 Gains/Losses From Utility Property Disposition (net)    | \$         | -      |
| 433-434 Extraordinary Income/deductions (net)               | \$         | -      |
| NET UTILITY OPERATING INCOME                                | \$         | 3,909  |
| 421 Nonutility Income                                       | \$         | _      |
| 415 Revenue From Merchandising, Jobbing, & Contracts        | \$         | -      |
|   | <b>. .</b> |        |
| 426 Nonutility Expense                                      | \$         | -      |
| 408.2 Nonutility Taxes Other Than Income Tax                | \$         | -      |
| 409.2 Nonutility Income Taxes                               | \$         | -      |
| 410.2 Nonutility Deferred Income Taxes                      | \$         | -      |
| 411.2 Nonutility Provision for Deferred Income Taxes Credit | \$         | -      |
| 416 Cost & Expense of Merchandising, Jobbing, Contracts     | \$         | -      |
|   |            |        |

Net Income

\$

3,909

#### **Balance Sheet**

Pelican Bay Heights Water System, LLC 101 Utility Plant in Service (excluding CIAC) 108-110 Accumulated Depreciation & Amortization

\$ 1,110 Subtotal \$ 6,813 102-104 Other Utility Plant -Ś 105 Commission Approved Construction Work in Progress (CWIP) \$ -114 Commission Approved Utility Plant Acquisition Adjustments \$ -115 Accumulated Amortization of Commission Approved Acquisition Adjustments \$ -190 Accumulated Deferred Income Taxes (asset) \$ -\$ Subtotal -Net Utility Plant \$ 6,813 6,905 131 Cash \$ 132 Special Deposits \$ -141-142 Accounts Receivable \$ 620 143 Accumulated Provision for Uncollectible Accounts \$ -144 Notes Receivable \$ -\$ 145-146 Accounts & Notes Receivable from Associated Companies -\$ 151 Materials & Supplies Inventory -133-135 & 162-174 Miscellaneous Current & Accrued Assets & Prepayments \$ -Net Current & Accrued Assets \$ 7,525 181-186 Deferred Debits \$ -

Total Assets \$ 14,338

| 252 Advances for Construction        |                             | \$ | - |
|--------------------------------------|-----------------------------|----|---|
| 271 CIAC                             |                             | \$ | - |
| 272 Accumulated Amortization of CIAC |                             | \$ | - |
| Net CIAC &                           | & Advances for Construction | \$ | - |
|                                      |                             |    |   |
| 121 Noputility Property              |                             | ¢  |   |

| 121 Nonutility Property                                  |                               | \$<br>- |
|--|-------------------------------|---------|
| 122 Accumulated Depreciation & Amortization (Nonutility) |                               | \$<br>- |
| 123-127 Miscellaneous Nonutility Investments             |                               | \$<br>- |
|  | Nonutility Plant & Investment | \$<br>- |

| 221-224 Long-Term Debt                                |             | \$<br>51,318 |
|---|-------------|--------------|
| 231 Accounts Payable                                  |             | \$<br>144    |
| 232 Notes Payable                                     |             | \$<br>-      |
| 233 Accounts Payable to Affiliated Companies          |             | \$<br>-      |
| 234 Notes Payable to Affiliated companies             |             | \$<br>-      |
| 235 Customer Deposits                                 |             | \$<br>-      |
| 236 Accrued Taxes                                     |             | \$<br>-      |
| 237 Accrued Interest                                  |             | \$<br>-      |
| 238-241 Miscellaneous Current and Accrued Liabilities |             | \$<br>-      |
|   | Liabilities | \$<br>51,462 |

| 251 Premium on Unamortized Debt | \$<br>- |
|---------------------------------|---------|
| 253 Other Deferred Credit       | \$<br>- |
| 261-265 Reserves                | \$<br>- |

\$ -Other \$ -

7,923

\$

281 Accumulated Deferred Income Taxes-Accelerated Amortization

282 Accumulated Deferred Income Taxes-Liberalized Depreciation

2 Accumulated Deferred Income Taxes Other

| \$<br>-              |   |
|----------------------|---|
| \$<br>-              |   |
| \$<br>-              |   |
| \$<br>-              |   |
| \$<br>51,462         |   |
| \$<br>\$<br>\$<br>\$ | \$ -<br>\$ -<br>\$ -<br>\$ -<br>\$ -<br>\$ 51,462 |

| 283 Accumulated Delerred Income Taxes-Other |  |
|---|--|
|---|--|

| 201 Common Stock Issued                                       |              | \$<br>-     |
|---|--------------|-------------|
| 204 Preferred Stock Issued                                    |              | \$<br>-     |
| 207 Premium on Capital Stock                                  |              | \$<br>-     |
| 211 Other Paid in Capital                                     |              | \$<br>-     |
| 212 Discount on Capital Stock                                 |              | \$<br>-     |
| 213 Capital Stock Expense                                     |              | \$<br>-     |
| 214 Appropriated Retained Earnings                            |              | \$<br>-     |
| 215 Unappropriated Retained Earnings                          |              | \$<br>3,909 |
| 216 Reacquired Capital Stock                                  |              | \$<br>-     |
| 218 Proprietary Capital (Proprietorships & Partnerships Only) |              | \$<br>-     |
|   | Total Equity | \$<br>3,909 |

| Total Liabilities and Equity | \$ | 55,371 |
|------------------------------|----|--------|
|------------------------------|----|--------|

| Operating Revenues                     |                            |        |
|--|----------------------------|--------|
| Flat Rate                              | \$                         | -      |
| Metered - Residential                  | \$                         | 17,800 |
| Metered - Commercial                   | \$                         | -      |
| Irrigation (including golf courses)    | \$                         | -      |
| Fire Protection                        | \$                         | -      |
| Other Sales of Water                   | \$                         | -      |
| Other Operating Revenue                | \$<br>\$<br>\$<br>\$<br>\$ | -      |
| Total Operating Revenues               | \$                         | 17,800 |
| Operating Expenses                     |                            |        |
| Purchased Water                        | \$                         | 4,333  |
| Purchased Power                        |                            | 870    |
| Water Treatment                        | \$                         | 1,785  |
| Supplies and Expenses                  | \$                         | 2,112  |
| Repairs of Plant                       | \$<br>\$<br>\$<br>\$<br>\$ | 19     |
| Administrative & General               | \$                         | 3,270  |
| Total Operating Expenses               | \$                         | 12,389 |
| Other Revenue Deductions               |                            |        |
| Depreciation & Amortization            | \$                         | 1,110  |
| Operating Income Taxes                 | \$                         | -      |
| Other Operating Taxes                  | \$                         | 392    |
| Uncollectible Revenue/Bad Debt Expense | \$<br>\$<br>\$<br>\$       | -      |
| Total Revenue Deductions               |                            | 1,502  |
| Total Expenses and Deductions          | \$                         | 13,891 |
| Other Income                           | \$                         | -      |
| Interest on Long-Term Debt             |                            |        |
| Other Interest Charges                 | \$                         | -      |
| Other Income Deductions                | \$<br>                     | -      |
| Net Operating Income (or Loss)         | \$                         | 3,909  |

| Assets & Other Debits                     |                      |        |
|---|----------------------|--------|
| Utility Plant                             | \$                   | 7,923  |
| Less: Depreciation & Amortization Reserve | \$                   | 1,110  |
| Other Property & Investments              |                      | 6,905  |
| Materials and Supplies                    | \$                   | -      |
| Other Current & Accrued Assets            | \$                   | 620    |
| Deferred Debits                           | \$<br>\$<br>\$<br>\$ | -      |
| Total Assets & Other Debits               | \$                   | 14,338 |
| Liabilities & Other Credits               |                      |        |
| Capital/Common Stock                      | \$                   | -      |
| Retained Earnings                         | \$                   | 3,909  |
| Long-Term Debt                            | \$                   | 51,318 |
| Customer Deposits                         | \$                   | -      |
| Other Current & Accrued Liabilities       | \$                   | 144    |
| Advances for Construction                 | \$                   | -      |
| Other Deferred Credits                    | \$                   | -      |
| Contributions in Aid of Construction      | \$                   | -      |
| Accumulated Deferred Income Taxes         | \$<br>\$<br>\$       | -      |
| Total Liabilities & Other Credits         | \$                   | 55,371 |
| Average Number of Customers               |                      |        |
| Flat Rate                                 |                      | -      |
| Metered - Residential                     |                      | 22     |
| Metered - Commercial                      |                      | -      |
| Irrigation (including golf courses)       |                      | -      |
| Fire Protection                           |                      | -      |
| Other                                     |                      | -      |
| Total Customers                           |                      | 22     |